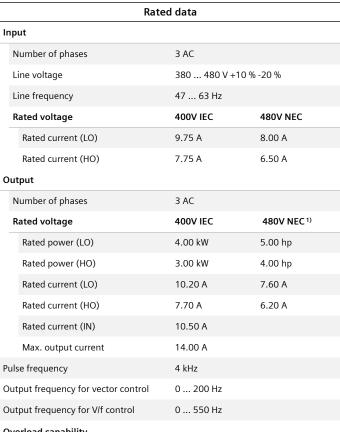


Data sheet for SINAMICS G120X

6SL3220-2YE20-0AB0 Article No.:

Client order no. : Order no.: Offer no. : Remarks :



Overload capability

Low Overload (LO)

110% base load current IL for 60 s in a 300 s cycle time

High Overload (HO)

150% x base load current IH for 60 s within a 600 s cycle time

0.70 0.85
0.96
0.97
63 dB
0.142 kW
RFI suppression filter for Category C2
Category C2
without SIRIUS device (e.g. via S7- 1500F)

Communication

USS, Modbus RTU, BACnet MS/TP Communication



Item no.: Consignment no. : Project :

Inputs / outputs				
Standard digital inputs				
Number	6			
Switching level: $0 \rightarrow 1$	11 V			
Switching level: $1 \rightarrow 0$	5 V			
Max. inrush current	15 mA			
Fail-safe digital inputs				
Number	1			
Digital outputs				
Number as relay changeover contact	2			
Output (resistive load)	DC 30 V, 5.0 A			
Number as transistor	0			
Analog / digital inputs				
Number	2 (Differential input)			
Resolution	10 bit			
Switching threshold as digital input				
0 → 1	4 V			
1 → 0	1.6 V			
Analog outputs				
Number	1 (Non-isolated output)			

PTC/ KTY interface

1 motor temperature sensor input, sensors that can be connected PTC, KTY and Thermo-Click, accuracy ±5 °C

Closed-loop control techniques		
V/f linear / square-law / parameterizable	Yes	
V/f with flux current control (FCC)	Yes	
V/f ECO linear / square-law	Yes	
Sensorless vector control	Yes	
Vector control, with sensor	No	
Encoderless torque control	No	
Torque control, with encoder	No	

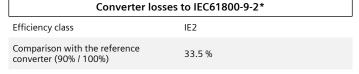


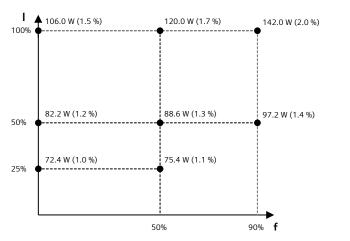
Data sheet for SINAMICS G120X

Article No.: 6SL3220-2YE20-0AB0

Ambient conditions				
Standard board coating type	Class 3C2, according to IEC 60721-3-3: 2002			
Cooling	Air cooling using an integrated fan			
Cooling air requirement	0.005 m³/s (0.177 ft³/s)			
Installation altitude	1,000 m (3,280.84 ft)			
Ambient temperature				
Operation	-20 45 °C (-4 113 °F)			
Transport	-40 70 °C (-40 158 °F)			
Storage	-25 55 °C (-13 131 °F)			
Relative humidity				
Max. operation	95 % At 40 °C (104 °F), condensation and icing not permissible			
Connections				
Signal cable				
Conductor cross-section	0.15 1.50 mm ² (AWG 24 AWG 16)			
Line side				
Version	screw-type terminal			
Conductor cross-section	1.50 6.00 mm ² (AWG 16 AWG 10)			
Motor end				
Version	Screw-type terminals			
Conductor cross-section	1.50 6.00 mm²			
Conductor cross-section	(AWG 16 AWG 10)			
DC link (for braking resistor)	(AWG 16 AWG 10)			
	(AWG 16 AWG 10) On housing with M4 screw			
DC link (for braking resistor)				
DC link (for braking resistor) PE connection				

Mechanical data				
Degree of protection		IP20 / UL open type		
Frame size		FSB		
Net weight		6.16 kg (13.58 lb)		
Dimensions				
	Width	100 mm (3.94 in)		
	Height	275 mm (10.83 in)		
	Depth	218 mm (8.58 in)		
Standards				
Compliance with standards		UL, cUL, CE, C-Tick (RCM), EAC, KCC, SEMI F47, REACH		
CE marking		EMC Directive 2004/108/EC, Low- Voltage Directive 2006/95/EC		





The percentage values show the losses in relation to the rated apparent power of the converter.

The diagram shows the losses for the points (as per standard IEC61800-9-2) of the relative torque generating current (I) over the relative motor stator frequency (f). The values are valid for the basic version of the converter without options/components.

*converted values

 $^{^{1)}}$ The output current and HP ratings are valid for the voltage range 440V-480V

³⁾Typical value. More information can be found in the element group "Converter losses to IEC 61800-9-2" in this datasheet.



Data sheet for SINAMICS G120X

Article No.: 6SL3220-2YE20-0AB0

	Operator pane	el: Basic Operator Panel (BOP-2)
	Screen	
Display design	LCD, monochrome	Ambient temperature
	Mechanical data	Operation
Degree of protection	IP55 / UL type 12	Storage
Net weight	0.140 kg (0.31 lb)	Transport Relative humidity at 25
Dimensions		Max. operation
Width	70.00 mm (2.76 in)	wax. operation
Height	106.85 mm (4.21 in)	
Depth	19.60 mm (0.77 in)	Certificate of suitability

Ambient conditions			
Ambient temperature			
Operation	0 50 °C (32 122 °F)		
Storage	-40 70 °C (-40 158 °F)		
Transport	-40 70 °C (-40 158 °F)		
Relative humidity at 25°C during			
Max. operation	95 %		
Approvals			
Certificate of suitability CE, cULus, EAC, KCC, RCM			