

Surface Mount Uni/Bi-Directional TVS Diodes

Description

The SMCJ series is designed specifically to protect sensitive electronic equipment from voltage transients induced by lightning and other transient voltage events.

Features

- For surface mounted applications
- Low profile package
- 1500W Peak pulse power capability at 10/1000µs waveform
- Excellent clamping capability
- Typical IR less than 1uA above 10V
- Fast response time: typically less than 1.0ps from 0 Volts to

VBR min

High temperature soldering: 260 ℃/10s

Mechanical Data

- Case:SMC(DO-214AB)package
- Case material: "green" molding compound
- UL flammability classification rating 94V-0
- Polarity: by cathode band denotes uni-directional device, none cathode band denotes bi-directional device
- Weight: 0.28grams

Note: Products with logo or have made by HY Electronic (Cayman) Limited

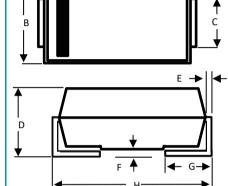
Applications

TVS devices are ideal for the protection of I/O Interfaces,Vcc bus and other vulnerable circuits used in telecom, computer, industrial and consumer electronic applications.

Peak Pulse Power - 1500 W Reverse Stand Off Voltage - 5 to 440 V

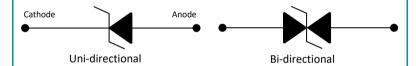
Package Outline Dimensions





SMC Package						
Dim	Min	Max				
Α	6.60	7.11				
В	5.59	6.20				
С	2.75	3.20				
D	2.06	2.62				
Е	0.15	0.31				
F	0.203					
G	0.76	1.52				
Н	7.71	8.13				
All Dimensions in mm						

Device Schematic



Ordering Information

Package :SMC(DO-214AB)

• Reel Size :13 (inches)

Quantity Per Reel :3Kpcs

Quantity Per Box :6Kpcs

• Quantity Per Carton :48Kpcs

Maximum Ratings (@TA = +25°C, unless otherwise specified.)

Absolute Ratings

Parameter	Symbol	Value	Unit
Peak Pulse Power Dissipation at TA=25°C by 10/1000us Waveform (Note 1)	Рр	1500	W
Power Dissipation on Infinite Heat Sink at TL=50°C	P _{M(AV)}	6.5	W
Peak Forward Surge Current, 8.3ms Single Half Sine Wave (Note 2)	Ігѕм	200	Α
Maximum Instantaneous Forward Voltage at 30A (Note 2)	VF	5	V
Operating Temperature Range	Τj	-55 to +150	° C
Storage Temperature Range	Тѕтс	-55 to +150	° C

Note:

- 1. Non-repetitive current pulse, per Fig.4 and derated above Tj(initial) =25°C per Fig.1
- 2. For unidirectional units only



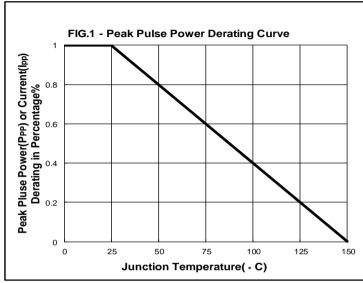
Electrical Characteristics (@TA = 25°C, unless otherwise specified.)

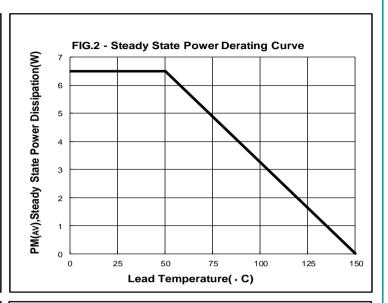
Part Number		Marking Code		Reverse Working Voltage VRWM(V)	Reverse Breakdown Voltage V _B (V)			Reverse Leakage (Max)	Reverse Clamping Voltage (Max)	Peak Pulse Current (Max)
Uni.	Bi.	Uni.	Bi.	1	Min.	Max.	@Ιτ(mA)	@Vr	Vc(V) @IPP	
SMCJ5.0A	SMCJ5.0CA	SMCJ5.0A	SMCJ5.0CA	5.0	6.40	7.00	10	800	9.2	163.0
SMCJ6.0A	SMCJ6.0CA	SMCJ6.0A	SMCJ6.0CA	6.0	6.67	7.37	10	800	10.3	145.7
SMCJ6.5A	SMCJ6.5CA	SMCJ6.5A	SMCJ6.5CA	6.5	7.22	7.98	10	500	11.2	134.0
SMCJ7.0A	SMCJ7.0CA	SMCJ7.0A	SMCJ7.0CA	7.0	7.78	8.60	10	200	12.0	125.0
SMCJ7.5A	SMCJ7.5CA	SMCJ7.5A	SMCJ7.5CA	7.5	8.33	9.21	1	100	12.9	116.3
SMCJ8.0A	SMCJ8.0CA	SMCJ8.0A	SMCJ8.0CA	8.0	8.89	9.83	1	50	13.6	110.3
SMCJ8.5A	SMCJ8.5CA	SMCJ8.5A	SMCJ8.5CA	8.5	9.44	10.40	1	20	14.4	104.2
SMCJ9.0A	SMCJ9.0CA	SMCJ9.0A	SMCJ9.0CA	9.0	10.0	11.1	1	5	15.4	97.4
SMCJ10A	SMCJ10CA	SMCJ10A	SMCJ10CA	10	11.1	12.3	1	1	17.0	88.3
SMCJ11A	SMCJ11CA	SMCJ11A	SMCJ11CA	11	12.2	13.5	1	1	18.2	82.5
SMCJ12A	SMCJ12CA	SMCJ12A	SMCJ12CA	12	13.3	14.7	1	1	19.9	75.4
SMCJ13A	SMCJ13CA	SMCJ13A	SMCJ13CA	13	14.4	15.9	1	1	21.5	69.8
SMCJ14A	SMCJ14CA	SMCJ14A	SMCJ14CA	14	15.6	17.2	1	1	23.2	64.7
SMCJ15A	SMCJ15CA	SMCJ15A	SMCJ15CA	15	16.7	18.5	1	1	24.4	61.5
SMCJ16A	SMCJ16CA	SMCJ16A	SMCJ16CA	16	17.8	19.7	1	1	26.0	57.7
SMCJ17A	SMCJ17CA	SMCJ17A	SMCJ17CA	17	18.9	20.9	1	1	27.6	54.4
SMCJ18A	SMCJ18CA	SMCJ18A	SMCJ18CA	18	20.0	22.1	1	1	29.2	51.4
SMCJ20A	SMCJ20CA	SMCJ20A	SMCJ20CA	20	22.2	24.5	1	1	32.4	46.3
SMCJ22A	SMCJ22CA	SMCJ22A	SMCJ22CA	22	24.4	26.9	1	1	35.5	42.3
SMCJ24A	SMCJ24CA	SMCJ24A	SMCJ24CA	24	26.7	29.5	1	1	38.9	38.6
SMCJ26A	SMCJ26CA	SMCJ26A	SMCJ26CA	26	28.9	31.9	1	1	42.1	35.7
SMCJ28A	SMCJ28CA	SMCJ28A	SMCJ28CA	28	31.1	34.4	1	1	45.4	33.1
SMCJ30A	SMCJ30CA	SMCJ30A	SMCJ30CA	30	33.3	36.8	1	1	48.4	31.0
SMCJ33A	SMCJ33CA	SMCJ33A	SMCJ33CA	33	36.7	40.6	1	1	53.3	28.2
SMCJ36A	SMCJ36CA	SMCJ36A	SMCJ36CA	36	40.0	44.2	1	1	58.1	25.9
SMCJ40A	SMCJ40CA	SMCJ40A	SMCJ40CA	40	44.4	49.1	1	1	64.5	23.3
SMCJ43A	SMCJ43CA	SMCJ43A	SMCJ43CA	43	47.8	52.8	1	1	69.4	21.7
SMCJ45A	SMCJ45CA	SMCJ45A	SMCJ45CA	45 48	50.0	55.3 58.9	1	1	72.7 77.4	20.6 19.4
SMCJ48A SMCJ51A	SMCJ48CA	SMCJ48A SMCJ51A	SMCJ48CA	51	53.3	62.7	1	1	82.4	19.4
	SMCJ51CA		SMCJ51CA SMCJ54CA		56.7			1	82.4	
SMCJ54A	SMCJ54CA	SMCJ54A		54	60.0	66.3	1	1		17.3
SMCJ58A SMCJ60A	SMCJ58CA	SMCJ58A SMCJ60A	SMCJ58CA	58	64.4 66.7	71.2 73.7	1	1	93.6	16.1
SMCJ64A	SMCJ60CA SMCJ64CA	SMCJ64A	SMCJ60CA SMCJ64CA	60 64	71.1	78.6	1	1	96.8 103	15.5 14.6
SMCJ70A	SMCJ70CA	SMCJ70A	SMCJ70CA	70	77.8	86.0	1	1	113	13.3
SMCJ75A	SMCJ75CA	SMCJ75A	SMCJ75CA	75	83.3	92.1	1	1	121	12.4
SMCJ78A	SMCJ78CA	SMCJ78A	SMCJ78CA	78	86.7	95.8	1	1	126	11.9
SMCJ85A	SMCJ85CA	SMCJ85A	SMCJ85CA	85	94.4	104.0	1	1	137	11.0
SMCJ90A	SMCJ90CA	SMCJ90A	SMCJ90CA	90	100	111	1	1	146	10.3
SMCJ100A	SMCJ100CA	SMCJ100A	SMCJ100CA	100	111	123	1	1	162	9.3
SMCJ110A	SMCJ110CA	SMCJ100A	SMCJ100CA	110	122	135	1	1	177	8.5
SMCJ120A	SMCJ110CA	SMCJ120A	SMCJ120CA	120	133	147	1	1	193	7.8
SMCJ130A	SMCJ120CA SMCJ130CA	SMCJ130A	SMCJ130CA	130	144	159	1	1	209	7.2
SMCJ150A	SMCJ150CA	SMCJ150A	SMCJ150CA	150	167	185	1	1	243	6.2
SMCJ160A	SMCJ160CA	SMCJ160A	SMCJ160CA	160	178	197	1	1	259	5.8
SMCJ170A	SMCJ170CA	SMCJ170A	SMCJ170CA	170	189	209	1	1	275	5.5
SMCJ180A	SMCJ180CA	SMCJ180A	SMCJ180CA	180	201	222	1	1	292	5.1
SMCJ190A	SMCJ190CA	SMCJ190A	SMCJ190CA	190	211	233	1	1	308	4.8
SMCJ200A	SMCJ200CA	SMCJ200A	SMCJ200CA	200	224	247	1	1	324	4.6
SMCJ210A	SMCJ210CA	SMCJ210A	SMCJ210CA	210	237	263	1	1	340	4.4
SMCJ220A	SMCJ220CA	SMCJ220A	SMCJ220CA	220	246	272	1	1	356	4.2
SMCJ250A	SMCJ250CA	SMCJ250A	SMCJ250CA	250	279	309	1	1	405	3.7
SMCJ300A	SMCJ300CA	SMCJ300A	SMCJ300CA	300	335	371	1	1	486	3.1
SMCJ350A	SMCJ350CA	SMCJ350A	SMCJ350CA	350	391	432	1	1	567	2.6
SMCJ400A	SMCJ400CA	SMCJ400A	SMCJ400CA	400	447	494	1	1	648	2.3
SMCJ440A	SMCJ440CA	SMCJ440A	SMCJ440CA	440	492	543	1	1	713	2.1

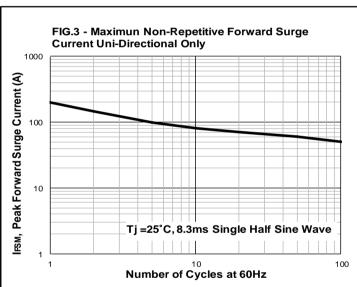
Note:

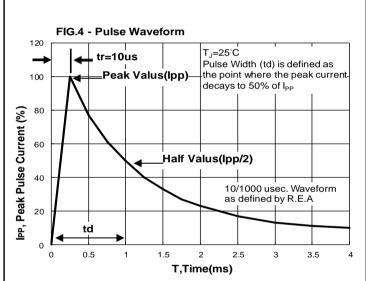
- 1. Suffix "A" denotes 5% tolerance device.
- 2. Add suffix "CA" after part number to specify bi-directional devices.
- 3. The IR limit is double for bi-directional devices.

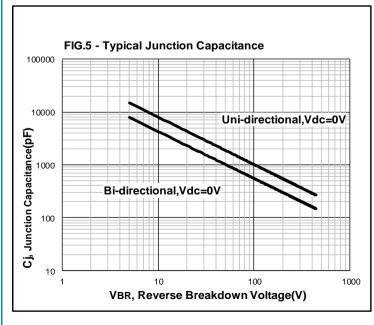
Rating and Characteristic Curves

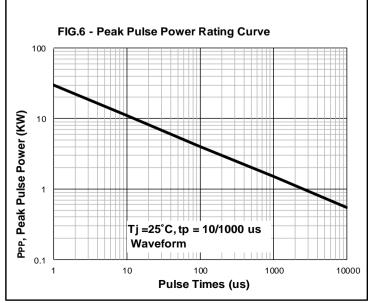














Legal Disclaimer Notice

Disclaimer

All specifications and data are subject to be changed without notice to improve reliability function or design or other reasons.

HY makes no warranty, representation or guarantee regarding the suitability of the products for any particular purpose or the cotinuing production of any product. To the maximum extent permitted by applicable law, HY disclaims (i) any and all liability arising out of the application or use of any product, (ii) any and all liability, including without limitation special, consequential or incidental damages, and (iii) any and all implied warranties, including warranties of fitness for particular purpose, non-infringement and merchantability.

Statements regarding the suitability of products for certain types of applications are based on HY's knowledge of typical requirements that are often placed on HY products in generic applications. Such statements are not binding statements about the suitability of products for a particular application. It is the customer's responsibility to validate that a particular product with the properties described in the product specification is suitable for use in a particular application. Parameters provided in datasheets and specifications may vary in different applications and performance may vary over time. All operating parameters, including typical parameters, must be validated for each customer application by the customer's technical experts. Product specifications do not expand or otherwise modify HY's terms and conditions of purchase, including but not limited to the warranty expressed therein.

Except as expressly indicated in writing, HY products are not designed for use in medical, life-saving, or life-sustaining applications or for any other applications in which the failure of the HY product could result in personal injury or death. Customers using or selling HY products not expressly indicated for use in such applications do so at their own risk. Please contact authorized HY personnel to obtain written terms and conditions regarding products designed for such applications.

No license, express or implied, by estoppel or otherwise, to any intellectual property rights is granted by this document or by any conduct of HY. Product names and markings noted herein may be trademarks of their respective owners.