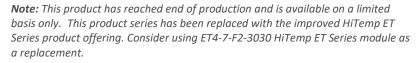


ThermaTEC™ Series HT4-7-F2-3030

Thermoelectric Modules

Smart Technology. Delivered.™





The ThermaTEC™ Series of thermoelectric modules (TEMs) are designed to operate under cycling conditions or high temperature applications. This product line is available in multiple configurations and is ideal for applications that require both heating and cooling mode (reverse polarity) or power generation. Assembled with proprietary solder construction, Bismuth Telluride semiconductor material and thermally conductive Aluminum Oxide ceramics, the ThermaTEC Series is designed for higher current and larger heat-pumping applications.

Americas: +1.919.597.7300 Europe: +46.31.420530 Asia: +86.755.2714.1166 ets.sales@lairdtech.com

www.lairdtech.com

FEATURES

- Thermal cycling durability
- Power cycling reliability
- Precise temperature control
- Strong lead attachment
- RoHS compliant
- Continuous operation at high temperatures

APPLICATIONS

- Analytical instrumentation
- PCR cyclers
- Thermal test sockets
- Electronic enclosure cooling
- Chillers (liquid cooling)
- Power generation

PERFORMANCE SPECIFICATIONS						
Hot Side Temperature (°C)	25°C	50°C				
Qmax (Watts)	18.4	20.2				
Delta Tmax (°C)	64	75				
Imax (Amps)	3.8	3.8				
Vmax (Volts)	8.1	9.2				
Module Resistance (Ohms)	1.95	2.20				

SUFFIX	THICKNESS	FLATNESS &	HOT	COLD	LEAD
	(PRIOR TO TINNING)	PARALLELISM	FACE	FACE	LENGTH
11	0.161"± 0.005"	0.002" / 0.0035"	Lapped	Lapped	6.0"
TA	0.161"± 0.001"	0.001" / 0.001"	Lapped	Lapped	6.0"
TB	0.161"± 0.0005"	0.0005" / 0.0005"	Lapped	Lapped	6.0"

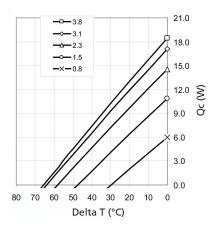
SEALING OPTION

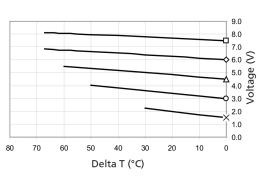
SUFFIX	SEALANT	COLOR	TEMP RANGE	DESCRIPTION
R	RTV	White	-60 to 204°C	Non-corrosive, silicone adhesive sealant
Е	Ероху	Black	-55 to 150°C	Low density syntactic foam epoxy encapsulant

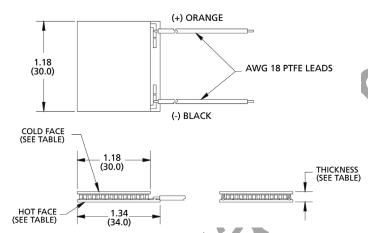


Performance Curves at Th = 25°C

THERMO ELECTRIC







Ceramic Material: Alumina (Al₂O₃) Solder Construction: 271°C, Proprietar

OPERATING TIPS

• Max operating temperature: 175°C

• Do not exceed Imax or Vmax when operating module

• Reference assembly guidelines for recommended installation

LAIRD-ETS-HT4-7-F2-3030-DATA-SHEET-101016

Any information furnished by Laird Technologies, Inc. and its agents is believed to be accurate and reliable. All specifications are subject to change without notice. Responsibility for the use and application of Laird Technologies materials rests with the end user. Laird Technologies makes no warranties as to the fitness, merchantability, suitability or non- infringement of any Laird Technologies materials or products for any specific or general uses. Laird Technologies shall not be liable for incidental or consequential damages of any kind. All Laird Technologies products are sold pursuant to the Laird Technologies' Terms and Conditions of sale in effect from time to time, a copy of which will be furnished upon request. © Copyright 2016 Laird Technologies, Inc. All Rights Reserved. Laird, Laird Technologies, the Laird Technologies Logo, and other marks are trademarks or registered trademarks of Laird Technologies, Inc. or an affiliate company thereof. Other product or service names may be the property of third parties. Nothing herein provides a license under any Laird Technologies or any third party intellectual property rights