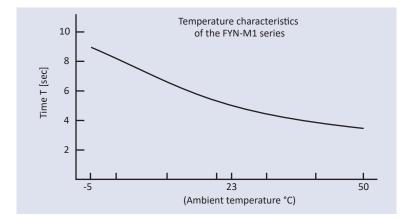
Bansbach easylift

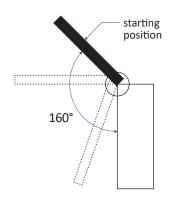
		SPECIFICATIONS						
		Model		Max Torque		Reverse Torque	Damping Direction	Max Angle
		FYN-M1-R352		0.35Nm (3.5kgfcm)	0.2Nm or lower (2kgfcm or lower)		Clockwise	180°
Max Cycle Rate	Operating Temperature	Weight		Body and Cap Material		Rotating Shaft Material	Oil Type	Cap Color
6 cycle/min	-5 ~ 50°C	17±2g	ter	Polybutylene erephthalate (PBT)		Zinc die-cast (ZDC)	Silicone Oil	Black

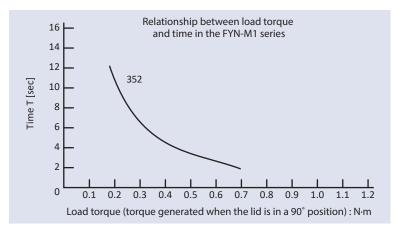
DAMPING CHARACTERISTICS



The time it takes for a lid with a damper to close varies according to the ambient temperature. As the temperature increases, it takes less time, and as the temperature decreases, it will take longer for the lid to close. This is because the viscosity of the oil inside the damper changes according to the temperature. When the temperature returns to normal, the required time will return to normal as well. The temperature characteristics are shown in the graph to the left.

■ To the right is a graph showing the relationship between the load torque and the time when a lid is closed from a 160° angle, as shown in the diagram.

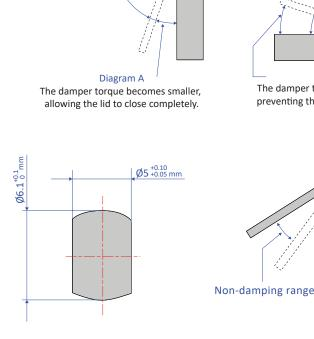




HOW TO USE THE DAMPER

■ The FYN-M1 Series is designed to generate a large torque up to 90° in a closing lid, as shown in Diagram A, and the lid is able to close completely. However, when the lid is closed from a vertical position, as shown in Diagram B, the lid cannot be slowed down, as the torque becomes small just before the lid is completely closed.

When connecting the rotating shaft to other parts, please ensure a tight fit between them. Without a tight fit, the lid will not slow down properly when closing. Recommended dimensions for a rotating shaft opening are shown to the right.



90

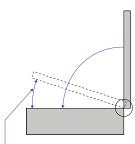
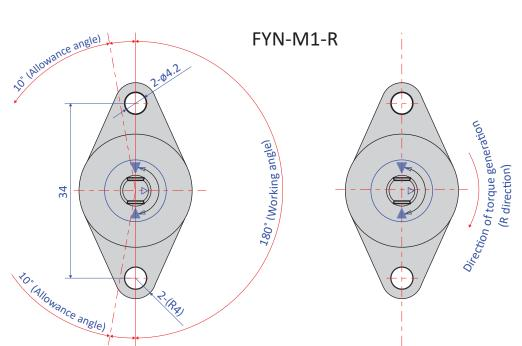


 Diagram B
The damper torque becomes smaller, preventing the lid from slowing down.



The standard for a damper's working angle is 180° with respect to the main body's attachment flange. Rotating the damper beyond this angle will cause damage to the damper. Please make sure that an external stopper is in place.

The direction in which torque is generated varies according to the model. Please select the appropriate model for your purpose.