



20 dB WR-90 Waveguide Crossguide Coupler with CPR-90G Flange and SMA Female Coupled Port from 8.2 GHz to 12.4 GHz in Bronze

The FMWCT1072 is a 20 dB WR-90 four port crossguide coupler with one coupled port terminated (making it a three port coupler) and a coax adapter on the opposite coupled port. This coupler can be mounted directly into the waveguide signal path, connected via coax to allow signal sampling /monitoring. The coupler has a typical VSWR of 1.05:1 and are made of bronze with brass CPR-90 Gflanges. The FMWCT1072 is part of a family of cross guide couplers offered by Fairview with coupling values ranging from 20 to 50 dB. There is also a full family of top wall (broad wall) couplers. For the three port version of this coupler (terminated but no coax adapter) please see the FMWCT1024. For the four port version of this coupler (no termination, no coax adapter) please see the FMWCP1059.

Electrical Specifications

Description	Min	Тур	Max	Units	
Frequency Range	8.2		12.4	GHz	
Impedance		50		Ohms	
Coupler					
Nominal Coupling Lev	el	20		dB	
Directivity		25		dB	
Insertion Loss		0.1		dB	
Main Line VSWR		1.05:1			
Termination					
Input Power (CW)			4	Watts	

Waveguide to Coax Adapters

VSWR	1.:	25:1
VOVIX	1	2 J. I

Mechanical Specifications

Interface

Waveguide Size WR-90
Flange Type CPR-90G
Flange Material and Plating Brass
RF Connector Type SMA Female

Coupler Body Material and Plating Bronze
Termination Body Material and Plating Bronze

Environmental Specifications

Compliance Certifications (see product page for current document)

Plotted and Other Data

Notes:



Features:

- Three Port
- Crossguide Waveguide Coupler
- Terminated
- 20 dB Nominal Coupling Level
- SMA Female Coax Adapter
- 8.2 GHz to 12.4 GHz Frequency Range
- Waveguide Body made of Bronze with Brass Flanges
- Low VSWR

Applications:

- Test Benches
- Radar
- Satellite
- Microwave Radio
- Attenuation Measurements
- Power Measurements
- Source Leveling

Fairview Microwave 1130 Junction Dr. #100 Allen, TX 75013

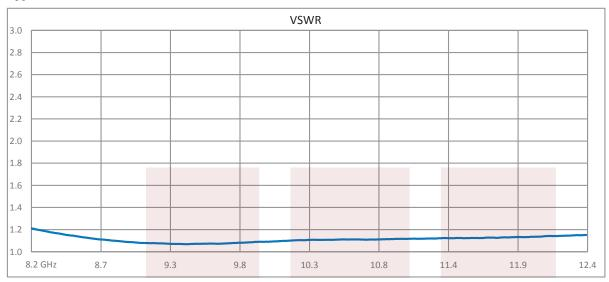
Tel: 1-800-715-4396 / (972) 649-6678

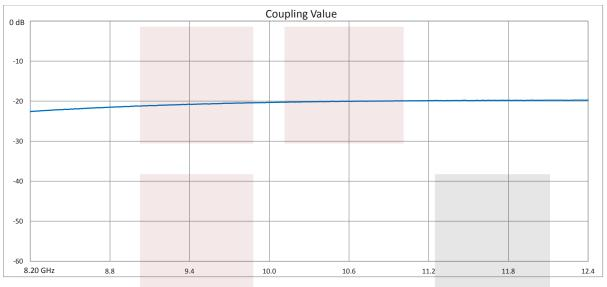
Fax: (972) 649-6689 www.fairviewmicrowave.com sales@fairviewmicrowave.com



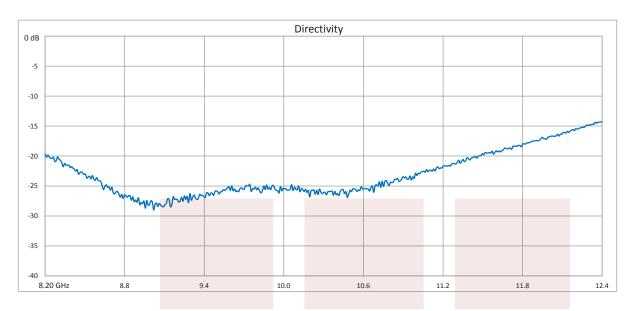


Typical Performance Data









20 dB WR-90 Waveguide Crossguide Coupler with CPR-90G Flange and SMA Female Coupled Port from 8.2 GHz to 12.4 GHz in Bronze from Fairview Microwave is in-stock and available to ship same-day. All of our RF/microwave products are available off-the-shelf from our ISO 9001:2008 certified facilities in Allen, Texas. Fairview Microwave is RF on-demand.

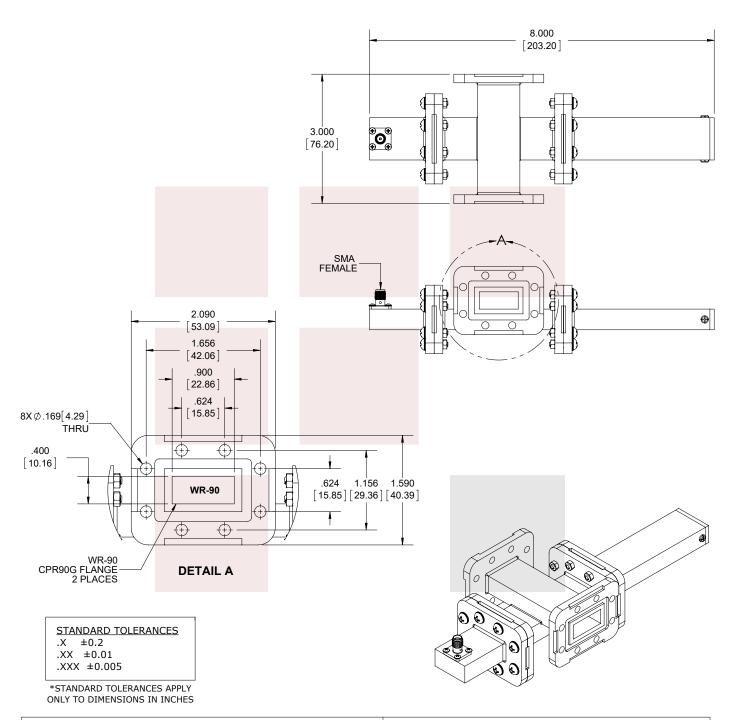
For additional information on this product, please click the following link: 20 dB WR-90 Waveguide Crossguide Coupler with CPR-90G Flange and SMA Female Coupled Port from 8.2 GHz to 12.4 GHz in Bronze FMWCT1072

URL: https://www.fairviewmicrowave.com/20db-wr90-waveguide-crossguide-coupler-cpr-90g-sma-12.4ghz-fmwct1072-p. aspx

The information contained in this document is accurate to the best of our knowledge and representative of the part described herein. It may be necessary to make modifications to the part and/or the documentation of the part, in order to implement improvements. Fairview Microwave reserves the right to make such changes as required. Unless otherwise stated, all specifications are nominal. Fairview Microwave does not make any representation or warranty regarding the suitability of the part described herein for any particular purpose, and Fairview Microwave does not assume any liability arising out of the use of any part or documentation.







FAIRVIEW MICROWAVE INC. ALLEN, TX 75013 WWW.FAIRVIEWMICROWAVE.COM	NOTES: 1. UNLESS OTHERWISE SPECIFIED ALL DIMENSIONS ARE NOMINAL. 2. ALL SPECIFICATIONS ARE SUBJECT TO CHANGE WITHOUT NOTICE AT ANY TIME. 3. DIMENSIONS ARE IN INCHES [mm].						
20 dB WR-90 Waveguide Crossguide Coupler with CPR-90G Flange and SMA Female Coupled Port from 8.2 GHz to 12.4 GHz in Bronze	FMWCT1072			CAGE CODE 3FKR5			
	CAD FILE 062717	SHEET 1 OF 1	SCAL	E N/A	SIZE A	9999	