Thermal Inlet Duct for the Cisco[^] Catalyst 4900M Switch For Net-Access[™] N-Type Cabinets

FANDUT SPECIFICATION SHEET

Inlet Duct for End of Row (EoR) Switching Applications

Inlet duct: CNLTD21B2

Net-Access™ N-Type Cabinets for Use in Hot Aisle/Cold Aisle Applications

800mm W x 42 RU x N821*^ 1070mm D: 800mm W x 42 RU x 1200mm D: N822*^ 800mm W x 45 RU x 1070mm D: N851*^ 800mm W x 45 RU x N852*^ 1200mm D: 800mm W x 48 RU x N881*^ 1070mm D: 800mm W x 48 RU x N882*^ 1200mm D:

Net-Access™ N-Type Cabinet Accessories

Net-Access N-Type Vertical Blanking Panels with pass-through holes for cabinets 42 RU through 48 RU: NVBP

Net-Access™ N-Type Cabinets for Use with Vertical Exhaust Ducting

800mm x 45 RU x 1200mm 45 RU, front dual hinge door, rear solid split doors, cage nut rails, vertical blanking panels, cable management vertical exhaust duct ready: N8529^Y

45 RU, front dual hinge door, rear solid split doors, (1) side panel, cage nut rails, vertical blanking panels, cable management vertical exhaust duct ready: N8521^Y

45 RU, front dual hinge door, rear solid split doors, 12-24 tapped rails, vertical blanking panels, cable management vertical exhaust duct ready: N8229^N

45 RU, front dual hinge door, rear solid split doors, (1) side panel, 12-24 tapped rails, vertical blanking panels, cable management vertical exhaust duct ready:

N8221^N

Vertical Exhaust Ducting for 800mm W Net-Access™ N-Type Cabinets

 16" up to 26"H:
 C2VED08I1626^1

 26" up to 38"H:
 C2VED08I2638^1

 38" up to 66"H:
 C2VED08I3866^1

Net-Access™ N-Type Cabinets for Use in Cold Aisle Containment Applications

800mm W x 42 RU x 1070mm D: N821*^U 800mm W x 42 RU x 1200mm D: N822*^M 800mm W x 45 RU x 1070mm D: N851*^U 800mm W x 45 RU x

Net-Contain™ Sliding Door Low Profile Cold Aisle Containment System

Integral low profile ceiling structures Net-Access[™] 800mm Cabinets

4' (1200mm) aisle width: C2CAC08F04IR^1 6' (1800mm) aisle width: C2CAC08F06IR^1

End of row dual sliding doors

6" (1800mm) aisle

width:

1200mm D:

C2CACT5F06SD^1

N852*^U

4" (1200mm) aisle

 width:
 C2CACT5F04SD^1

 Wall panel (800mm):
 C2CAC08F08WPA

*Indicates Net-Access™ N-Type Cabinet Standard Side Panel (screw on). Replace * with: 1 = 1 side panel, 2 = 2 side panels, or 9 = no side panels. ^Indicates optional colors.

Replace ^ with: B = Black or W = White

specifications

The thermal inlet duct shall be designed to be compatible with the Cisco^ Catalyst 4900M switch using Computational Fluid Dynamics (CFD) modeling and verified via operational testing. The inlet duct shall consist of one 2 rack units (RU) inlet duct chassis, and a side duct to feed cool air from the cold aisle to the switch's side inlet, and prevent hot exhaust recirculation. The duct system shall allow the equipment rails to be adjusted from 28" – 30" in the server version and 24" – 26" in the switch application. The modular duct shall be capable of being installed in a retro-fit application without disrupting existing in-cabinet equipment and cabling.



technical information

Dimensions: 30.0"L x 19.45"W x 7.0"H (762mm x 495mm x177mm)

key features and benefits

Passive airflow	No additional moving parts or power required for a more reliable, efficient, economical and environmentally friendly system
Certified performance	Designed and validated thermal performance by Panduit
Physical separation between inlet and exhaust airflow	Segregates inlet and exhaust airflow preventing hot air recirculation reducing inlet temperatures
Inlet duct design	Ensures the cabinet is containment ready for vertical exhaust ducting (VED) and Cold Aisle Containment
Maximized space utilization	Allows the switch to be deployed in a 800mm wide Panduit cabinet without sacrificing thermal performance
Energy efficiency	Provides cool air to the switch resulting in lower fan speed reducing fan power consumption and improving reliability
Day one or two installation	Eliminates the requirement to replace or disturb existing cabinets, equipment and infrastructure for lower capital expenditures and minimized risk
Easy access	Allows access to the power supplies and fan modules minimizing network downtime
Integral bonding to cabinet	Cabinets and accessories are single-point bonded, providing a safe and reliable network, while reducing installation costs

applications

Cisco^ Catalyst 4900M provides an ideal solution for space constrained deployments that require high performance wire speed services, high availability, and the modular flexibility of deploying Gigabit Ethernet and 10 Gigabit Ethernet, all in a small 2 RU form factor. Panduit has developed a comprehensive physical infrastructure solution for the Catalyst 4900 switch platform.

By providing a path for cool air to the switch, data center temperature set points can be raised, resulting in higher energy efficiencies and lower operating costs.

^Cisco is a registered trademark of Cisco Technology, Inc.

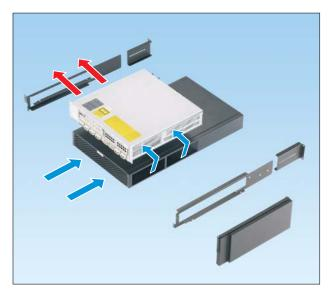


Figure 1. Switch application

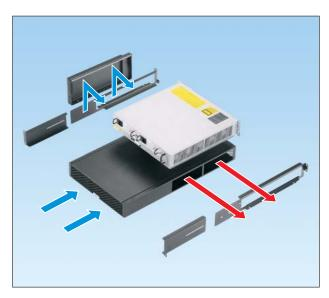
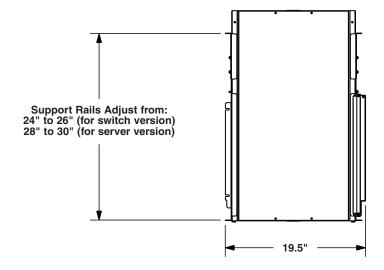
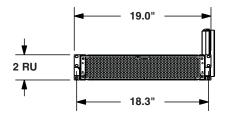



Figure 2. Server application







WORLDWIDE SUBSIDIARIES AND SALES OFFICES

PANDUIT CANADA Markham, Ontario cs-cdn@panduit.com Phone: 800.777.3300 PANDUIT EUROPE LTD. London, UK cs-emea@panduit.com Phone: 44.20.8601.7200 PANDUIT SINGAPORE PTE. LTD. Republic of Singapore cs-ap@panduit.com Phone: 65.6305.7575 PANDUIT JAPAN Tokyo, Japan cs-japan@panduit.com Phone: 81.3.6863.6000 PANDUIT LATIN AMERICA Guadalajara, Mexico cs-la@panduit.com Phone: 52.33.3777.6000 PANDUIT AUSTRALIA PTY. LTD. Victoria, Australia cs-aus@panduit.com Phone: 61.3.9794.9020

For a copy of Panduit product warranties, log on to www.panduit.com/warranty

For more information

Contact Customer Service by email: cs@panduit.com or by phone: 800.777.3300 and reference RKSP103

