

date 04/08/2024

page 1 of 3

MODEL: PJ-009AH | DESCRIPTION: DC POWER JACK

FEATURES

- 2.0 mm center pin
- 5.0 A rating
- vertical orientation
- through hole





SPECIFICATIONS

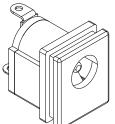
parameter	conditions/description	min	typ	max	units
rated input voltage			24		Vdc
rated input current				5.0	А
contact resistance	between terminal and mating plug between terminal in a closed circuit			50 30	mΩ
insulation resistance	at 500 Vdc	100			МΩ
voltage withstand	for 1 minute			500	Vac
insertion/withdrawal force		0.3		3	kg
operating temperature		-25		85	°C
life		5,000		cycles	
flammability rating	UL94V-D				
RoHS	yes				

SOLDERABILITY

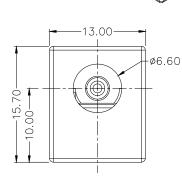
parameter	conditions/description	min	typ	max	units
wave soldering	dipped in solder pot for 5 ±0.5 seconds	255	260	265	°C

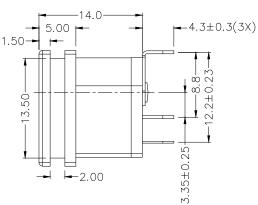
MECHANICAL DRAWING

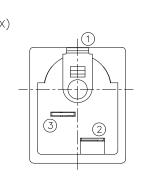
units: mm tolerance: X. ±0.30 mm X.X ±0.25 mm X.XX ±0.20 mm PCB: ±0.05 mm unless otherwise specified

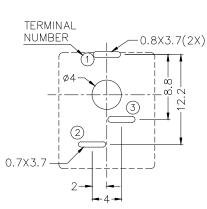


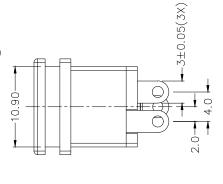
DESCRIPTION	MATERIAL	PLATING/COLOR
center pin	brass	nickel
terminal 1	brass	silver over nickel
terminal 2	copper alloy	silver over nickel
terminal 3	brass	silver over nickel
housing	PBT (UL94V-0)	black



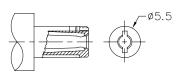






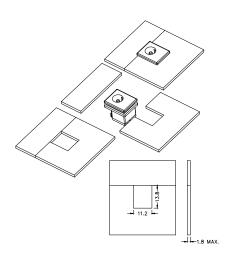


Recommended PCB Layout Top View



MATING PLUG Jack Insertion Depth: 9.6 mm

SCHEMATIC	-01 -03 -02
Model	PJ-009AH
Center Pin	Ø2.0 +0/-0.1 mm



Recommended Panel Cutout

REVISION HISTORY

rev.	description	date	
1.0	initial release	10/15/2007	
1.01	updated center pin and terminal locations	08/11/2011	
1.02	applied new spec template	01/08/2015	
1.03	increased voltage rating	04/08/2016	
1.04	brand update	10/29/2019	
1.05	logo, datasheet style update	08/05/2022	
1.06	product reengineered for improved manufacturability and production yield, see PCN for details	06/29/2023	
1.07	added recommended panel cutout details	02/06/2024	
1.08	product reengineered for improved manufacturability and production yield, see PCN for details	04/08/2024	

The revision history provided is for informational purposes only and is believed to be accurate.



CUI Devices offers a one (1) year limited warranty. Complete warranty information is listed on our website.

CUI Devices reserves the right to make changes to the product at any time without notice. Information provided by CUI Devices is believed to be accurate and reliable. However, no responsibility is assumed by CUI Devices for its use, nor for any infringements of patents or other rights of third parties which may result from its use.

CUI Devices products are not authorized or warranted for use as critical components in equipment that requires an extremely high level of reliability. A critical component is any component of a life support device or system whose failure to perform can be reasonably expected to cause the failure of the life support device or system, or to affect its safety or effectiveness.