

3073335

https://www.phoenixcontact.com/us/products/3073335

Please be informed that the data shown in this PDF document is generated from our online catalog. Please find the complete data in the user documentation. Our general terms of use for downloads are valid.



Panel feed-through terminal block, connection method: Screw connection with tension sleeve, Screw connection with tension sleeve, number of positions: 1, load current: 57 A, cross section: 0.5 mm<sup>2</sup> - 16 mm<sup>2</sup>, connection direction of the conductor to plug-in direction: 0 °, width: 10.1 mm

### Your advantages

- · Well-known connection principle allows worldwide use
- · Low temperature rise, thanks to maximum contact force
- · Tool-free snap-in principle enables easy mounting on the device panel
- · Automatic panel thickness compensation enables universal use

### Commercial data

Item number	3073335
Packing unit	50 pc
Minimum order quantity	50 pc
Sales key	AA28
Product key	AA1CDA
Catalog page	Page 610 (C-1-2013)
GTIN	4046356344586
Weight per piece (including packing)	22.097 g
Weight per piece (excluding packing)	18.5 g
Customs tariff number	85369010
Country of origin	CN



3073335

https://www.phoenixcontact.com/us/products/3073335

### Technical data

### Product properties

Product type	Panel feed-through terminal block
Product family	UW 10
Number of positions	1
Pitch	10.1 mm
Number of connections	2
Number of rows	1
Number of potentials	1
Number of potentials  Insulation characteristics	1

Overvoltage category	III
Degree of pollution	3

### Electrical properties

Nominal current I <sub>N</sub>	57 A
Nominal voltage U <sub>N</sub>	500 V
Degree of pollution	3
Rated voltage (III/3)	500 V
Rated surge voltage (III/3)	6 kV

### Connection data

### Connection technology

Connector system	UW 10
Nominal cross section	10 mm²

### Conductor connection exterior

Connection method	Screw connection with tension sleeve
Connection direction of the conductor to plug-in direction	0 °
Conductor cross section rigid	0.5 mm² 16 mm²
Conductor cross section flexible	0.5 mm² 10 mm²
Conductor cross section flexible, with ferrule without plastic sleeve	0.5 mm <sup>2</sup> 10 mm <sup>2</sup>
Conductor cross section, flexible, with ferrule, with plastic sleeve	0.5 mm² 10 mm²
2 conductors with same cross section, solid	0.5 mm² 4 mm²
2 conductors with same cross section, flexible	0.5 mm² 4 mm²
2 conductors with same cross section, flexible, with ferrule without plastic sleeve	0.5 mm <sup>2</sup> 2.5 mm <sup>2</sup>
2 conductors with the same cross section, flexible, with TWIN ferrule with plastic sleeve	0.5 mm <sup>2</sup> 6 mm <sup>2</sup>
Internal cylindrical gage	B6
Stripping length	11 mm
Tightening torque	1.5 Nm 1.8 Nm



3073335

https://www.phoenixcontact.com/us/products/3073335

### Conductor connection interior

Connection method	Screw connection with tension sleeve
Connection direction of the conductor to plug-in direction	0°
Conductor cross section rigid	0.5 mm² 16 mm²
Conductor cross section flexible	0.5 mm <sup>2</sup> 10 mm <sup>2</sup>
Conductor cross section flexible, with ferrule without plastic sleeve	0.5 mm <sup>2</sup> 10 mm <sup>2</sup>
Conductor cross section, flexible, with ferrule, with plastic sleeve	0.5 mm² 10 mm²
2 conductors with same cross section, solid	0.5 mm² 4 mm²
2 conductors with same cross section, flexible	0.5 mm² 4 mm²
2 conductors with same cross section, flexible, with ferrule without plastic sleeve	0.5 mm <sup>2</sup> 2.5 mm <sup>2</sup>
2 conductors with the same cross section, flexible, with TWIN ferrule with plastic sleeve	0.5 mm <sup>2</sup> 6 mm <sup>2</sup>
Internal cylindrical gage	B6
Stripping length	11 mm
Tightening torque	1.5 Nm 1.8 Nm

### Mounting

Plate thickness	1 mm 4 mm

### Material specifications

### Material data - contact

Note	WEEE/RoHS-compliant, free of whiskers according to IEC 60068-2-82/JEDEC JESD 201
Contact material	Cu alloy
Surface characteristics	tin-plated

### Material data - housing

Color (Housing)	gray (7042)
Insulating material	PA
Insulating material group	1
CTI according to IEC 60112	600
Flammability rating according to UL 94	V0
Glow wire flammability index GWFI according to EN 60695-2-12	850
Glow wire ignition temperature GWIT according to EN 60695-2-13	775
Temperature for the ball pressure test according to EN 60695-10-2	125 °C

### Notes

### Safety note

Carcity Hote	
Safety note	Only electrically qualified personnel may install and operate the
	product.
	To recognize and prevent danger, the qualified personnel must
	be familiar with the basics of electrical engineering.



3073335

https://www.phoenixcontact.com/us/products/3073335

Observe the technical data provided here and reference	er to the
documents listed under "Downloads". The download	d area
contains important information, such as installation	notes,
technical drawings, and 3D data.	

• The cable entry funnel is not safe to touch. Never connect or disconnect the terminal when it is energized. Take appropriate steps to ensure touch protection.

### **Dimensions**

Dimensional drawing	h2 h1
Pitch	10.1 mm
Width [w]	10.1 mm
External dimensions	
Width [w]	10.1 mm
Height [h1]	31 mm
Length [I1]	29 mm
Internal dimensions	
Width [w]	10.1 mm
Height [h2]	29 mm
Length [I2]	23.5 mm

### Mechanical tests

### Test for conductor damage and slackening

Specification	IEC 60947-7-1:2009-04
Result	Test passed
Pull-out test	
Specification	IEC 60947-7-1:2009-04
Conductor cross section/conductor type/tractive force setpoint/actual value	0.5 mm² / solid / > 20 N
	0.5 mm² / flexible / > 20 N
	16 mm² / stranded / > 100 N
	10 mm² / flexible / > 90 N

### Electrical tests

#### Temperature-rise test

Specification	IEC 60947-7-1:2009-04	
Requirement temperature-rise test	Increase in temperature ≤ 45 K	
Short-time withstand current		
Specification	IEC 60947-7-1:2009-04	



3073335

https://www.phoenixcontact.com/us/products/3073335

### Air clearances and creepage distances | 1. Insulation coordination

Specification	IEC 60947-7-1:2009-04
Insulating material group	I
Comparative tracking index (IEC 60112)	CTI 600
Rated insulation voltage (III/3)	500 V
Rated surge voltage (III/3)	6 kV
minimum clearance value - non-homogenous field (III/3)	5.5 mm
minimum creepage distance (III/3)	6.3 mm

### Environmental and real-life conditions

### Glow-wire test

Specification	IEC 60695-2-11:2000-10
Temperature	960 °C
Time of exposure	30 s

### Ambient conditions

Ambient temperature (operation)	-40 °C 100 °C (Depending on the current carrying capacity/derating curve)
Ambient temperature (storage/transport)	-40 °C 70 °C
Relative humidity (storage/transport)	30 % 70 %
Ambient temperature (assembly)	-5 °C 100 °C

### Packaging specifications

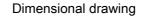
Type of packaging packed in cardboard
---------------------------------------

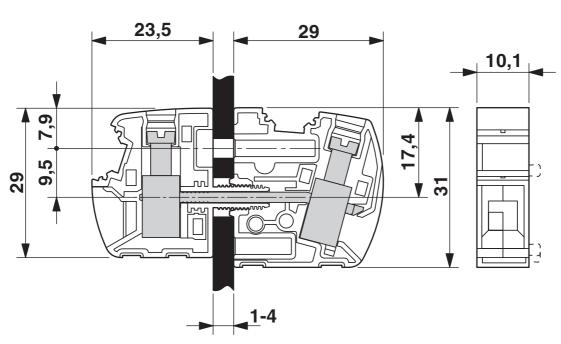


https://www.phoenixcontact.com/us/products/3073335

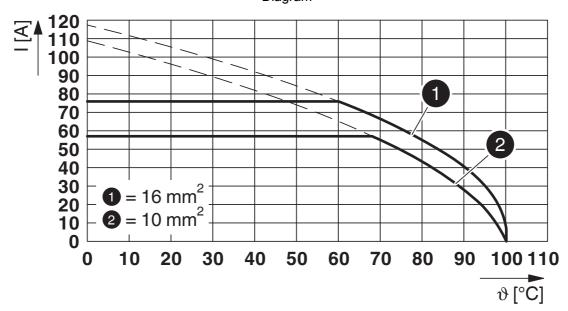


## **Drawings**







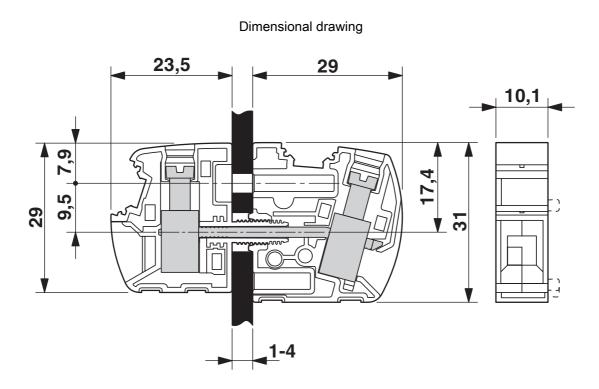


Type: UW 10



3073335

https://www.phoenixcontact.com/us/products/3073335



 $<sup>^{\</sup>star}$  Only when using the UW...-F flange plate

<sup>\*\*</sup> Dimensions when using the  $DP\text{-}UW\dots$  spacer plate



3073335

https://www.phoenixcontact.com/us/products/3073335

## **Approvals**

To download certificates, visit the product detail page: https://www.phoenixcontact.com/us/products/3073335

CSA Approval ID: 13631				
	Nominal voltage $U_N$	Nominal current I <sub>N</sub>	Cross section AWG	Cross section mm <sup>2</sup>
Use group B				
	300 V	65 A	20 - 6	-
Use group C				
	300 V	65 A	20 - 6	-
Use group D				
	600 V	65 A	20 - 6	-

CULus Recognized Approval ID: E60425-20100423				
	Nominal voltage U <sub>N</sub>	Nominal current I <sub>N</sub>	Cross section AWG	Cross section mm <sup>2</sup>
Use group B				
	300 V	65 A	20 - 6	-
Use group C				
	300 V	65 A	20 - 6	-
Use group D				
	600 V	5 A	20 - 6	-



3073335

https://www.phoenixcontact.com/us/products/3073335

## Classifications

UNSPSC 21.0

### **ECLASS**

ECLASS-11.0	27141134
ECLASS-13.0	27141134
ECLASS-12.0	27141134
ETIM	
ETIM 9.0	EC001283
UNSPSC	

39121400



3073335

https://www.phoenixcontact.com/us/products/3073335

## Environmental product compliance

REACH candidate substance (CAS No.)

EU RoHS	
Fulfills EU RoHS substance requirements	Yes, No exemptions
China RoHS	
Environment friendly use period (EFUP)	EFUP-E
	No hazardous substances above the limits
EU REACH SVHC	

No substance above 0.1 wt%



3073335

https://www.phoenixcontact.com/us/products/3073335

### Accessories



Note: Applying some accessories below might limit this product.

### EB 2-10 - Insertion bridge

0203153

https://www.phoenixcontact.com/us/products/0203153

Insertion bridge, pitch: 10 mm, number of positions: 2, color: gray



Max. current carrying capacity: 70 A

### EB 3-10 - Insertion bridge

0203328

https://www.phoenixcontact.com/us/products/0203328

Insertion bridge, pitch: 10 mm, number of positions: 3, color: gray



Max. current carrying capacity: 70 A



3073335

https://www.phoenixcontact.com/us/products/3073335

### EB 10-10 - Insertion bridge

0203137

https://www.phoenixcontact.com/us/products/0203137



Insertion bridge, pitch: 10 mm, number of positions: 10, color: gray



Max. current carrying capacity: 70 A

### ZB 10:UNBEDRUCKT - Zack marker strip

1053001

https://www.phoenixcontact.com/us/products/1053001



Zack marker strip, Strip, white, unlabeled, can be labeled with: PLOTMARK, CMS-P1-PLOTTER, mounting type: snapped, for terminal block width: 10.2 mm, lettering field size: 10.5 x 10.15 mm, Number of individual labels: 10



3073335

https://www.phoenixcontact.com/us/products/3073335

### ZBF10:UNBEDRUCKT - Zack Marker strip, flat

0809997

https://www.phoenixcontact.com/us/products/0809997



Zack Marker strip, flat, Strip, white, unlabeled, can be labeled with: CMS-P1-PLOTTER, PLOTMARK, mounting type: snapped, for terminal block width: 10 mm, lettering field size: 5.15 x 10 mm, Number of individual labels: 10

### UC-TM 10 - Marker for terminal blocks

0818069

https://www.phoenixcontact.com/us/products/0818069



Marker for terminal blocks, Sheet, white, unlabeled, can be labeled with: BLUEMARK ID COLOR, BLUEMARK ID, BLUEMARK CLED, PLOTMARK, CMS-P1-PLOTTER, mounting type: snapped, for terminal block width: 10.2 mm, lettering field size:  $9.6 \times 10.5$  mm, Number of individual labels: 48



3073335

https://www.phoenixcontact.com/us/products/3073335

#### UC-TMF 10 - Marker for terminal blocks

0818124

https://www.phoenixcontact.com/us/products/0818124



Marker for terminal blocks, Sheet, white, unlabeled, can be labeled with: BLUEMARK ID COLOR, BLUEMARK ID, BLUEMARK CLED, PLOTMARK, CMS-P1-PLOTTER, mounting type: snapped, for terminal block width: 10.2 mm, lettering field size: 9.6 x 5.1 mm, Number of individual labels: 48

### TMT 10 R - Marker for terminal blocks

0816210

https://www.phoenixcontact.com/us/products/0816210



Marker for terminal blocks, Roll, white, unlabeled, can be labeled with: THERMOMARK ROLL 2.0, THERMOMARK ROLL, THERMOMARK ROLL X1, THERMOMARK ROLLMASTER 300/600, THERMOMARK X1.2, THERMOMARK S1.1, perforated, mounting type: snapped, snap into flat marker groove, for terminal block width: 10.2 mm, lettering field size: 6.35 x 10.15 mm, Number of individual labels: 10000



3073335

https://www.phoenixcontact.com/us/products/3073335

### TMT (EX9,5)R - Marker for terminal blocks

0828295

https://www.phoenixcontact.com/us/products/0828295



Marker for terminal blocks, Roll, white, unlabeled, can be labeled with: THERMOMARK E.300 (D)/600 (D), THERMOMARK ROLL 2.0, THERMOMARK ROLL, THERMOMARK ROLL X1, THERMOMARK ROLLMASTER 300/600, THERMOMARK X1.2, mounting type: snapped, snap into tall marker groove, for terminal block width: 30000 mm, lettering field size: 9.5 x 50000 mm, Number of individual labels: 1

### SZS 1,0X4,0 VDE - Screwdriver

1205066

https://www.phoenixcontact.com/us/products/1205066



Screwdriver, slot-headed, VDE insulated, size:  $1.0 \times 4.0 \times 100$  mm, 2-component grip, with non-slip grip



3073335

https://www.phoenixcontact.com/us/products/3073335

### DP-UW 10 - Spacer plate

3074389

https://www.phoenixcontact.com/us/products/3074389



Partition plate, color: gray, product range: Accessories

### UW 10-F - Flange cover

3074525

https://www.phoenixcontact.com/us/products/3074525



Flange, number of positions: 0



3073335

https://www.phoenixcontact.com/us/products/3073335

### POT-UW 10 - Sealing plate

3074059

https://www.phoenixcontact.com/us/products/3074059



Mounting material, number of positions: 0

Phoenix Contact 2024 © - all rights reserved https://www.phoenixcontact.com

Phoenix Contact USA 586 Fulling Mill Road Middletown, PA 17057, United States (+717) 944-1300 info@phoenixcon.com