chainflex® CFBUS.PUR



Bus cable (Class 4.3.3.1) ● For medium duty applications ● PUR outer jacket ● Shielded ● Oil resistant and coolant-resistant ● Flame retardant ● PVC and halogen-free ● Notch-resistant ● Hydrolysis and microbe-resistant































igus

chainflex® CFBUS.PUR



Bus cable (Class 4.3.3.1) ● For medium duty applications ● PUR outer jacket ● Shielded ● Oil resistant and coolant-resistant ● Flame retardant ● PVC and halogen-free ● Notch-resistant ● Hydrolysis and microbe-resistant

Cable structure



Stranded conductor in especially bending-resistant version consisting of bare copper wires (following DIN EN 60228).



Core insulation

Outer iacket

According to bus specification.

Core structure According to bus specification.

Core identification According to bus specification.

Product range table
 Overall shield
 Bending-resistant braiding made of tinned copper wires.

Coverage approx. 55 % linear, approx. 80 % optical

Low-adhesion, halogen-free, highly abrasion resistant PUR mixture, adapted to suit the requirements in e-chains® (following DIN EN 50363-10-2).

Colour: Red lilac (similar to RAL 4001), Variants ▶ Product range table Printing: black



AWM Style $\mbox{\o}$ VW-1 AWM I/II A/B 80°C $\mbox{\o}$ V FT-1 DNV-GL $\mbox{\o}$ EAC $\,$ CE $\,$ UKCA

---® ---® conform RoHS-II conform www.igus.de +++ chainflex cable works +++

* Length printing: Not calibrated. Only intended as an orientation aid.

- ① / ② Cable identification according to Part No.(see technical table).
- ③ Printing: E497341 instead of E310776 (for UL-Listed cables).
- 4 Printing: CMX 75°C (for UL-Listed cables).
- ⑤ Printing of UL style (see related chapter).
- © Printing UL Voltage Rating (see related chapter).
- ② Printing DNV-GL Type Approval Certificate.
- ® Printing: DESINA (only if DESINA is fulfilled).
- 9 Printing according to bus specification (inclusive wave resistance).

Example: ... chainflex CFBUS.PUR.001 (2x0.25)C E310776 ...

Guaranteed service life according to guarantee conditions

Double strokes	5 million	7.5 million	10 million
Temperature, from/to [°C]	R min. [factor x d]	R min. [factor x d]	R min. [factor x d]
-20/-10	15	16	17
-10/+60	12.5	13.5	14.5
+60/+70	15	16	17

Minimum guaranteed service life of the cable under the specified conditions. The installation of the cable is recommended within the middle temperature range.





























chainflex® CFBUS.PUR



Bus cable (Class 4.3.3.1) ● For medium duty applications ● PUR outer jacket ● Shielded ● Oil resistant and coolant-resistant ● Flame retardant ● PVC and halogen-free ● Notch-resistant ● Hydrolysis and microbe-resistant

	Properties and app	rovals
	UV resistance	Medium
	Oil resistance	Oil-resistant (following DIN EN 50363-10-2), Class 3
	Offshore	MUD-resistant following NEK 606 - status 2009
	Flame retardant	According to IEC 60332-1-2, Cable Flame, VW-1, FT1, FT2 / Horizontal Flame
	Silicone-free	Free from silicone which can affect paint adhesion (following PV 3.10.7 – status 1992)
	Halogen-free	Following DIN EN 60754
	UL verified	Certificate No. B129699: "igus 36-month chainflex cable guarantee and service life calculator based on 2 billion test cycles per year"
	CULUS UL-Listed	CMX, 75°C (except CFBUS.PUR.068)
	UL/CSA AWM	Details see table UL/CSA AWM
	NFPA NFPA	Following NFPA 79-2018, chapter 12.9
	CIPA CLPA	CFBUS.PUR.045: CC-Línk Field, Reference no. 151 CFBUS.PUR.049: CC-Línk Field, Reference no. 152
	DNV-GL	Type approval certificate No. TAE00003X6 CFBUS.PUR.040-CFBUS.PUR.052: Type approval certificate No. TAE00003X8
	EHLEAC	Certificate No. RU C-DE.ME77.B.00295/19
	REACH	In accordance with regulation (EC) No. 1907/2006 (REACH)
	RoHS Lead-free	Following 2011/65/EC (RoHS-II/RoHS-III)
949	clean- room Cleanroom	According to ISO Class 1. The outer jacket material of this series complies with CF77. UL.05.12.D - tested by IPA according to standard DIN EN ISO 14644-1
US.PUR.6	DESINA	According to VDW, DESINA standardisation
ex® CFB	CE CE	Following 2014/35/EU
onnego us°chainflex°CFBUS.PUR.049	UK UKCA CA	In accordance with the valid regulations of the United Kingdom (as at 08/2021)





























chainflex® CFBUS.PUR



Bus cable (Class 4.3.3.1) ● For medium duty applications ● PUR outer jacket ● Shielded ● Oil resistant and coolant-resistant ● Flame retardant ● PVC and halogen-free ● Notch-resistant ● Hydrolysis and microbe-resistant

Properties and approvals

UL/CSA AWM Details

Part No.	UL style core insulation	UL style outer jacket	UL Voltage Rating [V]	UL Temperature Rating [°C]
CFBUS.PUR.001	10578	20233	300	80
CFBUS.PUR.020	10493	20233	30	80
CFBUS.PUR.021	10578	20233	300	80
CFBUS.PUR.022	10578	20233	300	80
CFBUS.PUR.035	10578	21161	300	80
CFBUS.PUR.040	11602	20233	300	80
CFBUS.PUR.042	11602	20233	300	80
CFBUS.PUR.045	11635	20233	300	80
CFBUS.PUR.049	11635	20233	300	80
CFBUS.PUR.H01.049	11635	20233	300	80
CFBUS.PUR.050	11635	20233	300	80
CFBUS.PUR.052	10493	20233	300	80
CFBUS.PUR.056	10578	21161	300	80
CFBUS.PUR.060	11602	20233	300	80
CFBUS.PUR.H01.060	11602	20233	300	80
CFBUS.PUR.068	11602 (AWG28) 11635 (AWG28)	20233	300	80





























chainflex® CFBUS.PUR



Bus cable (Class 4.3.3.1) ● For medium duty applications ● PUR outer jacket ● Shielded ● Oil resistant and coolant-resistant ● Flame retardant ● PVC and halogen-free ● Notch-resistant ● Hydrolysis and microbe-resistant

Dynamic information



Bend radius

e-chain® linear flexible fixed minimum 12.5 x d minimum 10 x d minimum 7 x d



Temperature

e-chain® linear flexible

-20 °C up to +70 °C

fixed

-40 °C up to +70 °C (following DIN EN 60811-504) -50 °C up to +70 °C (following DIN EN 50305)



v max.

unsupported gliding 3 m/s 2 m/s



a max.

30 m/s²

Travel distance

Unsupported travels and up to 20 m for gliding applications, Class 3



These values are based on specific applications or tests. They do not represent the limit of what is technically feasible.

Fixed end

C UL U

Typical lab test setup for this cable series

Test bend radius R
Test travel S

approx. 75 - 100 mm approx. 1 - 15 m

Test duration

minimum 2 - 4 million double strokes

S/2

Moving end

Test speed
Test acceleration

approx. 0.5 - 2 m/sapprox. $0.5 - 1.5 \text{ m/s}^2$























- For medium duty applications, Class 4
- Unsupported travel distances and up to 20 m for gliding applications, Class 3
- Almost unlimited resistance to oil, Class 3
- No torsion, Class 1
- Indoor and outdoor applications without direct solar radiation
- Machining units/machine tools, low temperature applications

chainflex® CFBUS,PUR,049

chainflex® CFBUS.PUR



Bus cable (Class 4.3.3.1) ● For medium duty applications ● PUR outer jacket ● Shielded ● Oil resistant and coolant-resistant ● Flame retardant ● PVC and halogen-free ● Notch-resistant ● Hydrolysis and microbe-resistant

Technical tables:

Mechanical	information

moonamoa mornadon					
Part No.		Number of cores and conductor nominal cross section [mm²]	Outer diameter (d) max. [mm]	Copper index [kg/km]	Weight [kg/km]
Profibus (1x2x0,64 mm)				
CFBUS.PUR.001		(2x0.25)C	8.5	25	75
CAN-Bus					
CFBUS.PUR.020 ²⁾		(4x0.25)C	7.5	23	64
CFBUS.PUR.021		(2x0.5)C	8.5	32	82
CFBUS.PUR.022 ²⁾		(4x0.5)C	8.5	43	91
CC-Link					
CFBUS.PUR.035		(3x0.5)C	8.0	40	76
Ethernet/CAT5					
CFBUS.PUR.040 ²⁾	Ether CAT.	(4x0.25)C	6.5	29	69
Single Pair Ethernet					
CFBUS.PUR.042	SPE	(2x0.15)C	5.5	12	33
Ethernet/CAT5e					
CFBUS.PUR.045	CC-Línk IE Bota	(4x(2x0.15))C	7.5	33	66
Ethernet/CAT6					
CFBUS.PUR.049	CC-Línk IE 🛮 leid	(4x(2x0.15))C	7.5	33	66
CFBUS.PUR.H01.049		((4x(2x0.15))C+4x1.5)C	12.5	125	202
Ethernet/CAT6 _A					
CFBUS.PUR.050		4x(2x0.20)C	10.0	65	120
Ethernet/CAT7					
CFBUS.PUR.052		(4x(2x0.15)C)C	9.5	89	129
FireWire IEEE 1394b					
CFBUS.PUR.056		(2x(2x0.15)C+2x0.38)C	9.0	59	91
Profinet					
CFBUS.PUR.060 ^{2) 13)}	GREEGE* BOODS EherCAT	(4x0.38)C	7.0	33	64
CFBUS.PUR.H01.060		((4x0.38)C+4x1.5)C	11.5	120	196
USB 3.0					
CFBUS.PUR.068		(2x(2xAWG28)+2x(2xAWG28)C)C	7.0	39	64



¹³⁾ Colour outer jacket: Yellow-green (RAL 6018)

x = without earth core

Note: The given outer diameters are maximum values and may tend toward lower tolerance limits.





























G = with green-yellow earth core

chainflex® CFBUS.PUR



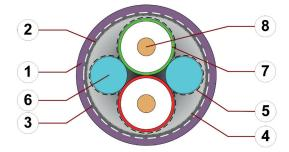
Bus cable (Class 4.3.3.1) ● For medium duty applications ● PUR outer jacket ● Shielded ● Oil resistant and coolant-resistant ● Flame retardant ● PVC and halogen-free ● Notch-resistant ● Hydrolysis and microbe-resistant

Profibus

CFBUS.PUR.001

Cable structure

(Electrical information please see next page)



Example image

For detailed overview please see design table

- 1. Outer jacket: Pressure extruded PUR mixture
- 2. Overall shield: Bending-resistant braiding made of tinned copper wires
- 3. Overall banding: Plastic fleece
- 4. Shield foil: Aluminium clad plastic foil
- 5. Banding: Plastic foil
- 6. Filling: Plastic dummy
- Core insulation: Mechanically high quality TPE mixture (according to bus specification)
- 8. Conductor: Fine-wire strand in especially bending-stable version consisting of bare copper wires



























Design table

Part No.	Core group	Colour code	Core design
CFBUS.PUR.001	(2x0.25)C	red, green	

igus° chainflex° CFBUS,PUR.049

chainflex® CFBUS.PUR



Bus cable (Class 4.3.3.1) ● For medium duty applications ● PUR outer jacket ● Shielded ● Oil resistant and coolant-resistant ● Flame retardant ● PVC and halogen-free ● Notch-resistant ● Hydrolysis and microbe-resistant

Profibus

CFBUS.PUR.001

Electrical information

(Cable structure please see previous page)

Part No.	CFBUS.PUR.001		
Nominal voltage	50 V 300 V (following UL)		
Testing voltage (following DIN EN 50289-1-3)	500 V		
Operating capacity	30 pF/m		
Characteristic wave impedance (following DIN EN 50289-1-11)	150 ± 15 Ω (≥ 1 MHz)		

Line attenuation approx. [dB/100m]

Part No.	9.6	38.4	4	16
	kHz	kHz	MHz	MHz
CFBUS.PUR.001	0.3	0.5	2.5	4.9

Conductor nominal cross section	Maximum conductor resistance at 20 °C (following DIN EN 50289-1-2)	Maximum current rating at 30 °C (following DIN VDE 0298-4)		
[mm²]	[Ω/km]	[A]		
0.25	78	5		





























chainflex® CFBUS.PUR



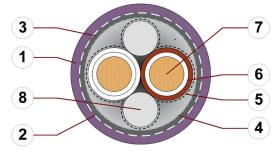
Bus cable (Class 4.3.3.1) ● For medium duty applications ● PUR outer jacket ● Shielded ● Oil resistant and coolant-resistant ● Flame retardant ● PVC and halogen-free ● Notch-resistant ● Hydrolysis and microbe-resistant

CAN-Bus/Feldbus

CFBUS.PUR.020-CFBUS.PUR.022

Cable structure

(Electrical information please see next page)



Example image

For detailed overview please see design table

- 1. Outer jacket: Pressure extruded PUR mixture
- 2. Overall banding: Plastic fleece
- 3. Overall shield: Bending-resistant braiding made of tinned copper wires
- 4. Shield foil: Aluminium clad plastic foil
- 5. Banding: Plastic foil
- Core insulation: Mechanically high quality TPE mixture (according to bus specification)
- Conductor: Fine-wire strand in especially bending-stable version consisting of bare copper wires
- 8. Filling: Plastic dummy





























Design table

Part No.	Core group	Colour code	Core design
CFBUS.PUR.020	(4x0.25)C	white, green, brown, yellow (Star-quad)	
CFBUS.PUR.021	(2x0.5)C	white, brown	
CFBUS.PUR.022	(4x0.5)C	white, green, brown, yellow (Star-quad)	

chainflex® CFBUS.PUR



Bus cable (Class 4.3.3.1) ● For medium duty applications ● PUR outer jacket ● Shielded ● Oil resistant and coolant-resistant ● Flame retardant ● PVC and halogen-free ● Notch-resistant ● Hydrolysis and microbe-resistant

CAN-Bus/Feldbus

CFBUS.PUR.020-CFBUS.PUR.022

Electrical information

(Cable structure please see previous page)

Part No.	CFBUS.PUR.020 CFBUS.PUR.021 CFBUS.PUR.02				
Nominal voltage	50 V 30 V following UL)	50 V 300 V following UL)			
Testing voltage (following DIN EN 50289-1-3)	500 V				
Operating capacity	42 pF/m 41 pF/m 42 pF/m				
Characteristic wave impedance (following DIN EN 50289-1-11)	120 ± 12 Ω (≥ 1 MHz)				

Line attenuation approx. [dB/100m]

Part No.	0.1 MHz	1 MHz	5 MHz	10 MHz	20 MHz
CFBUS.PUR.020	1.3	1.9	4.8	6.9	9.5
CFBUS.PUR.021	0.6	1.3	3.3	4.7	6.8
CFBUS.PUR.022	0.8	1.8	4.0	5.8	8.5

Conductor nominal cross section	Maximum conductor resistance at 20 °C (following DIN EN 50289-1-2)	Maximum current rating at 30 °C (following DIN VDE 0298-4)
[mm²]	[Ω/km]	[A]
0.25	84	5
0.5	39	10





























chainflex® CFBUS.PUR

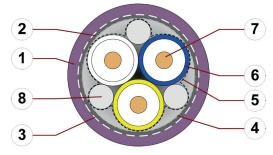


Bus cable (Class 4.3.3.1) ● For medium duty applications ● PUR outer jacket ● Shielded ● Oil resistant and coolant-resistant ● Flame retardant ● PVC and halogen-free ● Notch-resistant ● Hydrolysis and microbe-resistant

CC-Link CFBUS.PUR.035

Cable structure

(Electrical information please see next page)



Example image

For detailed overview please see design table

- 1. Outer jacket: Pressure extruded PUR mixture
- 2. Overall shield: Bending-resistant braiding made of tinned copper wires
- 3. Overall banding: Plastic fleece
- 4. Shield foil: Aluminium clad plastic foil
- 5. Banding: Plastic foil
- Core insulation: Mechanically high quality TPE mixture (according to bus specification)
- Conductor: Fine-wire strand in especially bending-stable version consisting of bare copper wires
- 8. Filling: Plastic dummy



























Design table

Part No.	Core group	Colour code	Core design
CFBUS.PUR.035	(3x0.5)C	white, blue, yellow	

chainflex® CFBUS.PUR



Bus cable (Class 4.3.3.1) ● For medium duty applications ● PUR outer jacket ● Shielded ● Oil resistant and coolant-resistant ● Flame retardant ● PVC and halogen-free ● Notch-resistant ● Hydrolysis and microbe-resistant

CC-Link CFBUS.PUR.035

Electrical information

(Cable structure please see previous page)

Part No.	CFBUS.PUR.035
Nominal voltage	50 V 300 V (following UL)
Testing voltage (following DIN EN 50289-1-3)	500 V
Characteristic wave impedance (following DIN EN 50289-1-11)	110 ± 16.5 Ω (≥ 1 MHz)

Conductor nominal cross section	Maximum conductor resistance at 20 °C (following DIN EN 50289-1-2)	Maximum current rating at 30 °C (following DIN VDE 0298-4)
[mm²]	[Ω/km]	[A]
0.5	39	10





























chainflex® CFBUS.PUR



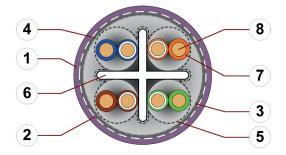
Bus cable (Class 4.3.3.1) ● For medium duty applications ● PUR outer jacket ● Shielded ● Oil resistant and coolant-resistant ● Flame retardant ● PVC and halogen-free ● Notch-resistant ● Hydrolysis and microbe-resistant

Ethernet (CAT5/CAT5e/SPE/GigE/PoE)

CFBUS.PUR.040-CFBUS.PUR.045

Cable structure

(Electrical information please see next page)



- 1. Outer jacket: Pressure extruded PUR mixture
- 2. Overall banding: Plastic fleece
- 3. Shield foil: Aluminium clad plastic foil
- 4. Overall shield: Bending-resistant braiding made of tinned copper wires
- 5. Banding: Plastic foil
- 6. Separating element: Bending-stable TPE cross filler
- Core insulation: Mechanically high quality TPE mixture (according to bus specification)
- 8. Conductor: Fine-wire strand in especially bending-stable version consisting of bare copper wires



























Example image

For detailed overview please see design table

Design table

Boolgii tabio			
Part No.	Core group	Colour code	Core design
CFBUS.PUR.040	(4x0.25)C	white, green, brown, yellow (Star-quad)	
CFBUS.PUR.042	(2x0.15)C	white/blue	
CFBUS.PUR.045	(4x(2x0.15))C	white-blue/blue, white-orange/ orange, white-green/green, white-brown/brown	

chainflex® CFBUS.PUR



Bus cable (Class 4.3.3.1) ● For medium duty applications ● PUR outer jacket ● Shielded ● Oil resistant and coolant-resistant ● Flame retardant ● PVC and halogen-free ● Notch-resistant ● Hydrolysis and microbe-resistant

Ethernet (CAT5/CAT5e/GigE/PoE)

CFBUS.PUR.040-CFBUS.PUR.045

Electrical information

(Cable structure please see previous page)

Part No.	CFBUS.PUR.040 CFBUS.PUR.042 CFBUS.PUR.045					
Nominal voltage	50 V 300 V (following UL)					
Testing voltage (following DIN EN 50289-1-3)	500 V					
Characteristic wave impedance (following DIN EN 50289-1-11)	100 ± 15 Ω					
Operating capacity	50 pF/m 48 pF/m 47 pF/m					
Nominal Velocity of Propagation (NVP)	67 % 72 %					

Line attenuation approx. [dB/100m]

Part No.	1 MHz	4 MHz	10 MHz	16 MHz	20 MHz	31.25 MHz	62.5 MHz	100 MHz
CFBUS.PUR.040	1.7	4.2	7.0	9.2	10.4	13.2	19.4	25.3
CFBUS.PUR.042	3.1	5.6	8.7	11.0	12.3	15.4	21.9	27.8
CFBUS.PUR.045	2.5	5.0	8.3	10.6	11.7	15.0	21.9	28.6

Conductor nominal cross section	Maximum conductor resistance at 20 °C (following DIN EN 50289-1-2)	Maximum current rating at 30 °C (following DIN VDE 0298-4)
[mm ²]	$[\Omega/km]$	[A]
0.15	145	2.5
0.25	94	5

Part No.	Bus type	Link class	Maximum trai	nsmission length Permanent
CFBUS.PUR.040	Ethernet/CAT5	Class D - (Data applications up to 100 MHz)	82 m	70 m
CFBUS.PUR.045	Ethernet/CAT5e	Class D - (Data applications up to 100 MHz)	82 m	70 m





























chainflex® CFBUS.PUR



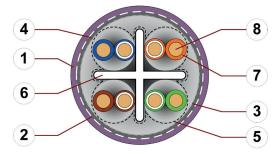
Bus cable (Class 4.3.3.1) ● For medium duty applications ● PUR outer jacket ● Shielded ● Oil resistant and coolant-resistant ● Flame retardant ● PVC and halogen-free ● Notch-resistant ● Hydrolysis and microbe-resistant

Ethernet (CAT6/GigE/PoE)

CFBUS.PUR.049-CFBUS.PUR.H01.049

Cable structure

(Electrical information please see next page)



- 1. Outer jacket: Pressure extruded PUR mixture
- 2. Overall banding: Plastic fleece
- 3. Shield foil: Aluminium clad plastic foil
- 4. Overall shield: Bending-resistant braiding made of tinned copper wires
- 5. Banding: Plastic foil
- 6. Separating element: Bending-stable TPE cross filler
- 7. Core insulation: Mechanically high quality TPE mixture (according to bus specification)
- 8. Conductor: Fine-wire strand in especially bending-stable version consisting of bare copper wires

























Example image

For detailed overview please see design table

Design table

3			
Part No.	Core group	Colour code	Core design
CFBUS.PUR.049	(4x(2x0.15))C	white-blue/blue, white-orange/orange, white-green/green, white-brown/brown	
CFBUS.PUR.H01.049	(4x(2x0.15))C	white-blue/blue, white-orange/orange, white-green/green, white-brown/brown	
	4x1.5	black, brown, grey, blue	Country

chainflex® CFBUS.PUR



Bus cable (Class 4.3.3.1) ● For medium duty applications ● PUR outer jacket ● Shielded ● Oil resistant and coolant-resistant ● Flame retardant ● PVC and halogen-free ● Notch-resistant ● Hydrolysis and microbe-resistant

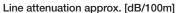
Ethernet (CAT6/GigE/PoE)

CFBUS.PUR.049-CFBUS.PUR.H01.049

Electrical information

(Cable structure please see previous page)

Part No.	CFBUS.PUR.049 CFBUS.PUR.H01.049				
Nominal voltage	50 V 300 V (following UL)				
Testing voltage (following DIN EN 50289-1-3)	500 V				
Operating capacity	47 pF/m				
Nominal Velocity of Propagation (NVP)	72 %				
Characteristic wave impedance (following DIN EN 50289-1-11)	100 ± 15 Ω				



Part No.	1 MHz	4 MHz	10 MHz	16 MHz		31.25 MHz		100 MHz	155.5 MHz	200 MHz	250 MHz
CFBUS.PUR.049	2.5	5.0	8.3	10.6	11.7	15.0	21.9	28.6	38.6	42.9	47.7
CFBUS.PUR.H01.049	2.5	5.0	8.3	10.6	11.7	15.0	21.9	28.6	38.6	42.9	47.7

Conductor nominal cross section	Maximum conductor resistance at 20 °C (following DIN EN 50289-1-2)	Maximum current rating at 30 °C (following DIN VDE 0298-4)
[mm ²]	[Ω/km]	[A]
0.15	145	2.5
1.5	14,3	21

Part No.	Bus type	Link class	Maximum tran	nsmission length Permanent
CFBUS.PUR.049	Ethernet/CAT6	Class E - (Data applications up to 250 MHz)	74 m	63 m
CFBUS.PUR.H01.049	Ethernet/CAT6	Class E - (Data applications up to 250 MHz)	74 m	63 m





























chainflex® CFBUS.PUR



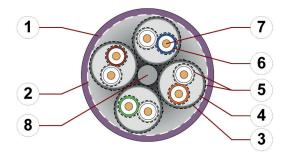
Bus cable (Class 4.3.3.1) ● For medium duty applications ● PUR outer jacket ● Shielded ● Oil resistant and coolant-resistant ● Flame retardant ● PVC and halogen-free ● Notch-resistant ● Hydrolysis and microbe-resistant

Ethernet (CAT6A/PoE)

CFBUS.PUR.050

Cable structure

(Electrical information please see next page)



Example image

For detailed overview please see design table

- 1. Outer jacket: Pressure extruded PUR mixture
- 2. Overall banding: Plastic fleece
- 3. Element shield: Bending-resistant braiding made of tinned copper wires
- 4. Element shield foil: Aluminium clad plastic foil
- 5. Element banding: Plastic foil
- Core insulation: Mechanically high quality TPE mixture (according to bus specification)
- Conductor: Fine-wire strand in especially bending-stable version consisting of bare copper wires
- 8. Strain relief: Tensile stress-resistant centre element



























Design table

Part No.	Core group	Colour code	Core design
CFBUS.PUR.050 4	4x(2x0.20)C	white-blue/blue, white-orange/ orange, white-green/green, white-brown/brown	

igus° chainflex° CFBUS.PUR.049

chainflex® CFBUS.PUR



Bus cable (Class 4.3.3.1) ● For medium duty applications ● PUR outer jacket ● Shielded ● Oil resistant and coolant-resistant ● Flame retardant ● PVC and halogen-free ● Notch-resistant ● Hydrolysis and microbe-resistant

Ethernet (CAT6A/PoE)

CFBUS.PUR.050

Electrical information

(Cable structure please see previous page)

Part No.	CFBUS.PUR.050
Nominal voltage	50 V 300 V (following UL)
Testing voltage (following DIN EN 50289-1-3)	500 V
Operating capacity	45 pF/m
Nominal Velocity of Propagation (NVP)	76 %
Characteristic wave impedance (following DIN EN 50289-1-11)	100 ± 15 Ω

Line attenuation approx. [dB/100m]

Part No.	1 MHz								155.52 MHz				500 MHz
CFBUS.PUR.050	2.2	4.6	7.2	9.1	10.1	12.6	18.1	23.4	30.6	35.7	40.8	49.4	60.9

Conductor nominal cross section	Maximum conductor resistance at 20 °C (following DIN EN 50289-1-2)	Maximum current rating at 30 °C (following DIN VDE 0298-4)
[mm ²]	$[\Omega/km]$	[A]
0.2	113	3.5

The final maximum current rating depends among other things on the ambient conditions, the type of the installation and the number of loaded cores.

Part No.	Bus type	Link class	Maximum transmission len	
			Channel	Permanent
CFBUS.PUR.050	Ethernet/CAT6A	Class EA - (Data applications up to 500 MHz)	73 m	62 m





























chainflex® CFBUS.PUR



Bus cable (Class 4.3.3.1) ● For medium duty applications ● PUR outer jacket ● Shielded ● Oil resistant and coolant-resistant ● Flame retardant ● PVC and halogen-free ● Notchresistant • Hydrolysis and microbe-resistant

Ethernet (CAT7/PoE)

CFBUS.PUR.052

Cable structure

- 1. Outer jacket: Pressure extruded PUR mixture
- 2. Overall shield: Bending-resistant braiding made of tinned
- 3. Element shield: Bending-resistant braiding made of tinned copper wires
- 4. Element shield foil: Aluminium clad plastic foil
- 5. Banding: Plastic foil
- 6. Core insulation: Mechanically high quality TPE mixture (according to bus specification)
- 7. Conductor: Fine-wire strand in especially bending-stable version consisting of bare copper wires
- 8. Strain relief: Tensile stress-resistant centre element



















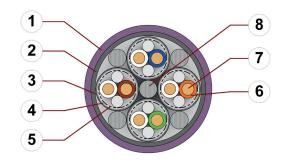








(Electrical information please see next page)



Example image

For detailed overview please see design table

Design table

Part No.	Core group	Colour code	Core design
rait No.	Core group	Colour code	Core design
CFBUS.PUR.052	(4x(2x0.15)C)C	white-blue/blue, white-orange/ orange, white-green/green, white-brown/brown	

chainflex® CFBUS.PUR



Bus cable (Class 4.3.3.1) ● For medium duty applications ● PUR outer jacket ● Shielded ● Oil resistant and coolant-resistant ● Flame retardant ● PVC and halogen-free ● Notch-resistant ● Hydrolysis and microbe-resistant

Ethernet (CAT7/PoE)

CFBUS.PUR.052

Electrical information

(Cable structure please see previous page)

Part No.	CFBUS.PUR.052
Nominal voltage	50 V 300 V (following UL)
Testing voltage (following DIN EN 50289-1-3)	500 V
Operating capacity	48 pF/m
Nominal Velocity of Propagation (NVP)	68 %
Characteristic wave impedance (following DIN EN 50289-1-11)	100 ± 15 Ω

Line attenuation approx. [dB/100m]

Part No.	1 MHz	-				31.25 MHz						600 MHz
CFBUS.PUR.052	2.5	5.2	8.3	10.4	11.6	14.7	21.5	27.7	35.5	45.6	67.2	73.0

Conductor nominal cross section	Maximum conductor resistance at 20 °C (following DIN EN 50289-1-2)	Maximum current rating at 30 °C (following DIN VDE 0298-4)
[mm ²]	$[\Omega/km]$	[A]
0.15	149	2.5

The final maximum current rating depends among other things on the ambient conditions, the type of the installation and the number of loaded cores.

Part No.	Bus type	Link class	Maximum transmission len	
			Channel	Permanent
CFBUS.PUR.052	Ethernet/CAT7	Class F - (Data applications up to 600 MHz)	71 m	60 m





























chainflex® CFBUS.PUR



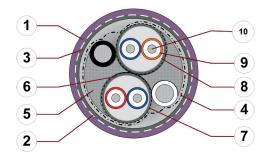
Bus cable (Class 4.3.3.1) ● For medium duty applications ● PUR outer jacket ● Shielded ● Oil resistant and coolant-resistant ● Flame retardant ● PVC and halogen-free ● Notch-resistant ● Hydrolysis and microbe-resistant

FireWire 800 (IEEE1394b)

CFBUS.PUR.056

Cable structure

(Electrical information please see next page)



- 1. Outer jacket: Pressure extruded PUR mixture
- 2. Overall banding: Plastic fleece
- Overall shield: Bending-resistant braiding made of tinned copper wires
- 4. Banding: Kunststofffolie über einem Kunststoffband
- 5. Filling: Plastic yarn
- 6. Element shield: Bending-resistant braiding made of tinned copper wires
- 7. Element banding: Plastic foil
- 8. Element shield foil: Aluminium clad plastic foil
- Core insulation: Mechanically high quality TPE mixture (according to bus specification)
- 10.Conductor: Fine-wire strand in especially bending-stable version consisting of tinned copper wires



























Example image

For detailed overview please see design table

Design table

Part No.	Core group	Colour code	Core design
CFBUS.PUR.056	2x(2x0.15)C	orange/blue, blue/red	000
	2x0.38	black, white	

chainflex® CFBUS.PUR



Bus cable (Class 4.3.3.1) ● For medium duty applications ● PUR outer jacket ● Shielded ● Oil resistant and coolant-resistant ● Flame retardant ● PVC and halogen-free ● Notch-resistant ● Hydrolysis and microbe-resistant

FireWire 800 (IEEE1394b)

CFBUS.PUR.056

Electrical information

(Cable structure please see previous page)

Part No.	CFBUS.PUR.056	
Nominal voltage	50 V 300 V (following UL)	
Testing voltage (following DIN EN 50289-1-3)	500 V	
Operating capacity	Data pair: 45 pF/m	
Characteristic wave impedance (following DIN EN 50289-1-11)	Data pair: 110 ± 16.5 Ω (1-250 MHz)	

Line attenuation approx. [dB/100m]

Part No.	250	400	500	800	1000
	MHz	MHz	MHz	MHz	MHz
CFBUS.PUR.056	2.4	3.0	3.6	4.7	5.6

Conductor nominal cross section	Maximum conductor resistance at 20 °C (following DIN EN 50289-1-2)	Maximum current rating at 30 °C (following DIN VDE 0298-4)
[mm²]	[Ω/km]	[A]
0.15	150	2.5
0.38	59.4	7





























chainflex® CFBUS.PUR



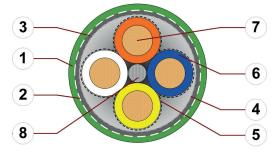
Bus cable (Class 4.3.3.1) ● For medium duty applications ● PUR outer jacket ● Shielded ● Oil resistant and coolant-resistant ● Flame retardant ● PVC and halogen-free ● Notch-resistant ● Hydrolysis and microbe-resistant

Profinet (Type C)

CFBUS.PUR.060-CFBUS.PUR.H01.060

Cable structure

(Electrical information please see next page)



Example image

For detailed overview please see design table

- 1. Outer jacket: Pressure extruded PUR mixture
- 2. Overall banding: Plastic fleece
- 3. Overall shield: Bending-resistant braiding made of tinned copper wires
- 4. Shield foil: Aluminium clad plastic foil
- 5. Banding: Plastic foil
- Core insulation: Mechanically high quality TPE mixture (according to bus specification)
- Conductor: Fine-wire strand in especially bending-stable version consisting of bare copper wires
- 8. Strain relief: Tensile stress-resistant centre element



























Design table

Part No.	Core group	Colour code	Core design
CFBUS.PUR.060	(4x0.38)C	white, orange, blue, yellow (Star-quad)	
CFBUS.PUR.H01.060	(4x0.38)C	white, orange, blue, yellow (Star-quad)	63
	4x1.5	black, brown, grey, blue	

iqus° chainflex° CFBUS.PUR.049

chainflex® CFBUS.PUR



Bus cable (Class 4.3.3.1) ● For medium duty applications ● PUR outer jacket ● Shielded ● Oil resistant and coolant-resistant ● Flame retardant ● PVC and halogen-free ● Notch-resistant ● Hydrolysis and microbe-resistant

Profinet (Type C)

CFBUS.PUR.060-CFBUS.PUR.H01.060

Electrical information

(Cable structure please see previous page)

Part No.	CFBUS.PUR.060	CFBUS.PUR.H01.060
Nominal voltage	50 V 300 V (following UL)	
Testing voltage (following DIN EN 50289-1-3)	500 V	
Operating capacity	53 pF/m	
Nominal Velocity of Propagation (NVP)	67 %	
Characteristic wave impedance (following DIN EN 50289-1-11)	100 ± 15 Ω	

Line attenuation approx. [dB/100m]

Part No.	1 MHz	4 MHz	10 MHz	16 MHz	20 MHz	31.25 MHz	62.5 MHz	100 MHz
CFBUS.PUR.060	2.0	4.1	6.2	7.8	8.7	11.0	16.3	21.2
CFBUS.PUR.H01.060	1.7	3.7	6.3	8.4	9.6	12.6	17.7	26.4

Conductor nominal cross section	Maximum conductor resistance at 20 °C (following DIN EN 50289-1-2)	Maximum current rating at 30 °C (following DIN VDE 0298-4)
[mm ²]	[Ω/km]	[A]
0.38	59.4	7
1.5	13	21





























chainflex® CFBUS.PUR

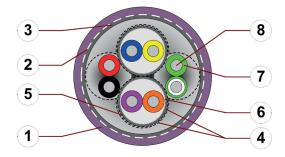


Bus cable (Class 4.3.3.1) ● For medium duty applications ● PUR outer jacket ● Shielded ● Oil resistant and coolant-resistant ● Flame retardant ● PVC and halogen-free ● Notch-resistant ● Hydrolysis and microbe-resistant

USB 3.0 CFBUS.PUR.068

Cable structure

(Electrical information please see next page)



Example image

For detailed overview please see design table

- 1. Outer jacket: Pressure extruded PUR mixture
- 2. Overall banding: Plastic fleece
- 3. Overall shield: Bending-resistant braiding made of tinned copper wires
- 4. Banding: Plastic foil
- Element shield: Bending-resistant braiding made of tinned copper wires
- 6. Shield foil: Aluminium clad plastic foil
- 7. Core insulation: Mechanically high quality TPE mixture (according to bus specification)
- 8. Conductor: Fine-wire strand in especially bending-stable version consisting of tinned copper wires



























Design table

Part No.	Core group	Colour code	Core design
CFBUS.PUR.068	2x(2xAWG28)	red/black, green/white-green	
	2x(2xAWG28)C	blue/yellow, orange/violet	

igus° chainflex° CFBUS.PUR.049

chainflex® CFBUS.PUR



Bus cable (Class 4.3.3.1) ● For medium duty applications ● PUR outer jacket ● Shielded ● Oil resistant and coolant-resistant ● Flame retardant ● PVC and halogen-free ● Notch-resistant ● Hydrolysis and microbe-resistant

USB 3.0 CFBUS.PUR.068

Electrical information

(Cable structure please see previous page)

Part No.	CFBUS.PUR.068		
Nominal voltage	50 V 300 V (following UL)		
Testing voltage (following DIN EN 50289-1-3)	500 V		
Operating capacity	STP: 60 pF/m UTP: 52 pF/m		
Nominal Velocity of Propagation (NVP)	STP: 70 % UTP: 67 %		
Characteristic wave impedance (following DIN EN 50289-1-11)	STP: 90 ± 18 Ω (1-1200 MHz)	UTP: $105 \pm 16 \Omega (1-1200 \text{ MHz})$	

Line attenuation approx. [dB/100m]

Part No.	1	625	1200
	MHz	MHz	MHz
CFBUS.PUR.068	0.4	11.5	18.0

Conductor nominal cross section	Maximum conductor resistance at 20 °C (following DIN EN 50289-1-2)	Maximum current rating at 30 °C (following DIN VDE 0298-4)
[mm ²]	[Ω/km]	[A]
AWG28	205	1

The final maximum current rating depends among other things on the ambient conditions, the type of the installation and the number of loaded cores.





























03/2022