SIEMENS

Data sheet

3RE4122-7CA11-4NF6



STARTER, 3RE41227CA114NY0, WITH MODS

product brand name	Siemens		
product designation	Non-reversing motor starter		
special product feature	Hand-Off-Auto Selector Switch		
General technical data			
weight [lb]	15 lb		
Height x Width x Depth [in]	12 × 10 × 6 in		
touch protection against electrical shock	NA for enclosed products		
installation altitude [ft] at height above sea level maximum	6 560 ft		
country of origin	Germany		
Power and control electronics			
number of poles for main current circuit	3		
type of voltage of the control supply voltage	AC		
control supply voltage			
 at AC at 50 Hz rated value 	24 V		
at AC at 60 Hz rated value	24 V		
disconnector functionality	No		
yielded mechanical performance [hp] for 3-phase AC motor			
at 200/208 V rated value	10 hp		
at 220/230 V rated value	10 hp		
• at 460/480 V rated value	20 hp		
at 575/600 V rated value	25 hp		
Contactor			
number of NO contacts for main contacts	3		
operating voltage for main current circuit at AC at 60 Hz maximum	600 V		
operating voltage at AC-3 rated value maximum	600 V		
mechanical service life (operating cycles) of the main contacts typical	30 000 000		
Auxiliary contact			
number of NC contacts for auxiliary contacts	1		
number of NO contacts for auxiliary contacts	1		
number of total auxiliary contacts maximum	8		
contact rating of auxiliary contacts of contactor according to UL	10A@600V(A600), 2.5A@600V(Q600)		
Coil			
apparent pick-up power of magnet coil at AC	79 VA		
apparent holding power of magnet coil at AC	8.5 VA		
operating range factor control supply voltage rated value of magnet coil	0.8 1.1		
ON-delay time	8 40 ms		
OFF-delay time	4 16 ms		
Overload relay			

product function						
 overload protection 	on		Yes			
 test function 			Yes			
external reset			Yes			
reset function			Manua	l, automatic and remote	(with optional accessory)	
adjustment range of the	rmal overload trip unit		23 2	28		
	of auxiliary contacts of ov		1			
number of NO contacts	of auxiliary contacts of ov	erload relay	1			
contact rating of auxiliar UL	ry contacts of overload rel	ay according to	5A@600VAC (B600), 1A@250VDC (R300)			
Enclosure			-	_		
	MA rating of the enclosur	<u> </u>	NEMA	3/3R/4/12 enclosure		
design of the housing	MA rating of the enclosur			watertight for outdoor	A SUL	
Mounting/wiring			Dust- (x watertight for outdoor t	use	
3 3			vertice	1		
mounting position			vertica			
fastening method				e mounting and installat	ion	
	ction for supply voltage lin	e-side		-type terminals		
tightening torque [lbf·in]				21 lbf·in		
type of connectable con AWG cables single or m	nductor cross-sections at li nulti-stranded	ine-side for	2x (16	12), 2x (14 8)		
temperature of the cond	ductor for supply maximun	n permissible	60 °C			
material of the conducto	or for supply		CU			
type of electrical connec	ction for load-side outgoin	g feeder	Screw-	-type terminals		
tightening torque [lbf·in]	for load-side outgoing fee	eder	18 2	1 lbf·in		
	nductor cross-sections for eeder single or multi-stran		2x (16 12), 2x (14 8)			
temperature of the cond maximum permissible	ductor for load-side outgoi	ng feeder	60 °C			
material of the conducto	or for load-side outgoing fe	eeder	CU			
type of electrical connec	ction of magnet coil		Screw-	-type terminals		
tightening torque [lbf·in]	at magnet coil		7 10) lbf·in		
type of connectable con AWG cables single or m	nductor cross-sections of r	nagnet coil for	2x (16	12), 2x (14 8)		
temperature of the cond	ductor at magnet coil maxi	mum	75 °C			
material of the conducto	or at magnet coil		CU			
type of electrical connec	ction for auxiliary contacts		Screw-	type terminals		
tightening torque [lbf·in]	at contactor for auxiliary	contacts	7 10) lbf·in		
31	nductor cross-sections at only contacts single or multi-		2x (20	16), 2x (18 14)		
temperature of the cond maximum permissible	ductor at contactor for aux	iliary contacts	75 °C			
material of the conducto	or at contactor for auxiliary	/ contacts	CU			
type of electrical connections	ction at overload relay for	auxiliary	Screw-type terminals			
tightening torque [lbf·in]	at overload relay for auxil	liary contacts	7 10) lbf-in		
type of connectable con	nductor cross-sections at ciliary contacts single or mi	overload relay	2x (20 16), 2x (18 14)			
	ductor at overload relay for		70 °C	70 °C		
·	or at overload relay for aux	xiliary contacts	CU			
Short-circuit current rati	-	, , , , , , , , , , , , , , , , , , , ,				
	or short-circuit protection of	of the main	Class	Class J		
•	uit trin		Therm	Thermal magnetic circuit breaker		
design of the short-circuit trip maximum short-circuit current breaking capacity (Icu)		Henn	mornia magnetic otrout breaket			
• at 240 V 5 kA						
● at 240 V						
● at 480 V			5 kA			
certificate of suitability Approvals Certificates			OL 608	941-4-1		
General Product Ap-						
proval	Test Certificates	other		Dangerous Good	Environment	





Further information

Industrial Controls - Product Overview (Catalogs, Brochures,...)

www.usa.siemens.com/iccatalog

Industry Mall (Online ordering system)

https://mall.industry.siemens.com/mall/en/us/Catalog/product?mlfb=3RE4122-7CA11-4NF6

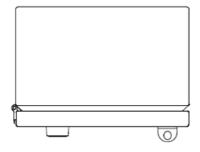
Search Datasheet in Service&Support (Manuals)

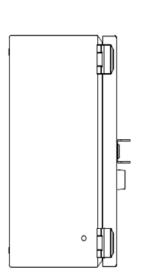
https://support.industry.siemens.com/cs/US/en/ps/3RE4122-7CA11-4NF6/man

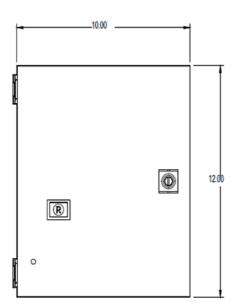
Image database (product images, 2D dimension drawings, 3D models, device circuit diagrams, EPLAN macros, ...) http://www.automation.siemens.com/bilddb/cax_de.aspx?mlfb=3RE4122-7CA11-4NF6&lang=en

Certificates/approvals

https://support.industry.siemens.com/cs/US/en/ps/3RE4122-7CA11-4NF6/certificate









6.00

last modified: 4/15/2021 ☑