SIEMENS

Data sheet

3RE4122-6CA31-1KH3



STARTER, 3RE41226CA311KY0, WITH MODS

product brand name	Siemens		
product designation	Non-reversing motor starter		
special product feature	Hand-Off-Auto Selector Switch, CPT Std Capacity 480/240:120V		
General technical data			
weight [lb]	15 lb		
Height x Width x Depth [in]	12 × 10 × 6 in		
touch protection against electrical shock	NA for enclosed products		
installation altitude [ft] at height above sea level maximum	6 560 ft		
country of origin	Germany		
Power and control electronics			
number of poles for main current circuit	3		
type of voltage of the control supply voltage	AC		
control supply voltage			
• at AC at 50 Hz rated value	110 V		
• at AC at 60 Hz rated value	120 V		
disconnector functionality	No		
yielded mechanical performance [hp] for 3-phase AC motor			
 at 200/208 V rated value 	7.5 hp		
 at 220/230 V rated value 	7.5 hp		
 at 460/480 V rated value 	15 hp		
• at 575/600 V rated value	20 hp		
Contactor			
number of NO contacts for main contacts	3		
operating voltage for main current circuit at AC at 60 Hz maximum	600 V		
operating voltage at AC-3 rated value maximum	600 V		
mechanical service life (operating cycles) of the main contacts typical	30 000 000		
Auxiliary contact			
number of NC contacts for auxiliary contacts	1		
number of NO contacts for auxiliary contacts	1		
number of total auxiliary contacts maximum	8		
contact rating of auxiliary contacts of contactor according to UL	10A@600V(A600), 2.5A@600V(Q600)		
Coil			
apparent pick-up power of magnet coil at AC	79 VA		
apparent holding power of magnet coil at AC	8.5 VA		
operating range factor control supply voltage rated value of magnet coil	0.8 1.1		
ON-delay time	8 40 ms		
OFF-delay time	4 16 ms		
Overload relay			

product function						
 overload protection 	on		Yes			
 test function 			Yes			
 external reset 			Yes			
reset function					(with optional accessory)	
adjustment range of the	rmal overload trip unit		9 1	2.5		
	of auxiliary contacts of ov		1			
number of NO contacts	of auxiliary contacts of or	verload relay	1			
contact rating of auxiliar UL	ry contacts of overload re	lay according to	5A@6	5A@600VAC (B600), 1A@250VDC (R300)		
Enclosure						
	MA rating of the enclosu	re	NEM	A 3/3R/4/12 enclosure		
design of the housing	in traing of the choiced			& watertight for outdoor u	ISP	
Mounting/wiring			Dust	a waterlight for outdoor t		
mounting position			vertic	al		
fastening method				ce mounting and installati	ion	
	ction for supply voltage lir	ne-side	-			
		ie-side	Screw-type terminals 18 21 lbf-in			
tightening torque [lbf·in]		line eide for				
AWG cables single or m	ductor cross-sections at nulti-stranded		2x (10	6 12), 2x (14 8)		
temperature of the cond	luctor for supply maximur	m permissible	60 °C			
material of the conducto	or for supply		CU			
type of electrical connect	ction for load-side outgoir	ng feeder	Screv	v-type terminals		
tightening torque [lbf·in]	for load-side outgoing fe	eder	18 21 lbf·in			
5.	ductor cross-sections for eeder single or multi-strar		2x (16 12), 2x (14 8)			
temperature of the cond maximum permissible	luctor for load-side outgo	ing feeder	60 °C			
material of the conducto	or for load-side outgoing f	eeder	CU			
type of electrical connect	ction of magnet coil		Screw-type terminals			
tightening torque [lbf·in]			7 10 lbf·in			
type of connectable con AWG cables single or m	ductor cross-sections of nulti-stranded	magnet coil for	2x (16 12), 2x (14 8)			
temperature of the conc permissible	luctor at magnet coil max	imum	75 °C			
material of the conducto	or at magnet coil		CU			
type of electrical connect	ction for auxiliary contacts	6	Screv	Screw-type terminals		
tightening torque [lbf·in]	at contactor for auxiliary	contacts	7 1	7 10 lbf·in		
	ductor cross-sections at y contacts single or multi-		2x (20	0 16), 2x (18 14)		
temperature of the cond maximum permissible	luctor at contactor for aux	kiliary contacts	75 °C			
material of the conducto	or at contactor for auxiliar	y contacts	CU	CU		
type of electrical connection at overload relay for auxiliary contacts			Screw-type terminals			
tightening torque [lbf·in] at overload relay for auxiliary contacts			7 1	7 10 lbf·in		
type of connectable conductor cross-sections at overload relay for AWG cables for auxiliary contacts single or multi-stranded			2x (20 16), 2x (18 14)			
temperature of the conductor at overload relay for auxiliary contacts maximum permissible		70 °C				
material of the conductor at overload relay for auxiliary contacts			CU	CU		
Short-circuit current rat	ing					
design of the fuse link for short-circuit protection of the main circuit required		Class J				
design of the short-circuit trip		Thermal magnetic circuit breaker				
maximum short-circuit current breaking capacity (Icu)						
			5 kA	5 kA		
• at 480 V 5 kA						
• at 600 V 5			5 kA	5 kA		
certificate of suitability			947-4-1			
Approvals Certificates						
General Product Ap- proval	Test Certificates	other		Dangerous Good	Environment	





Confirmation

Environmental Confirmations

Further information

Industrial Controls - Product Overview (Catalogs, Brochures,...)

www.usa.siemens.com/iccatalog

Industry Mall (Online ordering system)

https://mall.industry.siemens.com/mall/en/us/Catalog/product?mlfb=3RE4122-6CA31-1KH3

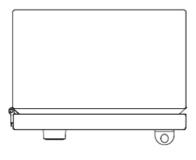
Search Datasheet in Service&Support (Manuals)

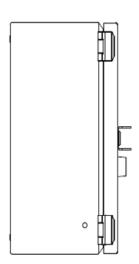
https://support.industry.siemens.com/cs/US/en/ps/3RE4122-6CA31-1KH3/man

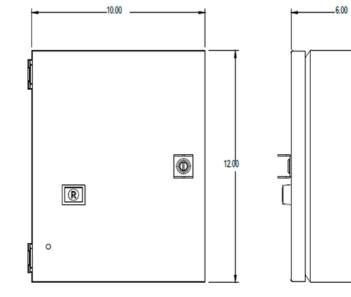
Image database (product images, 2D dimension drawings, 3D models, device circuit diagrams, EPLAN macros, ...) http://www.automation.siemens.com/bilddb/cax_de.aspx?mlfb=3RE4122-6CA31-1KH3&lang=en


Certificates/approvals

https://support.industry.siemens.com/cs/US/en/ps/3RE4122-6CA31-1KH3/certificate









last modified:

4/15/2021 🖸