SIEMENS

Data sheet

3RE4122-5CA35-4QF6



STARTER, 3RE41225CA354QY0, WITH MODS

product brand name	Siemens		
product designation	Non-reversing motor starter		
special product feature	Hand-Off-Auto Selector Switch		
General technical data			
weight [lb]	15 lb		
Height x Width x Depth [in]	12 × 10 × 6 in		
touch protection against electrical shock	NA for enclosed products		
installation altitude [ft] at height above sea level maximum	6 560 ft		
country of origin	Germany		
Power and control electronics			
number of poles for main current circuit	3		
type of voltage of the control supply voltage	AC		
control supply voltage			
 at AC at 50 Hz rated value 	110 V		
 at AC at 60 Hz rated value 	120 V		
disconnector functionality	No		
yielded mechanical performance [hp] for 3-phase AC motor			
• at 200/208 V rated value	5 hp		
• at 220/230 V rated value	5 hp		
• at 460/480 V rated value	10 hp		
• at 575/600 V rated value	15 hp		
Contactor			
number of NO contacts for main contacts	3		
operating voltage at AC-3 rated value maximum	600 V		
mechanical service life (operating cycles) of the main contacts typical	10 000 000		
Auxiliary contact			
number of NC contacts for auxiliary contacts	1		
number of NO contacts for auxiliary contacts	1		
number of total auxiliary contacts maximum	8		
contact rating of auxiliary contacts of contactor according to UL	10A@600V(A600), 2.5A@600V(Q600)		
Coil			
apparent pick-up power of magnet coil at AC	67 VA		
apparent holding power of magnet coil at AC	6.5 VA		
operating range factor control supply voltage rated value of magnet coil	0.8 1.1		
ON-delay time	9 38 ms		
OFF-delay time	4 16 ms		
Overload relay			
product function			

overload protection	Yes		
phase failure detection	Yes		
asymmetry detection	Yes		
ground fault detection	Yes		
• test function	Yes		
external reset	Yes		
reset function	Manual, automatic and remote		
trip class	CLASS 5 / 10 / 20 / 30		
adjustment range of thermal overload trip unit	6 25		
number of NC contacts of auxiliary contacts of overload relay	1		
number of NO contacts of auxiliary contacts of overload relay	1		
operational current of auxiliary contacts of overload relay			
• at AC at 600 V	5 A		
• at DC at 250 V	1 A		
contact rating of auxiliary contacts of overload relay according to UL	5A@600VAC (B600), 1A@250VDC (R300)		
insulation voltage (Ui)			
 with single-phase operation at AC rated value 	600 V		
 with multi-phase operation at AC rated value 	300 V		
Enclosure			
degree of protection NEMA rating of the enclosure	NEMA 3/3R/4/12 enclosure		
design of the housing	Dust- & watertight for outdoor use		
Mounting/wiring			
mounting position	Vertical		
fastening method	Surface mounting and installation		
type of electrical connection for supply voltage line-side	Screw-type terminals		
tightening torque [lbf·in] for supply	18 21 lbf·in		
type of connectable conductor cross-sections at line-side for	2x (16 12), 2x (14 8)		
AWG cables single or multi-stranded			
temperature of the conductor for supply maximum permissible	60 °C		
material of the conductor for supply	CU		
type of electrical connection for load-side outgoing feeder	Screw-type terminals		
tightening torque [lbf·in] for load-side outgoing feeder	18 21 lbf·in		
type of connectable conductor cross-sections for AWG cables for load-side outgoing feeder single or multi-stranded	2x (16 12), 2x (14 8)		
temperature of the conductor for load-side outgoing feeder maximum permissible	60 °C		
material of the conductor for load-side outgoing feeder	CU		
type of electrical connection of magnet coil	Screw-type terminals		
tightening torque [lbf·in] at magnet coil	7 10 lbf·in		
type of connectable conductor cross-sections of magnet coil for AWG cables single or multi-stranded	2x (20 16), 2x (18 14)		
temperature of the conductor at magnet coil maximum permissible	75 °C		
material of the conductor at magnet coil	CU		
type of electrical connection for auxiliary contacts	Screw-type terminals		
tightening torque [lbf·in] at contactor for auxiliary contacts	7 10 lbf·in		
type of connectable conductor cross-sections at contactor for AWG cables for auxiliary contacts single or multi-stranded	2x (20 16), 2x (18 14)		
temperature of the conductor at contactor for auxiliary contacts maximum permissible	75 °C		
material of the conductor at contactor for auxiliary contacts	CU		
tightening torque [lbf·in] at overload relay for auxiliary contacts	7 10 lbf·in		
type of connectable conductor cross-sections at overload relay for AWG cables for auxiliary contacts single or multi-stranded	1x (20 14), 2x (20 14)		
temperature of the conductor at overload relay for auxiliary contacts maximum permissible	75 °C		
material of the conductor at overload relay for auxiliary contacts	CU		
Short-circuit current rating			
design of the fuse link for short-circuit protection of the main circuit required	Class J		
design of the short-circuit trip	Thermal magnetic circuit breaker		
 maximum short-circuit current breaking capacity (Icu) at 240 V 	5 kA		

• at 480 V		5 kA	N		
• at 600 V			5 kA		
certificate of suitability		UL 6	- 60947-4-1		
Approvals Certificates					
General Product Approval	Test Certificates	other	Dangerous Good	Environment	
EAC	(h)	<u>Confirmation</u>	Transport Information	Environmental Con- firmations	

Industrial Controls - Product Overview (Catalogs, Brochures,...)

www.usa.siemens.com/iccatalog

Industry Mall (Online ordering system)

https://mall.industry.siemens.com/mall/en/us/Catalog/product?mlfb=3RE4122-5CA35-4QF6

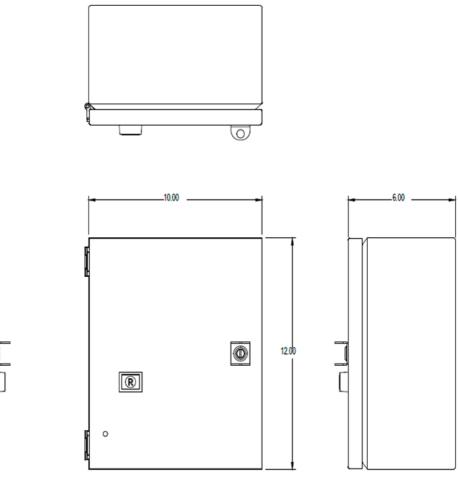
Search Datasheet in Service&Support (Manuals)

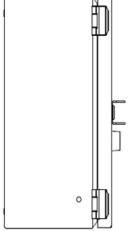
https://support.industry.siemens.com/cs/US/en/ps/3RE4122-5CA35-4QF6/man

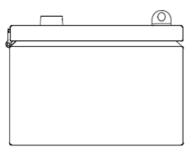
Image database (product images, 2D dimension drawings, 3D models, device circuit diagrams, EPLAN macros, ...) http://www.automation.siemens.com/bilddb/cax_de.aspx?mlfb=3RE4122-5CA35-4QF6&lang=en

Certificates/approvals

https://support.industry.siemens.com/cs/US/en/ps/3RE4122-5CA35-4QF6/certificate







last modified:

4/15/2021 🖸