SIEMENS

Data sheet

3RE4122-4CA31-4AF6



STARTER, 3RE41224CA314AY0, WITH MODS

product brand name product designation Non-reversing motor starter special product feature Hand-Off-Auto Selector Switch General technical data weight [ib] Height x Width x Depth [in] 12 x 10 x 6 in Louch protection against electrical shock Installation altitude [fit] at height above sea level maximum of origin Country Countr			
Special product feature General technical data weight [Ib] Height x Width x Depth [in] 12 x 10 x 6 in touch protection against electrical shock Installation allitude [If] at height above sea level maximum 6 550 if country of origin Country of origin Country of origin Country of origin Country of poles for main current circuit 3 type of voltage of the control supply voltage 0 at AC at 50 Hz rated value 110 V 120 V disconnector functionality No yielded mentanical performance [Ip] for 3-phase AC motor 0 at 200/208 V rated value 13 hp 14 t20/230 V rated value 15 t5 hp 16 t3 575/600 V rated value 10 hp Contactor number of NO contacts for main contacts operating voltage for main current circuit at AC at 60 Hz maximum perfort NO contacts for auxiliary contacts number of NO	product brand name	Siemens	
weight [ib] 15 ib Height x Width x Depth [in] 12 x 10 x 6 in touch protection against electrical shock NA for enclosed products installation altitude (fig at height above sea level maximum 6 550 ft country of origin Germany Power and control electronics number of poles for main current circuit 3 type of voltage of the control supply voltage AC control supply voltage • at AC at 50 Hz rated value 110 V • at AC at 60 Hz rated value 120 V disconnector functionality No yielded mechanical performance [hp] for 3-phase AC motor • at 200/208 V rated value 3 hp • at 460/480 V rated value 7.5 hp • at 575/600 V rated value 10 hp • at 575/600 V rated value 7.5 hp • at 575/600 V rated value 800 V contacts for main current circuit at AC at 60 Hz maximum operating voltage for main current circuit at AC at 60 Hz maximum operating voltage at AC-3 rated value maximum 600 V mechanical service life (operating cycles) of the main contacts 51 number of NO contacts for auxiliary contacts 11 number of NO contacts for auxiliary contacts 12 number of NO contacts for auxiliary contacts 12 number of NO contacts for auxiliary contacts 13 number of NO contacts for auxiliary contacts 14 numbe	product designation	Non-reversing motor starter	
weight [ib] Height x Width x Depth [in] 12 x 10 x 6 in 13 x 10 x 6 in 14 x 10 x 6 in 15 x 10 x 10 x 10 x 6 in 15 x 10 x	special product feature	Hand-Off-Auto Selector Switch	
Height X Width x Depth [in] 12 × 10 × 6 in touch protection against electrical shock NA for enclosed products Installation altitude [ft] at height above sea level maximum 6560 ft Germany Power and control electronics Installation altitude [ft] at height above sea level maximum Gemany Power and control electronics Installation I	General technical data		
touch protection against electrical shock installation altitude (II) at height above sea level maximum country of origin Germany Power and control electronics number of poles for main current circuit 3 type of voltage of the control supply voltage • at AC at 50 Hz rated value 110 V • at AC at 50 Hz rated value 120 V disconnector functionality yielded mechanical performance [hp] for 3-phase AC motor • at 200/208 V rated value 3 hp • at 220/230 V rated value • at 200/208 V rated value 10 hp • at 575/600 V rated value 10 hp Contactor number of NO contacts for main contacts operating voltage for main current circuit at AC at 60 Hz maximum operating voltage at AC-3 rated value maximum mechanical service life (operating cycles) of the main contacts typical Auxiliary contact number of NO contacts for auxiliary contacts 1 number of NO contacts for auxiliary contacts 2 number of NO contacts for auxiliary contacts 3 number of NO contacts for auxiliary contacts 2 number of NO contacts for auxiliary contacts 3 number of NO contacts for auxiliary contacts 3 number of NO contacts for auxiliary contacts 4 number of NO contacts for auxiliary contacts 5 number of NO contacts for auxiliary contacts 6 NO contacts for auxiliary contacts 7 NO contacts for auxiliary contacts 9 NO contact auxiliary contacts maximum 10 NO contacts for auxiliary contacts maximum 20 NO contact for auxiliary contacts of contactor according to UL Coil apparent pick-up power of magnet coil at AC 6 S VA 6 S	weight [lb]	15 lb	
Installation altitude [ft] at height above sea level maximum 6 550 ft country of origin Germany Power and control electronics number of poles for main current circuit 3 type of voltage of the control supply voltage AC control supply voltage • at AC at 50 Hz rated value 110 V • at AC at 60 Hz rated value 120 V disconnector functionality No yielded mechanical performance [hp] for 3-phase AC motor • at 200/208 V rated value 3 hp • at 250/230 V rated value 3 hp • at 460/480 V rated value 10 hp • at 575/600 V rated value 10 hp contactor number of NO contacts for main contacts 3 operating voltage for main current circuit at AC at 60 Hz maximum operating voltage at AC-3 rated value maximum 600 V mechanical service life (operating cycles) of the main contacts typical Auxiliary contact number of NC contacts for auxiliary contacts 1 number of NC contacts for auxiliary contacts 0 number of NC contacts for auxiliary contacts 1 number of NC contacts for auxiliary cont	Height x Width x Depth [in]	12 × 10 × 6 in	
Country of origin Germany Power and control electronics Inumber of poles for main current circuit Itype of voltage of the control supply voltage • at AC at 50 Hz rated value • at AC at 60 Hz rated value idisconnector functionality No yielded mechanical performance [hp] for 3-phase AC motor • at 2200/230 V rated value • at 2200/230 V rated value • at 460/480 V rated value • at 460/480 V rated value • at 575/600 V rated value • on the forman current circuit at AC at 60 Hz maximum operating voltage at AC-3 rated value maximum 600 V mechanical service life (operating cycles) of the main contacts typical Auxiliary contact number of NC contacts for auxiliary contacts 1 number of NC contacts for auxilia	touch protection against electrical shock	NA for enclosed products	
Power and control electronics number of poles for main current circuit type of voltage of the control supply voltage • at AC at 50 Hz rated value • at AC at 50 Hz rated value • at AC at 50 Hz rated value 120 V disconnector functionality yielded mechanical performance [hp] for 3-phase AC motor • at 200/208 V rated value • at 220/230 V rated value • at 220/230 V rated value • at 257/5600 V rated value • at 460/480 V rated value • at 575/5600 V rated value • at 600 V number of NC contacts for main contacts operating voltage for main current circuit at AC at 60 Hz maximum operating voltage for main current circuit at AC at 60 Hz maximum operating voltage if (operating cycles) of the main contacts typical Auxiliary contact number of NC contacts for auxiliary contacts 1 number of NC contacts	installation altitude [ft] at height above sea level maximum	6 560 ft	
number of poles for main current circuit type of voltage of the control supply voltage control supply voltage at AC at 50 Hz rated value 110 V at AC at 60 Hz rated value 120 V disconnector functionality yielded mechanical performance [hp] for 3-phase AC motor at 200/208 V rated value 3 hp at 220/230 V rated value 3 hp at 220/230 V rated value 5 to 575/600 V rated value 7.5 hp at 575/600 V rated value 7.5 hp at 575/600 V rated value 8 operating voltage for main current circuit at AC at 60 Hz maximum operating voltage at AC-3 rated value maximum mechanical service life (operating cycles) of the main contacts typical Auxiliary contact number of NC contacts for auxiliary contacts 1 number of NC contacts for auxiliary contacts 2 number of NC contacts for auxiliary contacts 3 number of NC contacts for auxiliary contacts 4 number of NC contacts for auxiliary contacts 5 number of NC contacts for auxiliary contacts 6 NC AC apparent pick-up power of magnet coil at AC 6 NC Ac apparent holding power of magnet coil at AC 6 NC Ac apparent holding power of magnet coil at AC 6 NC Ac apparent holding power of magnet coil at AC 6 NC Ac apparent holding power of magnet coil at AC 6 NC Ac apparent holding power of magnet coil at AC 6 NC Ac apparent holding power of magnet coil at AC 6 NC Ac apparent holding power of magnet coil at AC 6 NC Ac apparent holding power of magnet coil at AC 6 NC Ac apparent holding power of magnet coil at AC 6 NC Ac apparent holding power of magnet coil at AC 6 NC Ac apparent holding power of magnet coil at AC 6 NC Ac apparent holding power of magnet coil at AC 6 NC Ac ac ac ac ac ac ac	country of origin	Germany	
type of voltage of the control supply voltage • at AC at 50 Hz rated value • at 200/208 V rated value • at 250/208 V rated value • at 250/208 V rated value • at 575/600 V rated value • at 480/480 V rated value • at 575/600 V rated value • at 480/480 V rated value • at 280/480 V rated value •	Power and control electronics		
control supply voltage at AC at 50 Hz rated value 110 V at AC at 60 Hz rated value 120 V disconnector functionality yielded mechanical performance [hp] for 3-phase AC motor at 200/208 V rated value 3 hp at 220/230 V rated value 3 hp at 575/600 V rated value 7.5 hp at 575/600 V rated value 10 hp Contactor number of NO contacts for main contacts operating voltage for main current circuit at AC at 60 Hz maximum operating voltage at AC-3 rated value maximum operating voltage if (operating cycles) of the main contacts typical Auxiliary contact number of NO contacts for auxiliary contacts 1 number of NO contacts for auxiliary contacts 1 number of total auxiliary contacts maximum 8 contact rating of auxiliary contacts for	number of poles for main current circuit	3	
at AC at 50 Hz rated value at AC at 60 Hz rated value 120 V disconnector functionality yielded mechanical performance [hp] for 3-phase AC motor at 200/208 V rated value at 220/230 V rated value at 460/480 V rated value at 575/600 V rated value to hoperating voltage for main contacts operating voltage at AC-3 rated value maximum operating voltage at AC-3 rated value maximum operating voltage life (operating cycles) of the main contacts typical Auxiliary contacts for auxiliary contacts number of NO contacts for auxiliary contacts 1 number of Idal auxiliary contacts 1 number of gravillary contacts maximum 8 contact rating of auxiliary contacts of contactor according to UL Coil apparent pick-up power of magnet coil at AC operating range factor control supply voltage rated value of magnet coil ON-delay time 9 38 ms OFF-delay time 110 V 120 V 130 V 140 V 150 V 1	type of voltage of the control supply voltage	AC	
at AC at 60 Hz rated value disconnector functionality yielded mechanical performance [hp] for 3-phase AC motor at 200/208 V rated value at 220/230 V rated value at 460/480 V rated value at 575/600 V rated value 10 hp Contactor number of NO contacts for main contacts operating voltage at AC-3 rated value maximum operating voltage at AC-3 rated value maximum operating voltage at AC-3 rated value maximum operating voltage service life (operating cycles) of the main contacts typical Auxillary contact number of NO contacts for auxilliary contacts number of NO contacts for auxilliary contacts number of total auxiliary contacts for auxiliary contacts of total auxiliary contacts of total auxiliary contacts of total auxiliary contacts of total auxiliary contacts of apparent pick-up power of magnet coil at AC operating range factor control supply voltage rated value of magnet coil ON-delay time 9 38 ms 100 V 10	control supply voltage		
disconnector functionality yielded mechanical performance [hp] for 3-phase AC motor • at 200/208 V rated value • at 220/230 V rated value • at 460/480 V rated value • at 460/480 V rated value • at 575/600 V rated value 10 hp Contactor number of NO contacts for main contacts operating voltage for main current circuit at AC at 60 Hz maximum operating voltage at AC-3 rated value maximum mechanical service life (operating cycles) of the main contacts typical Auxiliary contact number of NO contacts for auxiliary contacts 1 number of total auxiliary contacts maximum 8 contact rating of auxiliary contacts of contactor according to UL Coil apparent pick-up power of magnet coil at AC operating range factor control supply voltage rated value of magnet coil ON-delay time 0 FF-delay time No 3 hp 3 hp 3 hp 4 hp 4 16 ms	 at AC at 50 Hz rated value 	110 V	
yielded mechanical performance [hp] for 3-phase AC motor • at 200/208 V rated value • at 220/230 V rated value • at 220/230 V rated value • at 460/480 V rated value • at 55/600 V rated value • at 575/600 V rated value 10 hp Contactor number of NO contacts for main contacts operating voltage for main current circuit at AC at 60 Hz maximum operating voltage at AC-3 rated value maximum activate life (operating cycles) of the main contacts typical Auxiliary contact number of NC contacts for auxiliary contacts 1 number of NO contacts for auxiliary contacts 1 number of total auxiliary contacts maximum 8 contact rating of auxiliary contacts of contactor according to UL Coil apparent pick-up power of magnet coil at AC apparent holding power of magnet coil at AC operating range factor control supply voltage rated value of magnet coil ON-delay time 9 38 ms OFF-delay time 4 16 ms	at AC at 60 Hz rated value	120 V	
at 200/208 V rated value at 220/230 V rated value at 460/480 V rated value at 675/600 V rated value 7.5 hp at 575/600 V rated value 10 hp Contactor number of NO contacts for main current circuit at AC at 60 Hz maximum operating voltage at AC-3 rated value maximum Maxiliary contact number of NC contacts for auxiliary contacts number of NC contacts for auxiliary contacts 1 number of NO contacts for auxiliary contacts 1 number of total auxiliary contacts maximum 8 contact rating of auxiliary contacts of contactor according to UL Coll apparent pick-up power of magnet coil at AC apparent holding power of magnet coil at AC operating range factor control supply voltage rated value of magnet coil ON-delay time 9 38 ms OFF-delay time 4 16 ms	disconnector functionality	No	
at 220/230 V rated value at 460/480 V rated value at 575/600 V rated value Tontactor number of NO contacts for main contacts operating voltage for main current circuit at AC at 60 Hz maximum operating voltage at AC-3 rated value maximum operating voltage at AC-3 rated value maximum operating voltage at AC-3 rated value maximum Maxiliary contact number of NC contacts for auxiliary contacts number of NC contacts for auxiliary contacts 1 number of NO contacts for auxiliary contacts 1 number of total auxiliary contacts maximum 8 contact rating of auxiliary contacts of contactor according to UL Coil apparent pick-up power of magnet coil at AC apparent holding power of magnet coil at AC operating range factor control supply voltage rated value of magnet coil ON-delay time 9 38 ms OFF-delay time 4 16 ms	yielded mechanical performance [hp] for 3-phase AC motor		
at 460/480 V rated value at 575/600 V rated value To hp at 575/600 V rated value To hp Contactor number of NO contacts for main contacts operating voltage for main current circuit at AC at 60 Hz maximum operating voltage at AC-3 rated value maximum auxiliary contact number of NC contacts for auxiliary contacts 1 number of NO contacts for auxiliary contacts 1 number of total auxiliary contacts maximum 8 contact rating of auxiliary contacts of contactor according to UL Coil apparent pick-up power of magnet coil at AC operating range factor control supply voltage rated value of magnet coil ON-delay time 9 38 ms OFF-delay time 4 16 ms	at 200/208 V rated value	3 hp	
• at 575/600 V rated value 10 hp Contactor number of NO contacts for main contacts 3 operating voltage for main current circuit at AC at 60 Hz 600 V	at 220/230 V rated value	3 hp	
number of NO contacts for main contacts operating voltage for main current circuit at AC at 60 Hz maximum operating voltage at AC-3 rated value maximum mechanical service life (operating cycles) of the main contacts typical Auxiliary contact number of NC contacts for auxiliary contacts number of NO contacts for auxiliary contacts 1 number of total auxiliary contacts maximum contact rating of auxiliary contacts of contactor according to UL Coil apparent pick-up power of magnet coil at AC apparent holding power of magnet coil at AC operating range factor control supply voltage rated value of magnet coil ON-delay time 9 38 ms OFF-delay time 4 16 ms	• at 460/480 V rated value	7.5 hp	
number of NO contacts for main contacts operating voltage for main current circuit at AC at 60 Hz maximum operating voltage at AC-3 rated value maximum mechanical service life (operating cycles) of the main contacts typical Auxiliary contact number of NC contacts for auxiliary contacts number of NC contacts for auxiliary contacts number of total auxiliary contacts maximum contact rating of auxiliary contacts of contactor according to UL Dolument pick-up power of magnet coil at AC apparent holding power of magnet coil at AC operating range factor control supply voltage rated value of magnet coil ON-delay time OFF-delay time 3 000 00 1	at 575/600 V rated value	10 hp	
operating voltage for main current circuit at AC at 60 Hz maximum operating voltage at AC-3 rated value maximum 600 V mechanical service life (operating cycles) of the main contacts typical Auxiliary contact number of NC contacts for auxiliary contacts number of NO contacts for auxiliary contacts number of total auxiliary contacts maximum contact rating of auxiliary contacts of contactor according to UL Coil apparent pick-up power of magnet coil at AC apparent holding power of magnet coil at AC operating range factor control supply voltage rated value of magnet coil ON-delay time OFF-delay time 600 V 30 000 000 100 100 100 100 100 1	Contactor		
maximum operating voltage at AC-3 rated value maximum 600 V mechanical service life (operating cycles) of the main contacts typical Auxiliary contact number of NC contacts for auxiliary contacts 1 number of NO contacts for auxiliary contacts 1 number of total auxiliary contacts maximum 8 contact rating of auxiliary contacts of contactor according to UL Apparent pick-up power of magnet coil at AC apparent holding power of magnet coil at AC operating range factor control supply voltage rated value of magnet coil ON-delay time OFF-delay time 600 V 30 000 000 10 10 10 10 10 10 10 10 10 10 10 10	number of NO contacts for main contacts	3	
mechanical service life (operating cycles) of the main contacts typical Auxiliary contact number of NC contacts for auxiliary contacts number of NO contacts for auxiliary contacts number of total auxiliary contacts maximum contact rating of auxiliary contacts of contactor according to UL 10A@600V(A600), 2.5A@600V(Q600) Coil apparent pick-up power of magnet coil at AC apparent holding power of magnet coil at AC operating range factor control supply voltage rated value of magnet coil ON-delay time 9 38 ms OFF-delay time 4 16 ms		600 V	
Auxiliary contact number of NC contacts for auxiliary contacts number of NO contacts for auxiliary contacts number of total auxiliary contacts maximum contact rating of auxiliary contacts of contactor according to UL Coil apparent pick-up power of magnet coil at AC apparent holding power of magnet coil at AC operating range factor control supply voltage rated value of magnet coil ON-delay time 9 38 ms OFF-delay time 4 16 ms	operating voltage at AC-3 rated value maximum	600 V	
number of NC contacts for auxiliary contacts number of NO contacts for auxiliary contacts number of total auxiliary contacts maximum contact rating of auxiliary contacts of contactor according to UL 10A@600V(A600), 2.5A@600V(Q600) Coil apparent pick-up power of magnet coil at AC apparent holding power of magnet coil at AC operating range factor control supply voltage rated value of magnet coil ON-delay time 9 38 ms OFF-delay time 4 16 ms		30 000 000	
number of NO contacts for auxiliary contacts number of total auxiliary contacts maximum contact rating of auxiliary contacts of contactor according to UL apparent pick-up power of magnet coil at AC apparent holding power of magnet coil at AC operating range factor control supply voltage rated value of magnet coil ON-delay time 9 38 ms OFF-delay time 4 16 ms	Auxiliary contact		
number of total auxiliary contacts maximum contact rating of auxiliary contacts of contactor according to UL 10A@600V(A600), 2.5A@600V(Q600) Coil apparent pick-up power of magnet coil at AC apparent holding power of magnet coil at AC operating range factor control supply voltage rated value of magnet coil ON-delay time 9 38 ms OFF-delay time 4 16 ms	number of NC contacts for auxiliary contacts	1	
contact rating of auxiliary contacts of contactor according to UL Coil apparent pick-up power of magnet coil at AC apparent holding power of magnet coil at AC operating range factor control supply voltage rated value of magnet coil ON-delay time OFF-delay time 10A@600V(A600), 2.5A@600V(Q600) 67 VA 6.5 VA 0.8 1.1 9 38 ms OFF-delay time 4 16 ms	number of NO contacts for auxiliary contacts	1	
apparent pick-up power of magnet coil at AC apparent holding power of magnet coil at AC operating range factor control supply voltage rated value of magnet coil ON-delay time 9 38 ms OFF-delay time 4 16 ms	number of total auxiliary contacts maximum	8	
apparent pick-up power of magnet coil at AC apparent holding power of magnet coil at AC operating range factor control supply voltage rated value of magnet coil ON-delay time 9 38 ms OFF-delay time 4 16 ms	contact rating of auxiliary contacts of contactor according to UL	10A@600V(A600), 2.5A@600V(Q600)	
apparent holding power of magnet coil at AC operating range factor control supply voltage rated value of magnet coil ON-delay time OFF-delay time 4 16 ms	Coil		
operating range factor control supply voltage rated value of magnet coil ON-delay time 9 38 ms OFF-delay time 4 16 ms	apparent pick-up power of magnet coil at AC	67 VA	
magnet coil ON-delay time 9 38 ms OFF-delay time 4 16 ms	apparent holding power of magnet coil at AC	6.5 VA	
OFF-delay time 4 16 ms		0.8 1.1	
,	ON-delay time	9 38 ms	
Overload relay	OFF-delay time	4 16 ms	
	Overload relay		

and the firm of the	
product function	Voo
overload protection toot function	Yes Yes
test function external reset	Yes
reset function	
	Manual, automatic and remote (with optional accessory)
adjustment range of thermal overload trip unit	11 16
number of NC contacts of auxiliary contacts of overload relay	1
number of NO contacts of auxiliary contacts of overload relay	
contact rating of auxiliary contacts of overload relay according to UL	5A@600VAC (B600), 1A@250VDC (R300)
Enclosure	
degree of protection NEMA rating of the enclosure	NEMA 3/3R/4/12 enclosure
design of the housing	Dust- & watertight for outdoor use
Mounting/wiring	
mounting position	vertical
fastening method	Surface mounting and installation
type of electrical connection for supply voltage line-side	Screw-type terminals
tightening torque [lbf-in] for supply	18 21 lbf·in
type of connectable conductor cross-sections at line-side for AWG cables single or multi-stranded	2x (16 12), 2x (14 8)
temperature of the conductor for supply maximum permissible	00 °C
material of the conductor for supply	CU
type of electrical connection for load-side outgoing feeder	Screw-type terminals
tightening torque [lbf·in] for load-side outgoing feeder	18 21 lbf-in
type of connectable conductor cross-sections for AWG cables for load-side outgoing feeder single or multi-stranded	2x (16 12), 2x (14 8)
temperature of the conductor for load-side outgoing feeder maximum permissible	60 °C
material of the conductor for load-side outgoing feeder	CU
type of electrical connection of magnet coil	Screw-type terminals
tightening torque [lbf-in] at magnet coil	7 10 lbf·in
type of connectable conductor cross-sections of magnet coil for AWG cables single or multi-stranded	2x (16 12), 2x (14 8)
temperature of the conductor at magnet coil maximum permissible	75 °C
material of the conductor at magnet coil	CU
type of electrical connection for auxiliary contacts	Screw-type terminals
tightening torque [lbf·in] at contactor for auxiliary contacts	7 10 lbf-in
type of connectable conductor cross-sections at contactor for AWG cables for auxiliary contacts single or multi-stranded	2x (20 16), 2x (18 14)
temperature of the conductor at contactor for auxiliary contacts maximum permissible	75 °C
material of the conductor at contactor for auxiliary contacts	CU
type of electrical connection at overload relay for auxiliary contacts	Screw-type terminals
tightening torque [lbf-in] at overload relay for auxiliary contacts	7 10 lbf-in
type of connectable conductor cross-sections at overload relay for AWG cables for auxiliary contacts single or multi-stranded	2x (20 16), 2x (18 14)
temperature of the conductor at overload relay for auxiliary contacts maximum permissible	70 °C
material of the conductor at overload relay for auxiliary contacts	CU
Short-circuit current rating	
design of the fuse link for short-circuit protection of the main circuit required	Class J
design of the short-circuit trip	Thermal magnetic circuit breaker
maximum short-circuit current breaking capacity (Icu)	
• at 240 V	5 kA
• at 480 V	5 kA
• at 600 V	5 kA
certificate of suitability	UL 60947-4-1
Approvals Certificates	
General Product Approval Test Certificates other	Dangerous Good Environment





Further information

Industrial Controls - Product Overview (Catalogs, Brochures,...)

www.usa.siemens.com/iccatalog

Industry Mall (Online ordering system)

https://mall.industry.siemens.com/mall/en/us/Catalog/product?mlfb=3RE4122-4CA31-4AF6

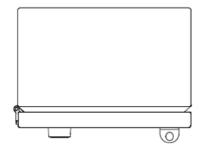
Search Datasheet in Service&Support (Manuals)

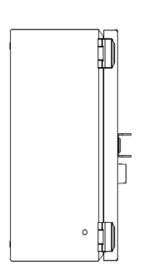
https://support.industry.siemens.com/cs/US/en/ps/3RE4122-4CA31-4AF6/man

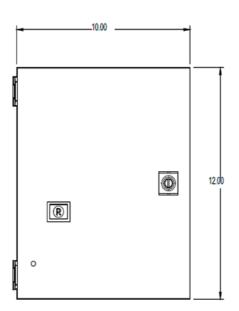
Image database (product images, 2D dimension drawings, 3D models, device circuit diagrams, EPLAN macros, ...) http://www.automation.siemens.com/bilddb/cax_de.aspx?mlfb=3RE4122-4CA31-4AF6&lang=en

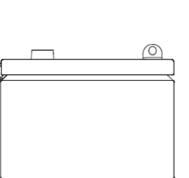
Certificates/approvals

https://support.industry.siemens.com/cs/US/en/ps/3RE4122-4CA31-4AF6/certificate









6.00

last modified: 4/15/2021 ☑