SIEMENS

Data sheet

3RE4122-3CA31-4NB0



STARTER, 3RE41223CA314NB0, WITH MODS

product designation special product feature Start-Stop Push Buttons General technical data weight [Ib] Height X Width X Depth [In] 12 × 10 × 6 in touch protection against electrical shock Installation altitude [fit] at height above sea level maximum of 560 ft country of origin Cermany Power and control electronics Inumber of poles for main current circuit set at 50 ktz rated value 110 V 11				
Special product feature General technical data weight [Ib] Height x Width x Depth [in] 12 x 10 x 6 in 13 x 10 x 6 in 14 x 10 x 6 in 15 x 10 x 6 in 15 x 10 x	product brand name	Siemens		
weight [Ib] 15 lb	product designation	Non-reversing motor starter		
weight [ib] Height x Width x Depth [in] 12 x 10 x 6 in 13 x 10 x 6 in 14 x 10 x 6 in 15 x 10 x 10 x 10 x 6 in 15 x 10 x 10 x 10 x 6 in 15 x 10 x 10 x 10 x 6 in 15 x 10 x 10 x 10 x 10 x 6 in 15 x 10 x	special product feature	Start-Stop Push Buttons		
Height x Wirdth x Depth [in] 12 × 10 × 6 in touch protection against electrical shock NA for enclosed products installation altitude [ft] at height above sea level maximum 6 560 ft country of origin Germany Power and control electronics number of poles for main current circuit 1/10 of voltage of the control supply voltage AC control supply voltage 4 AC control supply voltage 6 AC control supply voltage 7 AC control supply voltage 7 AC control supply voltage 8 AC control supply voltage 8 AC control supply voltage 9 AC control supply voltage rated value of magnet coil at AC control supply voltage rated value of magnet coil at AC control supply voltage rated value of magnet coil at AC control s	General technical data			
touch protection against electrical shock installation altitude (II) at height above sea level maximum country of origin Power and control electronics number of poles for main current circuit 3 type of voltage of the control supply voltage • at AC at 50 Hz rated value 110 V • at AC at 50 Hz rated value 120 V disconnector functionality yielded mechanical performance [hp] for 3-phase AC motor • at 200/208 V rated value 2 hp • at 220/230 V rated value 3 hp • at 250/230 V rated value 5 hp • at 575/600 V rated value 7 to hp at 575/600 V rated value 7 to hp and to Contacts for main contacts operating voltage at AC-3 rated value maximum mechanical service life (operating cycles) of the main contacts typical Auxiliary contact number of NO contacts for auxiliary contacts 1 number of NO contacts for auxiliary contacts 2 number of NO contacts for auxiliary contacts 3 number of NO contacts for auxiliary contacts 2 number of NO contacts for auxiliary contacts 3 number of NO contacts for auxiliary contacts 3 number of NO contacts for auxiliary contacts 3 number of NO contacts for auxiliary contacts 4 number of NO contacts for auxiliary contacts 5 number of NO contacts for auxiliary contact 6 NO contacts for auxiliary contacts 6 NO contacts for auxiliary contacts 7 NO contacts for auxiliary contacts 9 NO contacts for auxiliary contacts 1 number of NO contacts for auxiliary cont	weight [lb]	15 lb		
installation altitude [ft] at height above sea level maximum 6 560 ft country of origin Germany Power and control electronics number of poles for main current circuit 3 type of voltage of the control supply voltage AC control supply voltage • at AC at 50 Hz rated value 110 V • at AC at 60 Hz rated value 120 V disconnector functionality No yielded mechanical performance [hp] for 3-phase AC motor • at 200/208 V rated value 2 hp • at 250/230 V rated value 3 hp • at 460/480 V rated value 5 hp • at 575/600 V rated value 7,5 hp Contactor number of NO contacts for main contacts operating voltage for main current circuit at AC at 60 Hz maximum operating voltage at AC-3 rated value maximum 600 V mechanical service life (operating cycles) of the main contacts typical Auxiliary contact number of NC contacts for auxiliary contacts 1 number of total auxiliary contacts of contactor according to UL Coil apparent pick-up power of magnet coil at AC 67 VA apparent holding power of magnet coil at AC 6.5 VA operating range factor control supply voltage rated value of magnet coil ON-delay time 9 38 ms OFF-delay time 4 16 ms	Height x Width x Depth [in]	12 × 10 × 6 in		
Country of origin Germany Power and control electronics Inumber of poles for main current circuit Itype of voltage of the control supply voltage • at AC at 50 Hz rated value • at AC at 60 Hz rated value • at 200/208 V rated value • at 2200/230 V rated value • at 2200/230 V rated value • at 460/480 V rated value • at 375/500 V rated value • at 575/500 V rated value • at 375/500 V rated value • at 385/500 V rated value • at 200/200 V rated value • at 20	touch protection against electrical shock	NA for enclosed products		
number of poles for main current circuit 3 type of voltage of the control supply voltage • at AC at 50 Hz rated value 120 V disconnector functionality yielded mechanical performance [hp] for 3-phase AC motor • at 200/208 V rated value • at 220/230 V rated value • at 220/230 V rated value • at 460/480 V rated value • at 460/480 V rated value • at 475/600 V rated value • at 575/600 V rated value • at 600 V number of NC contacts for main current circuit at AC at 60 Hz maximum operating voltage for main current circuit at AC at 60 Hz maximum operating voltage at AC-3 rated value maximum mechanical service life (operating cycles) of the main contacts typical Auxiliary contact number of NC contacts for auxiliary contacts 1 number of NC contacts for auxiliary contacts 1 number of NO contac	installation altitude [ft] at height above sea level maximum	6 560 ft		
number of poles for main current circuit type of voltage of the control supply voltage control supply voltage at AC at 50 Hz rated value 110 V at AC at 60 Hz rated value 120 V disconnector functionality yielded mechanical performance [hp] for 3-phase AC motor at 200/208 V rated value 2 hp at 220/230 V rated value 3 hp at 575/600 V rated value 5 hp contactor number of NO contacts for main current circuit at AC at 60 Hz maximum operating voltage at AC-3 rated value maximum mechanical service life (operating cycles) of the main contacts typical Auxiliary contact number of NO contacts for auxiliary contacts 1 number of NO contacts for auxiliary contacts 2 number of NO contacts for auxiliary contacts 1 number of NO contacts for auxiliary contacts 1 number of NO contacts for auxiliary contacts 2 number of NO contacts for auxiliary contacts 3 number of NO contacts for auxiliary contacts 1 number of NO contacts for auxiliary contacts 2 number of NO contacts for auxiliary contacts 3 number of NO contacts for auxiliary contacts 4 number of NO contacts for auxiliary contacts 5 number of NO contacts for auxiliary contacts 6 of VA 6 operating range factor control supply voltage rated value of magnet coil 0 N-delay time 9 38 ms 0 OFF-delay time 4 16 ms	country of origin	Germany		
type of voltage of the control supply voltage at AC at 50 Hz rated value 110 V at AC at 50 Hz rated value 120 V disconnector functionality yielded mechanical performance [hp] for 3-phase AC motor at 200/208 V rated value 2 hp at 220/230 V rated value 5 hp at 450/480 V rated value 5 hp at 575/600 V rated value 5 hp operating voltage for main contacts operating voltage for main current circuit at AC at 60 Hz maximum operating voltage for main current circuit at AC at 60 Hz maximum operating voltage at AC-3 rated value maximum 8 unumber of NC contacts for auxiliary contacts 1 number of NO contacts for auxiliary contacts 1 number of NO contacts for auxiliary contacts 1 1 10A@600V(A600), 2.5A@600V(Q600) Coil apparent pick-up power of magnet coil at AC apparent pick-up power of magnet coil at AC operating range factor control supply voltage rated value of magnet coil ON-delay time 9 38 ms OFF-delay time	Power and control electronics			
control supply voltage at AC at 50 Hz rated value 110 V at AC at 60 Hz rated value 120 V disconnector functionality yielded mechanical performance [hp] for 3-phase AC motor at 200/208 V rated value 2 hp at 220/230 V rated value 2 hp at 60/480 V rated value 5 hp at 575/600 V rated value 7.5 hp Contactor number of NO contacts for main contacts operating voltage for main current circuit at AC at 60 Hz maximum operating voltage at AC-3 rated value maximum foot of NO contacts for auxiliary contacts number of NO contacts for auxiliary contacts 1 number of NO contacts for auxiliary contacts 1 number of NO contacts for auxiliary contacts 1 number of total auxiliary contacts 1 number of total auxiliary contacts maximum 8 contact rating of auxiliary contacts maximum 8 contact rating of auxiliary contacts of contactor according to UL Coil apparent pick-up power of magnet coil at AC apparent holding power of magnet coil at AC operating range factor control supply voltage rated value of magnet oil ON-delay time 9 38 ms OFF-delay time	number of poles for main current circuit	3		
at AC at 50 Hz rated value at AC at 60 Hz rated value 120 V disconnector functionality yielded mechanical performance [hp] for 3-phase AC motor at 200/208 V rated value at 220/230 V rated value at 220/230 V rated value at 575/600 V rated value at 575/600 V rated value 7.5 hp Contactor number of NO contacts for main contacts operating voltage for main current circuit at AC at 60 Hz maximum operating voltage at AC-3 rated value maximum operating voltage service life (operating cycles) of the main contacts typical Auxiliary contacts for auxiliary contacts number of NO contacts for auxiliary contacts 1 number of NO contacts for auxiliary contacts 1 number of NO contacts for auxiliary contacts 1 number of total auxiliary contacts maximum 8 contact rating of auxiliary contacts of contactor according to UL Coil apparent pick-up power of magnet coil at AC operating range factor control supply voltage rated value of magnet coil ON-delay time 9 38 ms OFF-delay time 110 V 120 Pp 2 hp 3 hp 4 16 ms	type of voltage of the control supply voltage	AC		
at AC at 60 Hz rated value disconnector functionality yielded mechanical performance [hp] for 3-phase AC motor at 200/208 V rated value at 220/230 V rated value at 460/480 V rated value at 5 hp at 575/600 V rated value 5 hp 7.5 hp Contactor number of NO contacts for main contacts operating voltage at AC-3 rated value maximum operating voltage at AC-3 rated value maximum mechanical service life (operating cycles) of the main contacts number of NC contacts for auxiliary contacts number of total auxiliary contacts maximum accontact rating of auxiliary contacts of contactors contactors according to UL Coil apparent holding power of magnet coil at AC operating range factor control supply voltage rated value of magnet coil ON-delay time 9 38 ms OFF-delay time 1 0 No	control supply voltage			
disconnector functionality yielded mechanical performance [hp] for 3-phase AC motor • at 200/208 V rated value • at 220/230 V rated value • at 460/480 V rated value • at 460/480 V rated value • at 675/600 V rated value 7.5 hp Contactor number of NO contacts for main contacts operating voltage for main current circuit at AC at 60 Hz maximum operating voltage at AC-3 rated value maximum operating voltage at AC-3 rated value maximum operating voltage at AC-3 rated value maximum mechanical service life (operating cycles) of the main contacts typical Auxiliary contact number of NC contacts for auxiliary contacts 1 number of NC contacts for auxiliary contacts 1 number of total auxiliary contacts maximum 8 contact rating of auxiliary contacts of contactor according to UL Coil apparent pick-up power of magnet coil at AC operating range factor control supply voltage rated value of magnet coil ON-delay time 9 38 ms OFF-delay time 4 16 ms	 at AC at 50 Hz rated value 	110 V		
yielded mechanical performance [hp] for 3-phase AC motor • at 200/208 V rated value • at 220/230 V rated value • at 220/230 V rated value • at 460/480 V rated value • at 55/600 V rated value • at 575/600 V rated value • at 575/600 V rated value 7.5 hp Contactor number of NO contacts for main contacts operating voltage for main current circuit at AC at 60 Hz maximum operating voltage at AC-3 rated value maximum foou V mechanical service life (operating cycles) of the main contacts typical Auxiliary contact number of NC contacts for auxiliary contacts 1 number of NO contacts for auxiliary contacts 1 number of total auxiliary contacts maximum 8 contact rating of auxiliary contacts of contactor according to UL Coil apparent pick-up power of magnet coil at AC apparent holding power of magnet coil at AC operating range factor control supply voltage rated value of magnet coil ON-delay time 9 38 ms OFF-delay time 4 16 ms	at AC at 60 Hz rated value	120 V		
at 200/208 V rated value at 220/230 V rated value at 460/480 V rated value at 460/480 V rated value be at 575/600 V rated value 7.5 hp Contactor number of NO contacts for main current circuit at AC at 60 Hz maximum operating voltage for main current circuit at AC at 60 Hz maximum operating voltage at AC-3 rated value maximum mechanical service life (operating cycles) of the main contacts typical Auxiliary contact number of NC contacts for auxiliary contacts number of NO contacts for auxiliary contacts 1 number of NO contacts for auxiliary contacts 1 number of total auxiliary contacts maximum 8 contact rating of auxiliary contacts of contactor according to UL Coil apparent pick-up power of magnet coil at AC apparent holding power of magnet coil at AC operating range factor control supply voltage rated value of magnet coil ON-delay time 9 38 ms OFF-delay time 4 16 ms	disconnector functionality	No		
at 220/230 V rated value at 460/480 V rated value bat 575/600 V rated value runber of NO contacts for main contacts operating voltage for main current circuit at AC at 60 Hz maximum operating voltage at AC-3 rated value maximum accommodate at a contact stypical Auxiliary contact number of NC contacts for auxiliary contacts number of NO contacts for auxiliary contacts number of total auxiliary contacts for auxiliary contacts number of total auxiliary contacts of contactor according to UL Coil apparent pick-up power of magnet coil at AC apparent holding power of magnet coil at AC operating range factor control supply voltage rated value of magnet coil ON-delay time 9 38 ms OFF-delay time 4 16 ms	yielded mechanical performance [hp] for 3-phase AC motor			
at 460/480 V rated value bt 575/600 V rated value Contactor number of NO contacts for main contacts operating voltage for main current circuit at AC at 60 Hz maximum operating voltage at AC-3 rated value maximum number of NC contacts for auxiliary contacts 1 number of NC contacts for auxiliary contacts 1 number of total auxiliary contacts maximum scontact rating of auxiliary contacts of contactor according to UL Coil apparent pick-up power of magnet coil at AC apparent holding power of magnet coil at AC operating range factor control supply voltage rated value of magnet coil ON-delay time 9 38 ms OFF-delay time 4 16 ms	at 200/208 V rated value	2 hp		
• at 575/600 V rated value Contactor number of NO contacts for main contacts operating voltage for main current circuit at AC at 60 Hz maximum operating voltage at AC-3 rated value maximum operating voltage at AC-3 rated value maximum mechanical service life (operating cycles) of the main contacts typical Auxiliary contact number of NC contacts for auxiliary contacts number of NO contacts for auxiliary contacts number of total auxiliary contacts maximum contact rating of auxiliary contacts of contactor according to UL Coil apparent pick-up power of magnet coil at AC apparent holding power of magnet coil at AC operating range factor control supply voltage rated value of magnet coil ON-delay time 9 38 ms OFF-delay time	• at 220/230 V rated value	3 hp		
number of NO contacts for main contacts operating voltage for main current circuit at AC at 60 Hz maximum operating voltage at AC-3 rated value maximum operating voltage at AC-3 rated value maximum mechanical service life (operating cycles) of the main contacts typical Auxiliary contact number of NC contacts for auxiliary contacts 1 number of NO contacts for auxiliary contacts 1 number of total auxiliary contacts maximum soundact rating of auxiliary contacts of contactor according to UL Coil apparent pick-up power of magnet coil at AC apparent holding power of magnet coil at AC operating range factor control supply voltage rated value of magnet coil ON-delay time 9 38 ms OFF-delay time 4 16 ms	• at 460/480 V rated value	5 hp		
number of NO contacts for main contacts operating voltage for main current circuit at AC at 60 Hz maximum operating voltage at AC-3 rated value maximum mechanical service life (operating cycles) of the main contacts typical Auxiliary contact number of NC contacts for auxiliary contacts number of NC contacts for auxiliary contacts number of total auxiliary contacts maximum contact rating of auxiliary contacts of contactor according to UL Coil apparent pick-up power of magnet coil at AC apparent holding power of magnet coil at AC operating range factor control supply voltage rated value of magnet coil ON-delay time 9 38 ms OFF-delay time 4 16 ms	• at 575/600 V rated value	7.5 hp		
operating voltage for main current circuit at AC at 60 Hz maximum operating voltage at AC-3 rated value maximum 600 V mechanical service life (operating cycles) of the main contacts typical Auxiliary contact number of NC contacts for auxiliary contacts number of NO contacts for auxiliary contacts 1 number of total auxiliary contacts maximum contact rating of auxiliary contacts of contactor according to UL Coil apparent pick-up power of magnet coil at AC apparent holding power of magnet coil at AC operating range factor control supply voltage rated value of magnet coil ON-delay time OFF-delay time 600 V 30 000 000 100	Contactor			
maximum operating voltage at AC-3 rated value maximum 600 V mechanical service life (operating cycles) of the main contacts typical Auxiliary contact number of NC contacts for auxiliary contacts 1 number of NO contacts for auxiliary contacts 1 number of total auxiliary contacts maximum 8 contact rating of auxiliary contacts of contactor according to UL Coil apparent pick-up power of magnet coil at AC apparent holding power of magnet coil at AC operating range factor control supply voltage rated value of magnet coil ON-delay time OFF-delay time 600 V 30 000 000 10 10 10 10 10 10 10 10 10 10 10 10 10 1	number of NO contacts for main contacts	3		
mechanical service life (operating cycles) of the main contacts typical Auxiliary contact number of NC contacts for auxiliary contacts number of NO contacts for auxiliary contacts number of total auxiliary contacts maximum contact rating of auxiliary contacts of contactor according to UL 10A@600V(A600), 2.5A@600V(Q600) Coil apparent pick-up power of magnet coil at AC apparent holding power of magnet coil at AC operating range factor control supply voltage rated value of magnet coil ON-delay time 9 38 ms OFF-delay time 4 16 ms		600 V		
Auxiliary contact number of NC contacts for auxiliary contacts number of NO contacts for auxiliary contacts number of total auxiliary contacts maximum contact rating of auxiliary contacts of contactor according to UL Coil apparent pick-up power of magnet coil at AC apparent holding power of magnet coil at AC operating range factor control supply voltage rated value of magnet coil ON-delay time 9 38 ms OFF-delay time 4 16 ms	operating voltage at AC-3 rated value maximum	600 V		
number of NC contacts for auxiliary contacts number of NO contacts for auxiliary contacts number of total auxiliary contacts maximum contact rating of auxiliary contacts of contactor according to UL Coil apparent pick-up power of magnet coil at AC apparent holding power of magnet coil at AC operating range factor control supply voltage rated value of magnet coil ON-delay time 9 38 ms OFF-delay time 4 16 ms		30 000 000		
number of NO contacts for auxiliary contacts number of total auxiliary contacts maximum contact rating of auxiliary contacts of contactor according to UL 201 201 201 201 201 201 201 20	Auxiliary contact			
number of total auxiliary contacts maximum contact rating of auxiliary contacts of contactor according to UL 10A@600V(A600), 2.5A@600V(Q600) Coil apparent pick-up power of magnet coil at AC apparent holding power of magnet coil at AC operating range factor control supply voltage rated value of magnet coil ON-delay time 9 38 ms OFF-delay time 4 16 ms	number of NC contacts for auxiliary contacts	1		
contact rating of auxiliary contacts of contactor according to UL 10A@600V(A600), 2.5A@600V(Q600) 20I apparent pick-up power of magnet coil at AC apparent holding power of magnet coil at AC operating range factor control supply voltage rated value of magnet coil ON-delay time 9 38 ms OFF-delay time 4 16 ms	number of NO contacts for auxiliary contacts	1		
apparent pick-up power of magnet coil at AC apparent holding power of magnet coil at AC operating range factor control supply voltage rated value of magnet coil ON-delay time 9 38 ms OFF-delay time 4 16 ms	number of total auxiliary contacts maximum	8		
apparent pick-up power of magnet coil at AC apparent holding power of magnet coil at AC operating range factor control supply voltage rated value of magnet coil ON-delay time 9 38 ms OFF-delay time 4 16 ms	contact rating of auxiliary contacts of contactor according to UL	10A@600V(A600), 2.5A@600V(Q600)		
apparent holding power of magnet coil at AC operating range factor control supply voltage rated value of magnet coil ON-delay time OFF-delay time 4 16 ms	Coil			
operating range factor control supply voltage rated value of magnet coil ON-delay time 9 38 ms OFF-delay time 4 16 ms	apparent pick-up power of magnet coil at AC	67 VA		
magnet coil ON-delay time 9 38 ms OFF-delay time 4 16 ms	apparent holding power of magnet coil at AC	6.5 VA		
OFF-delay time 4 16 ms		0.8 1.1		
	ON-delay time	9 38 ms		
Overload relay	OFF-delay time	4 16 ms		
	Overload relay			

product function						
 overload protection 	on		Yes			
 test function 			Yes			
external reset			Yes			
reset function			Manua	l, automatic and remote	(with optional accessory)	
adjustment range of the	rmal overload trip unit		23 2	28		
	of auxiliary contacts of ov		1			
number of NO contacts	of auxiliary contacts of ov	erload relay	1			
contact rating of auxiliar UL	ry contacts of overload rel	ay according to	5A@6	00VAC (B600), 1A@250	OVDC (R300)	
Enclosure			-	_		
	MA rating of the enclosur	<u> </u>	NEMA	3/3R/4/12 enclosure		
design of the housing	MA rating of the enclosur			watertight for outdoor	A SUL	
Mounting/wiring			Dust- (x watertight for outdoor t	use	
3 3			vertice	1		
mounting position			vertica			
fastening method				e mounting and installat	ion	
	ction for supply voltage lin	e-side		-type terminals		
tightening torque [lbf·in]				21 lbf·in		
type of connectable con AWG cables single or m	nductor cross-sections at li nulti-stranded	ine-side for	2x (16	12), 2x (14 8)		
temperature of the cond	ductor for supply maximun	n permissible	60 °C			
material of the conducto	or for supply		CU			
type of electrical connec	ction for load-side outgoin	g feeder	Screw-	-type terminals		
tightening torque [lbf·in]	for load-side outgoing fee	eder	18 2	1 lbf·in		
	nductor cross-sections for eeder single or multi-stran		2x (16 12), 2x (14 8)			
temperature of the cond maximum permissible	ductor for load-side outgoi	ng feeder	60 °C			
material of the conducto	or for load-side outgoing fe	eeder	CU			
type of electrical connec	ction of magnet coil		Screw-	-type terminals		
tightening torque [lbf·in]	at magnet coil		7 10) lbf·in		
type of connectable con AWG cables single or m	nductor cross-sections of r	nagnet coil for	2x (16 12), 2x (14 8)			
temperature of the cond	ductor at magnet coil maxi	mum	75 °C			
material of the conducto	or at magnet coil		CU			
type of electrical connec	ction for auxiliary contacts		Screw-	-type terminals		
tightening torque [lbf·in]	at contactor for auxiliary	contacts	7 10) lbf·in		
31	nductor cross-sections at only contacts single or multi-		2x (20	16), 2x (18 14)		
temperature of the cond maximum permissible	ductor at contactor for aux	iliary contacts	75 °C			
material of the conducto	or at contactor for auxiliary	/ contacts	CU			
type of electrical connections	ction at overload relay for	auxiliary	Screw-type terminals			
tightening torque [lbf·in]	ue [lbf·in] at overload relay for auxiliary contacts		7 10	7 10 lbf·in		
type of connectable con	nductor cross-sections at ciliary contacts single or mi	overload relay	2x (20 16), 2x (18 14)			
	ductor at overload relay for		70 °C	70 °C		
·	or at overload relay for aux	xiliary contacts	CU	CU		
Short-circuit current rati	-	, , , , , , , , , , , , , , , , , , , ,				
	or short-circuit protection of	of the main	Class J			
design of the short-circuit trip		Therm	Thermal magnetic circuit breaker			
maximum short-circuit current breaking capacity (Icu)		Henn				
• at 240 V 5 kA						
● at 240 V			5 kA			
	• at 600 V 5 kA					
				047.4.1		
certificate of suitability Approvals Certificates			OL 608	947-4-1		
General Product Ap-						
proval	Test Certificates	other		Dangerous Good	Environment	





Further information

Industrial Controls - Product Overview (Catalogs, Brochures,...)

www.usa.siemens.com/iccatalog

Industry Mall (Online ordering system)

https://mall.industry.siemens.com/mall/en/us/Catalog/product?mlfb=3RE4122-3CA31-4NB0

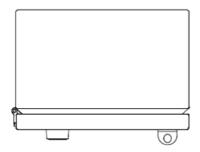
Search Datasheet in Service&Support (Manuals)

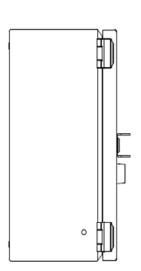
https://support.industry.siemens.com/cs/US/en/ps/3RE4122-3CA31-4NB0/man

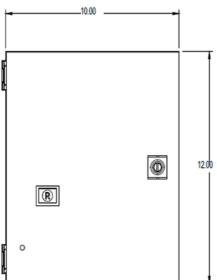
Image database (product images, 2D dimension drawings, 3D models, device circuit diagrams, EPLAN macros, ...) http://www.automation.siemens.com/bilddb/cax_de.aspx?mlfb=3RE4122-3CA31-4NB0&lang=en

Certificates/approvals

https://support.industry.siemens.com/cs/US/en/ps/3RE4122-3CA31-4NB0/certificate









6.00

last modified: 4/15/2021 ☑