SIEMENS

Data sheet

3RE4121-5CA11-1HY0

STARTER,FVNR,S00,3P,THOLR,24VAC,N3R/4/12



product brand name	Siemens
product designation	Non-reversing motor starter
special product feature	No factory installed accessories
General technical data	
weight [lb]	14 lb
Height x Width x Depth [in]	12 × 10 × 6 in
touch protection against electrical shock	NA for enclosed products
installation altitude [ft] at height above sea level maximum	6 560 ft
country of origin	Germany
Power and control electronics	
number of poles for main current circuit	3
type of voltage of the control supply voltage	AC
control supply voltage	
 at AC at 50 Hz rated value 	24 V
 at AC at 60 Hz rated value 	24 V
disconnector functionality	No
yielded mechanical performance [hp] for 3-phase AC motor	
• at 200/208 V rated value	1.5 hp
• at 220/230 V rated value	2 hp
• at 460/480 V rated value	3 hp
• at 575/600 V rated value	5 hp
Contactor	
number of NO contacts for main contacts	3
operating voltage for main current circuit at AC at 60 Hz maximum	600 V
operating voltage at AC-3 rated value maximum	600 V
mechanical service life (operating cycles) of the main contacts typical	30 000 000
Auxiliary contact	
number of NC contacts for auxiliary contacts	0
number of NO contacts for auxiliary contacts	1
number of total auxiliary contacts maximum	6
contact rating of auxiliary contacts of contactor according to UL	10A@600V(A600), 2.5A@600V(Q600)
Coil	
apparent pick-up power of magnet coil at AC	26.4 VA
apparent holding power of magnet coil at AC	4.4 VA
operating range factor control supply voltage rated value of magnet coil	0.8 1.1
ON-delay time	9 35 ms
OFF-delay time	3.5 14 ms
Overload relay	

General Product Approval	Test Certificates	other	Environment
Approvals Certificates			
certificate of suitability			UL 60947-4-1
			5 kA
• at 480 V			5 kA
• at 240 V			5 kA
maximum short-circuit current breaking capacity (Icu)		cu)	ELA
design of the short-circuit trip			Thermal magnetic circuit breaker
circuit required			
design of the fuse link for short-circuit protection of the main		the main	Class J
Short-circuit current rat		,	
material of the conductor at overload relay for auxiliary contacts		iary contacts	CU
temperature of the conductor at overload relay for auxiliary contacts maximum permissible		auxiliary	70 °C
type of connectable conductor cross-sections at overload relay for AWG cables for auxiliary contacts single or multi-stranded		,	2x (20 16), 2x (18 14)
tightening torque [lbf-in] at overload relay for auxiliary contacts		ary contacts	7 10 lbf-in
type of electrical connection at overload relay for auxiliary contacts		uxiliary	Screw-type terminals
material of the conductor at contactor for auxiliary contacts		contacts	CU
temperature of the conductor at contactor for auxiliary contacts maximum permissible			75 °C
type of connectable conductor cross-sections at contactor for AWG cables for auxiliary contacts single or multi-stranded			2x (20 16), 2x (18 14), 2x 12
tightening torque [lbf-in] at contactor for auxiliary contacts		ontacts	7 10 lbf·in
type of electrical connec	ction for auxiliary contacts		Screw-type terminals
material of the conductor	or at magnet coil		CU
temperature of the concepermissible	ductor at magnet coil maxim	ium	75 °C
type of connectable cor AWG cables single or n	nductor cross-sections of ma nulti-stranded	agnet coil for	2x (20 16), 2x (18 14), 2x 12
tightening torque [lbf·in]	at magnet coil		7 10 lbf·in
type of electrical connec	ction of magnet coil		Screw-type terminals
	or for load-side outgoing fee	der	си
	ductor for load-side outgoing		60 °C
	nductor cross-sections for A' eeder single or multi-strande		2x (20 16), 2x (18 14), 2x 12
	for load-side outgoing feed		7 10 lbf·in
type of electrical connec	ction for load-side outgoing	feeder	Screw-type terminals
material of the conductor	or for supply		CU
temperature of the cond	ductor for supply maximum p	permissible	60 °C
type of connectable cor AWG cables single or n	nductor cross-sections at line nulti-stranded	e-side for	2x (20 16), 2x (18 14), 2x 12
tightening torque [lbf·in]	for supply		7 10 lbf·in
type of electrical connec	ction for supply voltage line-	-side	Screw-type terminals
fastening method			Surface mounting and installation
mounting position			vertical
Mounting/wiring			
design of the housing	LIVIA rating of the cholosure		Dust- & watertight for outdoor use
	EMA rating of the enclosure		NEMA 3/3R/4/12 enclosure
UL Enclosure			
	ry contacts of overload relay		5A@600VAC (B600), 1A@250VDC (R300)
	of auxiliary contacts of over	•	1
adjustment range of the	of auxiliary contacts of over	rload relav	1
reset function	armal avarland trip unit		Manual, automatic and remote (with optional accessory) 5.5 8
external reset			Yes
test function			Yes
 overload protection 	on		Yes
product function			





Further information

Industrial Controls - Product Overview (Catalogs, Brochures,...)

www.usa.siemens.com/iccatalog

Industry Mall (Online ordering system)

https://mall.industry.siemens.com/mall/en/us/Catalog/product?mlfb=3RE4121-5CA11-1HY0

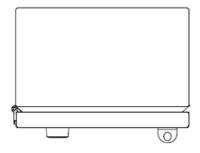
Search Datasheet in Service&Support (Manuals)

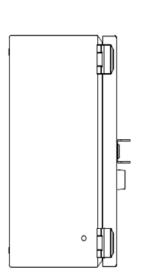
https://support.industry.siemens.com/cs/US/en/ps/3RE4121-5CA11-1HY0/man

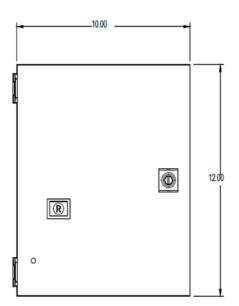
Image database (product images, 2D dimension drawings, 3D models, device circuit diagrams, EPLAN macros, ...) http://www.automation.siemens.com/bilddb/cax_de.aspx?mlfb=3RE4121-5CA11-1HY0&lang=en

Certificates/approvals

https://support.industry.siemens.com/cs/US/en/ps/3RE4121-5CA11-1HY0/certificate









6.00

last modified: 4/15/2021 🖸