SIEMENS

Data sheet

3LD3430-1TL13



Load disconnector 3LD3, Iu 63 A Main switch 3-pole + N Rated operating capacity at AC-23 A at 400V 22.0 kW Installation in distribution boards, Basic switch with selector knob red / yellow with auxiliary switch 10E + 1S

Model	
product brand name	SENTRON
product designation	Switch disconnector
design of the product	EMERGENCY-STOP switch
display version for switch position indicator manual operation	1 ON - 0 OFF
type of switch	DIN-rail mounting
design of the actuating element	selector switch
color of the actuating element	red
design of handle	knob-operated mechanism, red/yellow
type of the driving mechanism motor drive	No
General technical data	
number of poles	4
number of poles note	4
mechanical service life (operating cycles) typical	100 000
electrical endurance (operating cycles)	
• at AC-23 A at 690 V	6 000
operating frequency maximum	50 1/h
degree of pollution	3
Voltage	
insulation voltage rated value	690 V
surge voltage resistance rated value	6 kV
operating voltage	
at AC rated value	690 V
operating frequency rated value	
• minimum	50 Hz
• maximum	60 Hz
Protection class	
protection class IP	IP40
protection class IP on the front	IP40
Dissipation	
power loss [W] for rated value of the current at AC in hot operating state per pole	4.5 W
Main circuit	
operational current	
• at AC-21 at 690 V rated value	63 A
• at AC-21 A at 240 V rated value	63 A
• at AC-21 A at 400 V rated value	63 A
• at AC-21 A at 440 V rated value	63 A
 at AC-23 A at 400 V rated value 	43 A
operating power	

 at AC-23 A at 240 V rated value 	11 kW
 at AC-23 A at 400 V rated value 	22 kW
 at AC-23 A at 440 V rated value 	22 kW
 at AC-23 A at 690 V rated value 	19 kW
 at AC-3 at 240 V rated value 	11 kW
 at AC-3 at 400 V rated value 	19 kW
 at AC-3 at 690 V rated value 	15 kW
Auxiliary circuit	
number of CO contacts for auxiliary contacts	0
number of NC contacts for auxiliary contacts	1
number of NO contacts for auxiliary contacts	1
operating voltage of auxiliary contacts at AC maximum	500 V
continuous current of the auxiliary contact rated value	10 A
insulation voltage of the auxiliary switch rated value	500 V
Suitability	
suitability for use	
main switch	Yes
switch disconnector	Yes
EMERGENCY OFF switch	Yes
safety switch	Yes
-	Yes
maintenance/repair switch Product details	
	Cap he looked in zero peoities
special product feature	Can be locked in zero position
product feature can be locked into OFF position	Yes
accessories	
product extension optional	
motor drive	No
voltage trigger	No
number of connectable NC contacts for auxiliary contacts attachable maximum	2
number of connectable NO contacts for auxiliary contacts attachable maximum	4
number of connectable CO contacts for auxiliary contacts attachable maximum	0
number of bracket locks maximum	2
hasp thickness of the bracket locks	4 6 mm
hasp thickness of the bracket locks Short circuit	4 6 mm
	4 6 mm
Short circuit	4 6 mm 10 kA
Short circuit conditional short-circuit current with line-side fuse protection	
Short circuit conditional short-circuit current with line-side fuse protection • at 440 V by gG fuse rated value	10 kA
Short circuit conditional short-circuit current with line-side fuse protection • at 440 V by gG fuse rated value • at 690 V by gG fuse rated value	10 kA
Short circuit conditional short-circuit current with line-side fuse protection • at 440 V by gG fuse rated value • at 690 V by gG fuse rated value let-through current with closed switch	10 kA 6 kA
Short circuit conditional short-circuit current with line-side fuse protection • at 440 V by gG fuse rated value • at 690 V by gG fuse rated value let-through current with closed switch • at 240 V for combination switch + gG fuse maximum	10 kA 6 kA 6 kA
Short circuit conditional short-circuit current with line-side fuse protection • at 440 V by gG fuse rated value • at 690 V by gG fuse rated value let-through current with closed switch • at 240 V for combination switch + gG fuse maximum • at 440 V for combination switch + gG fuse maximum	10 kA 6 kA 6 kA
Short circuit conditional short-circuit current with line-side fuse protection • at 440 V by gG fuse rated value • at 690 V by gG fuse rated value let-through current with closed switch • at 240 V for combination switch + gG fuse maximum • at 440 V for combination switch + gG fuse maximum • at 690 V for combination switch + gG fuse maximum	10 kA 6 kA 6 kA
Short circuit conditional short-circuit current with line-side fuse protection • at 440 V by gG fuse rated value • at 690 V by gG fuse rated value let-through current with closed switch • at 240 V for combination switch + gG fuse maximum • at 440 V for combination switch + gG fuse maximum • at 690 V for combination switch + gG fuse maximum • at 690 V for combination switch + gG fuse maximum	10 kA 6 kA 6 kA
Short circuit conditional short-circuit current with line-side fuse protection • at 440 V by gG fuse rated value • at 690 V by gG fuse rated value let-through current with closed switch • at 240 V for combination switch + gG fuse maximum • at 440 V for combination switch + gG fuse maximum • at 440 V for combination switch + gG fuse maximum • at 690 V for combination switch + gG fuse maximum • at 690 V for combination switch + gG fuse maximum • at 690 V for combination switch + gG fuse maximum • at 240 V for combination switch + gG fuse maximum	10 kA 6 kA 6 kA 6 kA 6 kA
Short circuit conditional short-circuit current with line-side fuse protection • at 440 V by gG fuse rated value • at 690 V by gG fuse rated value let-through current with closed switch • at 240 V for combination switch + gG fuse maximum • at 440 V for combination switch + gG fuse maximum • at 690 V for combination switch + gG fuse maximum • at 690 V for combination switch + gG fuse maximum • at 690 V for combination switch + gG fuse maximum • at 690 V for combination switch + gG fuse maximum • at 240 V for combination switch + gG fuse maximum	10 kA 6 kA 6 kA 6 kA 6 kA 21 kA2.s
Short circuit conditional short-circuit current with line-side fuse protection • at 440 V by gG fuse rated value • at 690 V by gG fuse rated value let-through current with closed switch • at 240 V for combination switch + gG fuse maximum • at 440 V for combination switch + gG fuse maximum • at 690 V for combination switch + gG fuse maximum • at 690 V for combination switch + gG fuse maximum • at 690 V for combination switch + gG fuse maximum • at 690 V for combination switch + gG fuse maximum • at 240 V for combination switch + gG fuse maximum at 240 V for combination switch + gG fuse maximum • at 240 V for combination switch + gG fuse maximum • at 240 V for combination switch + gG fuse maximum • at 240 V for combination switch + gG fuse maximum	10 kA 6 kA 6 kA 6 kA 6 kA 21 kA2.s 21 kA2.s
Short circuit conditional short-circuit current with line-side fuse protection • at 440 V by gG fuse rated value • at 690 V by gG fuse rated value let-through current with closed switch • at 240 V for combination switch + gG fuse maximum • at 440 V for combination switch + gG fuse maximum • at 690 V for combination switch + gG fuse maximum • at 690 V for combination switch + gG fuse maximum • at 240 V for combination switch + gG fuse maximum • at 240 V for combination switch + gG fuse maximum • at 240 V for combination switch + gG fuse maximum • at 240 V for combination switch + gG fuse maximum • at 240 V for combination switch + gG fuse maximum • at 240 V for combination switch + gG fuse maximum • at 240 V for combination switch + gG fuse maximum	10 kA 6 kA 6 kA 6 kA 6 kA 21 kA2.s 21 kA2.s
Short circuit conditional short-circuit current with line-side fuse protection • at 440 V by gG fuse rated value • at 690 V by gG fuse rated value let-through current with closed switch • at 240 V for combination switch + gG fuse maximum • at 440 V for combination switch + gG fuse maximum • at 690 V for combination switch + gG fuse maximum • at 690 V for combination switch + gG fuse maximum • at 240 V for combination switch + gG fuse maximum • at 240 V for combination switch + gG fuse maximum • at 240 V for combination switch + gG fuse maximum • at 240 V for combination switch + gG fuse maximum • at 240 V for combination switch + gG fuse maximum • at 240 V for combination switch + gG fuse maximum • at 440 V for combination switch + gG fuse maximum • at 690 V for combination switch + gG fuse maximum • at 690 V for combination switch + gG fuse maximum • at 690 V for combination switch + gG fuse maximum	10 kA 6 kA 6 kA 6 kA 6 kA 21 kA2.s 21 kA2.s 21 kA2.s
Short circuit conditional short-circuit current with line-side fuse protection • at 440 V by gG fuse rated value • at 690 V by gG fuse rated value let-through current with closed switch • at 240 V for combination switch + gG fuse maximum • at 440 V for combination switch + gG fuse maximum • at 440 V for combination switch + gG fuse maximum • at 240 V for combination switch + gG fuse maximum • at 240 V for combination switch + gG fuse maximum • at 240 V for combination switch + gG fuse maximum • at 240 V for combination switch + gG fuse maximum • at 240 V for combination switch + gG fuse maximum • at 240 V for combination switch + gG fuse maximum • at 240 V for combination switch + gG fuse maximum • at 440 V for combination switch + gG fuse maximum • at 690 V for combination switch + gG fuse maximum • at 690 V for combination switch + gG fuse maximum • at 690 V for combination switch + gG fuse maximum • at 690 V for combination switch + gG fuse maximum	10 kA 6 kA 6 kA 6 kA 6 kA 21 kA2.s 21 kA2.s 21 kA2.s 21 kA2.s 21 kA2.s
Short circuit conditional short-circuit current with line-side fuse protection • at 440 V by gG fuse rated value • at 690 V by gG fuse rated value let-through current with closed switch • at 240 V for combination switch + gG fuse maximum • at 440 V for combination switch + gG fuse maximum • at 690 V for combination switch + gG fuse maximum • at 690 V for combination switch + gG fuse maximum • at 690 V for combination switch + gG fuse maximum • at 240 V for combination switch + gG fuse maximum • at 240 V for combination switch + gG fuse maximum • at 240 V for combination switch + gG fuse maximum • at 240 V for combination switch + gG fuse maximum • at 240 V for combination switch + gG fuse maximum • at 440 V for combination switch + gG fuse maximum • at 690 V for combination switch + gG fuse maximum • at 690 V for combination switch + gG fuse maximum • at 690 V for combination switch + gG fuse maximum • at 690 V for combination switch + gG fuse maximum • at 690 V for combination switch + gG fuse maximum • at 690 V for combination switch + gG fuse maximum • at 690 V for combination switch + gG fuse maximum • at 690 V for combination switch + gG fuse maximum • for short-circuit prote	10 kA 6 kA 6 kA 6 kA 6 kA 21 kA2.s 21 kA2.s 21 kA2.s 21 kA2.s 21 kA2.s 21 kA2.s
Short circuit conditional short-circuit current with line-side fuse protection • at 440 V by gG fuse rated value • at 690 V by gG fuse rated value let-through current with closed switch • at 240 V for combination switch + gG fuse maximum • at 440 V for combination switch + gG fuse maximum • at 690 V for combination switch + gG fuse maximum • at 690 V for combination switch + gG fuse maximum • at 240 V for combination switch + gG fuse maximum • at 240 V for combination switch + gG fuse maximum • at 240 V for combination switch + gG fuse maximum • at 240 V for combination switch + gG fuse maximum • at 440 V for combination switch + gG fuse maximum • at 440 V for combination switch + gG fuse maximum • at 690 V for combination switch + gG fuse maximum • at 690 V for combination switch + gG fuse maximum • at 690 V for combination switch + gG fuse maximum • at 690 V for combination switch + gG fuse maximum • at 690 V for combination switch + gG fuse maximum • at 690 V for combination switch + gG fuse maximum • at 690 V for combination switch + gG fuse maximum • at 690 V for combination switch + gG fuse maximum • at 690 V for combination switch + gG fuse maximum • for short-circuit prote	10 kA 6 kA 6 kA 6 kA 6 kA 21 kA2.s 21 kA2.s 21 kA2.s 21 kA2.s 21 kA2.s 21 kA2.s
Short circuit conditional short-circuit current with line-side fuse protection • at 440 V by gG fuse rated value • at 690 V by gG fuse rated value let-through current with closed switch • at 240 V for combination switch + gG fuse maximum • at 440 V for combination switch + gG fuse maximum • at 690 V for combination switch + gG fuse maximum • at 690 V for combination switch + gG fuse maximum • at 240 V for combination switch + gG fuse maximum • at 240 V for combination switch + gG fuse maximum • at 240 V for combination switch + gG fuse maximum • at 240 V for combination switch + gG fuse maximum • at 440 V for combination switch + gG fuse maximum • at 440 V for combination switch + gG fuse maximum • at 690 V for combination switch + gG fuse maximum • at 690 V for combination switch + gG fuse maximum • at 690 V for combination switch + gG fuse maximum • at 690 V for combination switch + gG fuse maximum • at 690 V for combination switch + gG fuse maximum • at 690 V for combination switch + gG fuse maximum • at 690 V for combination switch + gG fuse maximum • at 690 V for combination switch + gG fuse maximum • at 690 V for combination switch + gG fuse maximum • at 690 V for combinatio	10 kA 6 kA 6 kA 6 kA 6 kA 21 kA2.s 21 kA2.s 21 kA2.s 21 kA2.s 1 kA2.s 5 kA 6 kA 6 kA 6 kA 6 kA 6 kA 6 kA 6 kA 6
Short circuit conditional short-circuit current with line-side fuse protection • at 440 V by gG fuse rated value • at 690 V by gG fuse rated value let-through current with closed switch • at 240 V for combination switch + gG fuse maximum • at 440 V for combination switch + gG fuse maximum • at 690 V for combination switch + gG fuse maximum • at 690 V for combination switch + gG fuse maximum • at 240 V for combination switch + gG fuse maximum • at 240 V for combination switch + gG fuse maximum • at 240 V for combination switch + gG fuse maximum • at 240 V for combination switch + gG fuse maximum • at 440 V for combination switch + gG fuse maximum • at 690 V for combination switch + gG fuse maximum • at 690 V for combination switch + gG fuse maximum • at 690 V for combination switch + gG fuse maximum • at 690 V for combination switch + gG fuse maximum • at 690 V for combination switch + gG fuse maximum • at 690 V for combination switch + gG fuse maximum • at 690 V for combination switch + gG fuse maximum • at 690 V for combination switch + gG fuse maximum • at 690 V for combination switch + gG fuse maximum • at 690 V for combination switch + gG fuse maximum • at 690 V for combinatio	10 kA 6 kA 6 kA 6 kA 6 kA 21 kA2.s 21 kA2.s 21 kA2.s 21 kA2.s 1 kA2.s 5 kA 63 A
Short circuit conditional short-circuit current with line-side fuse protection • at 440 V by gG fuse rated value • at 690 V by gG fuse rated value let-through current with closed switch • at 240 V for combination switch + gG fuse maximum • at 440 V for combination switch + gG fuse maximum • at 690 V for combination switch + gG fuse maximum • at 240 V for combination switch + gG fuse maximum • at 240 V for combination switch + gG fuse maximum • at 240 V for combination switch + gG fuse maximum • at 240 V for combination switch + gG fuse maximum • at 440 V for combination switch + gG fuse maximum • at 440 V for combination switch + gG fuse maximum • at 690 V for combination switch + gG fuse maximum • at 690 V for combination switch + gG fuse maximum • at 690 V for combination switch + gG fuse maximum • at 690 V for combination switch + gG fuse maximum design of the fuse link • for short-circuit protection of the main circuit required • for short-circuit protection of the auxiliary switch required operational current of upstream fuse rated value according UL operating voltage at AC at 50/60 Hz according to UL 508/UL 60947-4-1 rated value active power	10 kA 6 kA 6 kA 6 kA 6 kA 6 kA 21 kA2.s 21 kA2.s 21 kA2.s 21 kA2.s 1 kA2.s 5 fuse gL/gG: 63 A fuse gL/gG: 10 A 63 A 63 A
Short circuit conditional short-circuit current with line-side fuse protection • at 440 V by gG fuse rated value • at 690 V by gG fuse rated value let-through current with closed switch • at 240 V for combination switch + gG fuse maximum • at 440 V for combination switch + gG fuse maximum • at 690 V for combination switch + gG fuse maximum • at 690 V for combination switch + gG fuse maximum • at 240 V for combination switch + gG fuse maximum • at 240 V for combination switch + gG fuse maximum • at 240 V for combination switch + gG fuse maximum • at 240 V for combination switch + gG fuse maximum • at 440 V for combination switch + gG fuse maximum • at 440 V for combination switch + gG fuse maximum • at 690 V for combination switch + gG fuse maximum • at 690 V for combination switch + gG fuse maximum • at 690 V for combination switch + gG fuse maximum • at 690 V for combination switch + gG fuse maximum • at 690 V for combination switch + gG fuse maximum • at 690 V for combination switch + gG fuse maximum • at 690 V for combination switch + gG fuse maximum • design of the fuse link • for short-circuit protection of the main circuit required • perational current of upstream fuse rated	10 kA 6 kA 6 kA 6 kA 6 kA 21 kA2.s 21 kA2.s 21 kA2.s 21 kA2.s 21 kA2.s 4 kA2.s 6 s A 6 s A

508/UL 60947-4-1	
continuous current of upstream fuse according to UL rated value	50 A
type of fuse according to UL	RK5
Connections	
AWG number as coded connectable conductor cross section	
solid	
• maximum	6
• minimum	14
type of connectable conductor cross-sections for copper conductor	
• solid	1x (2.5 to 16 mm ²)
 finely stranded with core end processing 	1x (2.516 mm²)
• stranded	1x (2.5 to 16 mm ²)
type of connectable conductor cross-sections for auxiliary contacts	
• solid	2x (0.75 2.5 mm²), 1x 4 mm²
 finely stranded with core end processing 	2x (0.75 1.5 mm²), 1x 2.5 mm²
stranded	2x (0.75 2.5 mm²), 1x 4 mm²
type of electrical connection	
for main current circuit	box terminal
 for auxiliary contacts 	Box terminals
Mechanical Design	
height	60 mm
width	60 mm
depth	77 mm
type of device	fixed mounting
fastening method	Built-in unit fixed-mounted version
fastening method	
 4-hole front mounting 	No
 front mounting with central attachment 	No
rail mounting	Yes
net weight	200 g
Environmental conditions	
ambient temperature during operation	
• minimum	-25 °C
• maximum	55 °C
ambient temperature during storage	
• minimum	-25 °C
• maximum	55 °C
General Product Approval	Declaration of Conformity
Our time they	
	EUL AR CE
CCC UL	EG-Konf.
other Environment	
Confirmation Miscellaneous Environmental	Con-
<u>firmations</u>	

 Further information

 Siemens has decided to exit the Russian market (see here). https://press.siemens.com/global/en/pressrelease/siemens-wind-down-russian-business

 Siemens is working on the renewal of the current EAC certificates.

 Please contact your local Siemens office on the status of validity of the EAC certification if you intend to import or offer to supply these products to an EAC relevant market (other than the sanctioned EAEU member states Russia or Belarus).

 Information on the packaging

 https://support.industry.siemens.com/cs/ww/en/view/109813875

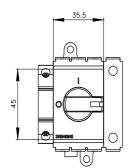
 Information- and Downloadcenter (Catalogs, Brochures,...)

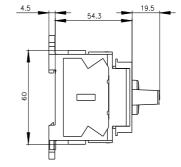
http://www.siemens.com/lowvoltage/catalogs

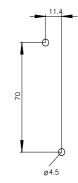
Industry Mall (Online ordering system)

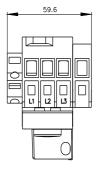
https://mall.industry.siemens.com/mall/en/en/Catalog/product?mlfb=3LD3430-1TL13 Service&Support (Manuals, Certificates, Characteristics, FAQs,...) https://support.industry.siemens.com/cs/ww/en/ps/3LD3430-1TL13 Image database (product images, 2D dimension drawings, 3D models, device circuit diagrams, ...) http://www.automation.siemens.com/bilddb/cax_en.aspx?mlfb=3LD3430-1TL13 CAx-Online-Generator

http://www.siemens.com/cax Tender specifications http://www.siemens.com/specifications









last modified:

6/20/2023 🖸