## SIEMENS

## Data sheet

## 3LD3010-0TL05



Load disconnector 3LD3, lu 16 A Main switch 3-pole + N Rated operating capacity at AC-23 A at 400V 7.5kW Installation in distribution boards, Basic switch without Knob-operated mechanism

Model		
product brand name	SENTRON	
product designation	Switch disconnector	
design of the product	Switch	
display version for switch position indicator manual operation	1 ON - 0 OFF	
type of switch	DIN-rail mounting	
design of the actuating element	Without handle	
design of handle	without	
type of the driving mechanism motor drive	No	
General technical data		
number of poles	4	
number of poles note	4	
mechanical service life (operating cycles) typical	100 000	
electrical endurance (operating cycles)		
• at AC-23 A at 690 V	6 000	
operating frequency maximum	50 1/h	
degree of pollution	3	
Voltage		
insulation voltage rated value	690 V	
surge voltage resistance rated value	6 kV	
operating voltage		
at AC rated value	690 V	
operating frequency rated value		
• minimum	50 Hz	
• maximum	60 Hz	
Protection class		
protection class IP	IP20	
protection class IP on the front	IP20	
Dissipation		
power loss [W] for rated value of the current at AC in hot operating state per pole	0.5 W	
Main circuit		
operational current		
• at AC-21 at 690 V rated value	16 A	
• at AC-21 A at 240 V rated value	16 A	
• at AC-21 A at 400 V rated value	16 A	
• at AC-21 A at 440 V rated value	16 A	
<ul> <li>at AC-23 A at 400 V rated value</li> </ul>	16 A	
operating power		
<ul> <li>at AC-23 A at 240 V rated value</li> </ul>	3 kW	

• at AC-23 A at 400 V rated value	8 kW
• at AC-23 A at 440 V rated value	7.5 kW
<ul> <li>at AC-23 A at 690 V rated value</li> </ul>	8 kW
• at AC-3 at 240 V rated value	3 kW
<ul> <li>at AC-3 at 400 V rated value</li> </ul>	6 kW
at AC-3 at 690 V rated value	5.5 kW
Auxiliary circuit	
number of CO contacts for auxiliary contacts	0
number of NC contacts for auxiliary contacts	0
number of NO contacts for auxiliary contacts	0
operating voltage of auxiliary contacts at AC maximum	500 V
continuous current of the auxiliary contact rated value	10 A
insulation voltage of the auxiliary switch rated value	500 V
Suitability	
suitability for use	
main switch	Yes
<ul> <li>switch disconnector</li> </ul>	Yes
EMERGENCY OFF switch	Yes
safety switch	Yes
maintenance/repair switch	Yes
Product details	
special product feature	Basic Switch
product feature can be locked into OFF position	No
accessories	
product extension optional	
motor drive	No
<ul> <li>voltage trigger</li> </ul>	No
number of connectable NC contacts for auxiliary contacts attachable maximum	2
number of connectable NO contacts for auxiliary contacts attachable maximum	4
number of connectable CO contacts for auxiliary contacts attachable maximum	0
Short circuit	
conditional short-circuit current with line-side fuse protection	
<ul> <li>at 440 V by gG fuse rated value</li> </ul>	10 kA
• at 440 V by gG fuse rated value	10 kA 6 kA
-	
<ul> <li>at 440 V by gG fuse rated value</li> <li>at 690 V by gG fuse rated value</li> </ul>	
at 440 V by gG fuse rated value     at 690 V by gG fuse rated value let-through current with closed switch	6 kA
<ul> <li>at 440 V by gG fuse rated value</li> <li>at 690 V by gG fuse rated value</li> <li>let-through current with closed switch</li> <li>at 240 V for combination switch + gG fuse maximum</li> </ul>	6 kA 3 kA
<ul> <li>at 440 V by gG fuse rated value</li> <li>at 690 V by gG fuse rated value</li> <li>let-through current with closed switch</li> <li>at 240 V for combination switch + gG fuse maximum</li> <li>at 440 V for combination switch + gG fuse maximum</li> </ul>	6 kA 3 kA 3 kA
<ul> <li>at 440 V by gG fuse rated value</li> <li>at 690 V by gG fuse rated value</li> <li>let-through current with closed switch</li> <li>at 240 V for combination switch + gG fuse maximum</li> <li>at 440 V for combination switch + gG fuse maximum</li> <li>at 690 V for combination switch + gG fuse maximum</li> </ul>	6 kA 3 kA 3 kA
<ul> <li>at 440 V by gG fuse rated value</li> <li>at 690 V by gG fuse rated value</li> <li>let-through current with closed switch</li> <li>at 240 V for combination switch + gG fuse maximum</li> <li>at 440 V for combination switch + gG fuse maximum</li> <li>at 690 V for combination switch + gG fuse maximum</li> </ul>	6 kA 3 kA 3 kA
<ul> <li>at 440 V by gG fuse rated value</li> <li>at 690 V by gG fuse rated value</li> <li>let-through current with closed switch</li> <li>at 240 V for combination switch + gG fuse maximum</li> <li>at 440 V for combination switch + gG fuse maximum</li> <li>at 690 V for combination switch + gG fuse maximum</li> <li>permissible</li> <li>l2t value with closed switch</li> </ul>	6 kA 3 kA 3 kA 3 kA
<ul> <li>at 440 V by gG fuse rated value</li> <li>at 690 V by gG fuse rated value</li> <li>let-through current with closed switch</li> <li>at 240 V for combination switch + gG fuse maximum</li> <li>at 440 V for combination switch + gG fuse maximum</li> <li>at 690 V for combination switch + gG fuse maximum</li> <li>permissible</li> <li>l2t value with closed switch</li> <li>at 240 V for combination switch + gG fuse maximum</li> </ul>	6 kA 3 kA 3 kA 3 kA 2.5 kA2.s
<ul> <li>at 440 V by gG fuse rated value</li> <li>at 690 V by gG fuse rated value</li> <li>let-through current with closed switch</li> <li>at 240 V for combination switch + gG fuse maximum</li> <li>at 440 V for combination switch + gG fuse maximum</li> <li>at 690 V for combination switch + gG fuse maximum</li> <li>permissible</li> <li>l2t value with closed switch</li> <li>at 240 V for combination switch + gG fuse maximum</li> <li>at 240 V for combination switch + gG fuse maximum</li> </ul>	6 kA 3 kA 3 kA 3 kA 2.5 kA2.s 2.5 kA2.s
<ul> <li>at 440 V by gG fuse rated value</li> <li>at 690 V by gG fuse rated value</li> <li>let-through current with closed switch</li> <li>at 240 V for combination switch + gG fuse maximum</li> <li>at 440 V for combination switch + gG fuse maximum</li> <li>at 690 V for combination switch + gG fuse maximum</li> <li>at 690 V for combination switch + gG fuse maximum</li> <li>l2t value with closed switch</li> <li>at 240 V for combination switch + gG fuse maximum</li> <li>at 440 V for combination switch + gG fuse maximum</li> </ul>	6 kA 3 kA 3 kA 3 kA 2.5 kA2.s 2.5 kA2.s
<ul> <li>at 440 V by gG fuse rated value</li> <li>at 690 V by gG fuse rated value</li> <li>let-through current with closed switch</li> <li>at 240 V for combination switch + gG fuse maximum</li> <li>at 440 V for combination switch + gG fuse maximum</li> <li>at 690 V for combination switch + gG fuse maximum</li> <li>permissible</li> <li>l2t value with closed switch</li> <li>at 240 V for combination switch + gG fuse maximum</li> <li>at 440 V for combination switch + gG fuse maximum</li> <li>at 440 V for combination switch + gG fuse maximum</li> <li>at 440 V for combination switch + gG fuse maximum</li> <li>at 440 V for combination switch + gG fuse maximum</li> <li>at 690 V for combination switch + gG fuse maximum</li> </ul>	6 kA 3 kA 3 kA 3 kA 2.5 kA2.s 2.5 kA2.s 3 kA2.s
<ul> <li>at 440 V by gG fuse rated value</li> <li>at 690 V by gG fuse rated value</li> <li>let-through current with closed switch</li> <li>at 240 V for combination switch + gG fuse maximum</li> <li>at 440 V for combination switch + gG fuse maximum</li> <li>at 690 V for combination switch + gG fuse maximum</li> <li>permissible</li> <li>l2t value with closed switch</li> <li>at 240 V for combination switch + gG fuse maximum</li> <li>at 440 V for combination switch + gG fuse maximum</li> <li>at 440 V for combination switch + gG fuse maximum</li> <li>at 690 V for combination switch + gG fuse maximum</li> <li>at 690 V for combination switch + gG fuse maximum</li> <li>at 690 V for combination switch + gG fuse maximum</li> <li>at 690 V for combination switch + gG fuse maximum</li> <li>at 690 V for combination switch + gG fuse maximum</li> <li>at 690 V for combination switch + gG fuse maximum</li> </ul>	6 kA 3 kA 3 kA 3 kA 2.5 kA2.s 2.5 kA2.s 3 kA2.s fuse gL/gG: 20 A
<ul> <li>at 440 V by gG fuse rated value</li> <li>at 690 V by gG fuse rated value</li> <li>let-through current with closed switch</li> <li>at 240 V for combination switch + gG fuse maximum</li> <li>at 440 V for combination switch + gG fuse maximum</li> <li>at 690 V for combination switch + gG fuse maximum</li> <li>at 690 V for combination switch + gG fuse maximum</li> <li>at 240 V for combination switch + gG fuse maximum</li> <li>at 240 V for combination switch + gG fuse maximum</li> <li>at 240 V for combination switch + gG fuse maximum</li> <li>at 440 V for combination switch + gG fuse maximum</li> <li>at 690 V for combination switch + gG fuse maximum</li> <li>at 690 V for combination switch + gG fuse maximum</li> <li>at 690 V for combination switch + gG fuse maximum</li> <li>at 690 V for combination switch + gG fuse maximum</li> <li>at 690 V for combination switch + gG fuse maximum</li> <li>at 690 V for combination switch + gG fuse maximum</li> <li>at 690 V for combination switch + gG fuse maximum</li> </ul>	6 kA 3 kA 3 kA 3 kA 2.5 kA2.s 2.5 kA2.s 3 kA2.s fuse gL/gG: 20 A fuse gL/gG: 10 A
<ul> <li>at 440 V by gG fuse rated value</li> <li>at 690 V by gG fuse rated value</li> <li>let-through current with closed switch</li> <li>at 240 V for combination switch + gG fuse maximum</li> <li>at 440 V for combination switch + gG fuse maximum</li> <li>at 690 V for combination switch + gG fuse maximum</li> <li>at 690 V for combination switch + gG fuse maximum</li> <li>at 240 V for combination switch + gG fuse maximum</li> <li>at 240 V for combination switch + gG fuse maximum</li> <li>at 240 V for combination switch + gG fuse maximum</li> <li>at 240 V for combination switch + gG fuse maximum</li> <li>at 440 V for combination switch + gG fuse maximum</li> <li>at 690 V for combination switch + gG fuse maximum</li> <li>at 690 V for combination switch + gG fuse maximum</li> <li>at 690 V for combination switch + gG fuse maximum</li> <li>at 690 V for combination switch + gG fuse maximum</li> <li>at 690 V for combination switch + gG fuse maximum</li> <li>at 690 V for combination switch + gG fuse maximum</li> <li>at 690 V for combination switch + gG fuse maximum</li> <li>at 690 V for combination switch + gG fuse maximum</li> <li>at 690 V for combination switch + gG fuse maximum</li> <li>at 690 V for combination switch + gG fuse maximum</li> </ul>	6 kA 3 kA 3 kA 3 kA 2.5 kA2.s 2.5 kA2.s 3 kA2.s fuse gL/gG: 20 A fuse gL/gG: 10 A
<ul> <li>at 440 V by gG fuse rated value</li> <li>at 690 V by gG fuse rated value</li> <li>let-through current with closed switch</li> <li>at 240 V for combination switch + gG fuse maximum</li> <li>at 440 V for combination switch + gG fuse maximum</li> <li>at 690 V for combination switch + gG fuse maximum</li> <li>at 690 V for combination switch + gG fuse maximum</li> <li>at 240 V for combination switch + gG fuse maximum</li> <li>at 240 V for combination switch + gG fuse maximum</li> <li>at 240 V for combination switch + gG fuse maximum</li> <li>at 240 V for combination switch + gG fuse maximum</li> <li>at 440 V for combination switch + gG fuse maximum</li> <li>at 690 V for combination switch + gG fuse maximum</li> <li>at 690 V for combination switch + gG fuse maximum</li> <li>design of the fuse link</li> <li>for short-circuit protection of the main circuit required</li> <li>for short-circuit protection of the auxiliary switch required</li> <li>operational current of upstream fuse rated value</li> </ul>	6 kA 3 kA 3 kA 3 kA 2.5 kA2.s 2.5 kA2.s 3 kA2.s fuse gL/gG: 20 A fuse gL/gG: 10 A 16 A
<ul> <li>at 440 V by gG fuse rated value</li> <li>at 690 V by gG fuse rated value</li> <li>let-through current with closed switch</li> <li>at 240 V for combination switch + gG fuse maximum</li> <li>at 440 V for combination switch + gG fuse maximum</li> <li>at 690 V for combination switch + gG fuse maximum</li> <li>at 690 V for combination switch + gG fuse maximum</li> <li>at 240 V for combination switch + gG fuse maximum</li> <li>at 240 V for combination switch + gG fuse maximum</li> <li>at 240 V for combination switch + gG fuse maximum</li> <li>at 240 V for combination switch + gG fuse maximum</li> <li>at 440 V for combination switch + gG fuse maximum</li> <li>at 690 V for combination switch + gG fuse maximum</li> <li>design of the fuse link</li> <li>for short-circuit protection of the main circuit required</li> <li>for short-circuit protection of the auxiliary switch required</li> <li>operational current at AC according to UL 508/UL 60947-4-1</li> <li>rated value</li> <li>operating voltage at AC at 50/60 Hz according to UL 508/UL</li> </ul>	6 kA 3 kA 3 kA 3 kA 2.5 kA2.s 2.5 kA2.s 3 kA2.s fuse gL/gG: 20 A fuse gL/gG: 10 A 16 A 16 A
<ul> <li>at 440 V by gG fuse rated value</li> <li>at 690 V by gG fuse rated value</li> <li>let-through current with closed switch</li> <li>at 240 V for combination switch + gG fuse maximum</li> <li>at 440 V for combination switch + gG fuse maximum</li> <li>at 690 V for combination switch + gG fuse maximum</li> <li>at 690 V for combination switch + gG fuse maximum</li> <li>at 690 V for combination switch + gG fuse maximum</li> <li>at 240 V for combination switch + gG fuse maximum</li> <li>at 240 V for combination switch + gG fuse maximum</li> <li>at 440 V for combination switch + gG fuse maximum</li> <li>at 690 V for combination switch + gG fuse maximum</li> <li>at 690 V for combination switch + gG fuse maximum</li> <li>design of the fuse link</li> <li>for short-circuit protection of the main circuit required</li> <li>for short-circuit protection of the auxiliary switch required</li> <li>operational current of upstream fuse rated value</li> <li>according UL</li> <li>operating voltage at AC at 50/60 Hz according to UL 508/UL 60947-4-1</li> <li>rated value</li> <li>active power [hp] at AC at 480 V according to UL 508/UL 60947-</li> </ul>	6 kA 3 kA 3 kA 3 kA 2.5 kA2.s 2.5 kA2.s 3 kA2.s fuse gL/gG: 20 A fuse gL/gG: 10 A 16 A 16 A 600 V
<ul> <li>at 440 V by gG fuse rated value</li> <li>at 690 V by gG fuse rated value</li> <li>let-through current with closed switch</li> <li>at 240 V for combination switch + gG fuse maximum</li> <li>at 440 V for combination switch + gG fuse maximum</li> <li>at 690 V for combination switch + gG fuse maximum</li> <li>at 690 V for combination switch + gG fuse maximum</li> <li>at 690 V for combination switch + gG fuse maximum</li> <li>at 240 V for combination switch + gG fuse maximum</li> <li>at 240 V for combination switch + gG fuse maximum</li> <li>at 440 V for combination switch + gG fuse maximum</li> <li>at 690 V for combination switch + gG fuse maximum</li> <li>at 690 V for combination switch + gG fuse maximum</li> <li>design of the fuse link</li> <li>for short-circuit protection of the main circuit required</li> <li>for short-circuit protection of the auxiliary switch required</li> <li>operational current of upstream fuse rated value</li> </ul> according UL <ul> <li>operating voltage at AC at 50/60 Hz according to UL 508/UL 60947-4-1</li> <li>rated value</li> <li>active power [hp] at AC at 480 V according to UL 508/UL 60947-4-1</li> <li>active power [hp] at AC at 600 V according to UL 508/UL 60947-</li> </ul>	6 kA 3 kA 3 kA 3 kA 2.5 kA2.s 2.5 kA2.s 3 kA2.s fuse gL/gG: 20 A fuse gL/gG: 10 A 16 A 16 A 600 V 7.5
<ul> <li>at 440 V by gG fuse rated value</li> <li>at 690 V by gG fuse rated value</li> <li>let-through current with closed switch</li> <li>at 240 V for combination switch + gG fuse maximum</li> <li>at 440 V for combination switch + gG fuse maximum</li> <li>at 690 V for combination switch + gG fuse maximum</li> <li>at 690 V for combination switch + gG fuse maximum</li> <li>at 690 V for combination switch + gG fuse maximum</li> <li>at 240 V for combination switch + gG fuse maximum</li> <li>at 240 V for combination switch + gG fuse maximum</li> <li>at 440 V for combination switch + gG fuse maximum</li> <li>at 690 V for combination switch + gG fuse maximum</li> <li>at 690 V for combination switch + gG fuse maximum</li> <li>design of the fuse link</li> <li>for short-circuit protection of the main circuit required</li> <li>for short-circuit protection of the auxiliary switch required</li> <li>operational current of upstream fuse rated value</li> </ul> according UL <ul> <li>operating voltage at AC at 50/60 Hz according to UL 508/UL 60947-4-1</li> <li>rated value</li> <li>active power [hp] at AC at 480 V according to UL 508/UL 60947-4-1</li> <li>rated value</li> <li>active power [hp] at AC at 600 V according to UL 508/UL 60947-4-1</li> <li>rated value</li> <li>short-time withstand current (SCCR) at 600 V according to UL</li> </ul>	6 kA 3 kA 3 kA 3 kA 2.5 kA2.s 2.5 kA2.s 3 kA2.s fuse gL/gG: 20 A fuse gL/gG: 10 A 16 A 16 A 16 A 10
<ul> <li>at 440 V by gG fuse rated value</li> <li>at 690 V by gG fuse rated value</li> <li>let-through current with closed switch</li> <li>at 240 V for combination switch + gG fuse maximum</li> <li>at 440 V for combination switch + gG fuse maximum</li> <li>at 690 V for combination switch + gG fuse maximum</li> <li>permissible</li> <li>l2t value with closed switch</li> <li>at 240 V for combination switch + gG fuse maximum</li> <li>at 440 V for combination switch + gG fuse maximum</li> <li>at 440 V for combination switch + gG fuse maximum</li> <li>at 690 V for combination switch + gG fuse maximum</li> <li>at 690 V for combination switch + gG fuse maximum</li> <li>at 690 V for combination switch + gG fuse maximum</li> <li>design of the fuse link</li> <li>for short-circuit protection of the main circuit required</li> <li>for short-circuit protection of the auxiliary switch required</li> <li>operational current at AC according to UL 508/UL 60947-4-1</li> <li>rated value</li> <li>active power [hp] at AC at 50/60 Hz according to UL 508/UL 60947-4-1</li> <li>rated value</li> <li>active power [hp] at AC at 600 V according to UL 508/UL 60947-4-1</li> <li>rated value</li> <li>short-time withstand current (SCCR) at 600 V according to UL 508/UL 60947-4-1</li> </ul>	6 kA 3 kA 3 kA 3 kA 2.5 kA2.s 2.5 kA2.s 3 kA2.s fuse gL/gG: 20 A fuse gL/gG: 10 A 16 A 16 A 16 A 10 V 7.5 10 5 kA

Connections	
AWG number as coded connectable conductor cross section solid	
• maximum	6
• minimum	14
type of connectable conductor cross-sections for copper conductor	
• solid	1x (2.5 to 16 mm²)
<ul> <li>finely stranded with core end processing</li> </ul>	1x (2.516 mm²)
• stranded	1x (2.5 to 16 mm <sup>2</sup> )
type of connectable conductor cross-sections for auxiliary contacts	
• solid	2x (0.75 2.5 mm²), 1x 4 mm²
<ul> <li>finely stranded with core end processing</li> </ul>	2x (0.75 1.5 mm²), 1x 2.5 mm²
• stranded	2x (0.75 2.5 mm²), 1x 4 mm²
type of electrical connection	
for main current circuit	box terminal
<ul> <li>for auxiliary contacts</li> </ul>	Box terminals
Mechanical Design	
height	60 mm
width	49 mm
depth	64 mm
type of device	fixed mounting
fastening method	Built-in unit fixed-mounted version
fastening method	
4-hole front mounting	No
<ul> <li>front mounting with central attachment</li> </ul>	No
• rail mounting	Yes
net weight	200 g
Environmental conditions	
ambient temperature during operation	
• minimum	-25 °C
• maximum	55 °C
ambient temperature during storage	
minimum	-25 °C
• maximum	55 °C
General Product Approval	Declaration of Conformity
Constant Founder Approval	Destatation of contonnity
other Environment	
Confirmation Miscellaneous Environmental firmations	

Siemens has decided to exit the Russian market (see here). https://press. lobal/en/pressrelease/

ens-wind-down-russian-business

Siemens is working on the renewal of the current EAC certificates.

Please contact your local Siemens office on the status of validity of the EAC certification if you intend to import or offer to supply these products to an EAC relevant market (other than the sanctioned EAEU member states Russia or Belarus).

Information on the packaging

https://support.industry.siemens.com/cs/ww/en/view/109813875

Information- and Downloadcenter (Catalogs, Brochures,...)

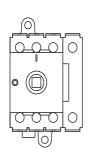
http://www.siemens.com/lowvoltage/catalogs

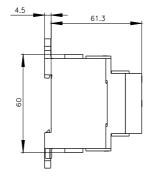
Industry Mall (Online ordering system)


https://mall.industry.siemens.com/mall/en/en/Catalog/product?mlfb=3LD3010-0TL05 Service&Support (Manuals, Certificates, Characteristics, FAQs,...)

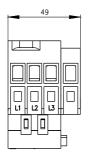
https://support.industry.siemens.com/cs/ww/en/ps/3LD3010-0TL05

Image database (product images, 2D dimension drawings, 3D models, device circuit diagrams, ...)
http://www.automation.siemens.com/bilddb/cax\_en.aspx?mlfb=3LD3010-0TL05
CAx-Online-Generator
http://www.siemens.com/cax
Tender specifications
http://www.siemens.com/specifications









last modified:

6/20/2023 🖸