## **SIEMENS**

Data sheet 3LD2405-1TL13



SENTRON, Switch disconnector 3LD, emergency switching-off switch, 4- pole, lu=250 A, operating power / at AC-23 A 400 V: 132 kW, front-mounted, knob-operated mechanism, red/yellow, 4-hole mounting of the handle

Model	
product brand name	SENTRON
product designation	Switch disconnector
design of the product	EMERGENCY-STOP switch
display version for switch position indicator manual operation	1 ON - 0 OFF
type of switch	front mounted
design of the actuating element	selector switch
color of the actuating element	red
design of handle	knob-operated mechanism, red/yellow
type of the driving mechanism motor drive	No
General technical data	
number of poles	4
size of switch disconnector	5
mechanical service life (operating cycles) typical	100 000
electrical endurance (operating cycles)	
• at AC-23 A at 690 V	6 000
operating frequency maximum	50 1/h
degree of pollution	3
Voltage	
insulation voltage rated value	690 V
surge voltage resistance rated value	8 kV
operating voltage	
at AC rated value	690 V
operating frequency rated value	
• minimum	50 Hz
• maximum	60 Hz
Protection class	
protection class IP	IP65
degree of protection NEMA rating	1, 3R, 4X, 12
protection class IP on the front	IP65
Dissipation	
power loss [W] for rated value of the current at AC in hot operating state per pole	36 W
Main circuit	
operational current	
• at AC-21 at 690 V rated value	250 A
• at AC-21 A at 240 V rated value	250 A
• at AC-21 A at 400 V rated value	250 A
• at AC-21 A at 440 V rated value	250 A
<ul> <li>at AC-23 A at 400 V rated value</li> </ul>	224 A

operating power	
<ul> <li>at AC-23 A at 240 V rated value</li> </ul>	75 kW
<ul> <li>at AC-23 A at 400 V rated value</li> </ul>	132 kW
<ul> <li>at AC-23 A at 440 V rated value</li> </ul>	132 kW
<ul> <li>at AC-23 A at 690 V rated value</li> </ul>	55 kW
<ul> <li>at AC-3 at 240 V rated value</li> </ul>	55 kW
<ul> <li>at AC-3 at 400 V rated value</li> </ul>	110 kW
at AC-3 at 690 V rated value	45 kW
Auxiliary circuit	
number of CO contacts for auxiliary contacts	0
number of NC contacts for auxiliary contacts	0
number of NO contacts for auxiliary contacts	0
operating voltage of auxiliary contacts at AC maximum	500 V
continuous current of the auxiliary contact rated value	10 A
insulation voltage of the auxiliary switch rated value	500 V
Suitability	
suitability for use	
• main switch	Yes
• switch disconnector	Yes
<ul> <li>EMERGENCY OFF switch</li> </ul>	Yes
• safety switch	Yes
<ul> <li>maintenance/repair switch</li> </ul>	Yes
Product details	
product feature can be locked into OFF position	Yes
accessories	
product extension optional	
<ul> <li>motor drive</li> </ul>	No
voltage trigger	No
number of connectable NC contacts for auxiliary contacts attachable maximum	2
number of connectable NO contacts for auxiliary contacts attachable maximum	2
number of connectable CO contacts for auxiliary contacts attachable maximum	0
number of bracket locks maximum	3
hasp thickness of the bracket locks	4 6 mm
Short circuit	
conditional short-circuit current with line-side fuse protection	
at 690 V by gG fuse rated value	50 kA
let-through current with closed switch	
<ul> <li>at 240 V for combination switch + gG fuse maximum</li> </ul>	15 kA
• at 440 V for combination switch + gG fuse maximum	15 kA
• at 690 V for combination switch + gG fuse maximum permissible	15 kA
I2t value with closed switch	
• at 240 V for combination switch + gG fuse maximum	557 kA2.s
• at 440 V for combination switch + gG fuse maximum	557 kA2.s
• at 690 V for combination switch + gG fuse maximum	557 kA2.s
design of the fuse link	
<ul> <li>for short-circuit protection of the main circuit required</li> </ul>	fuse gL/gG: 250 A
for short-circuit protection of the auxiliary switch required	fuse gL/gG: 10 A
operational current of upstream fuse rated value	250 A
according UL	
operational current at AC according to UL 508/UL 60947-4-1 rated value	250 A
operating voltage at AC at 50/60 Hz according to UL 508/UL 60947-4-1 rated value	600 V
active power [hp] at AC at 480 V according to UL 508/UL 60947-4-1 rated value	100
active power [hp] at AC at 600 V according to UL 508/UL 60947-4-1 rated value	75
short-time withstand current (SCCR) at 600 V according to UL 508/UL 60947-4-1	10 kA

continuous current of upstream fuse according to UL rated value	200 A		
type of fuse according to UL	RK5		
Connections			
AWG number as coded connectable conductor cross section solid			
• minimum	1		
maximum	4/0		
type of connectable conductor cross-sections for copper conductor			
• solid	1x (16185mm²)		
<ul> <li>finely stranded with core end processing</li> </ul>	1x (16150mm²)		
• stranded	1x (16185mm²)		
type of connectable conductor cross-sections for auxiliary contacts			
• solid	lateral auxiliary switch 2x (0,75 2,5mm²), 1x 4mm²; front auxiliary switch 1x (0,75 2,5mm²)		
finely stranded with core end processing	lateral auxiliary switch 2x (0,75 1,5mm²), 1x 2,5mm²; front auxiliary switch 1x 2,5mm²		
stranded	lateral auxiliary switch 2x (0,75 2,5mm²), 1x 4mm²; front auxiliary switch 1x (0,75 2,5mm²)		
type of electrical connection			
for main current circuit	box terminal		
<ul> <li>for auxiliary contacts</li> </ul>	connection terminals		
lechanical Design			
height	169 mm		
width	112 mm		
depth	94 mm		
type of device	fixed mounting		
fastening method	Built-in unit fixed-mounted version		
fastening method			
<ul> <li>4-hole front mounting</li> </ul>	Yes		
<ul> <li>front mounting with central attachment</li> </ul>	No		
rail mounting	No		
net weight	2 605 g		
invironmental conditions			
ambient temperature during operation			
• minimum	-25 °C		
• maximum	55 °C		
ambient temperature during storage			
• minimum	-25 °C		
• maximum	55 °C		
General Product Approval		Declaration of Conformity	



Confirmation









Declaration of Conformity

**Test Certificates** 

other

Environment



Type Test Certificates/Test Report

Special Test Certificate Miscellaneous

Confirmation

Environmental Confirmations

Siemens has decided to exit the Russian market (see here).

https://press.siemens.com/global/en/pressrelease/siemens-wind-down-russian-business

Siemens is working on the renewal of the current EAC certificates.

Please contact your local Siemens office on the status of validity of the EAC certification if you intend to import or offer to supply these products to an EAC relevant market (other than the sanctioned EAEU member states Russia or Belarus).

Information on the packaging

https://support.industry.siemens.com/cs/ww/en/view/109813875

Information- and Downloadcenter (Catalogs, Brochures,...)

http://www.siemens.com/lowvoltage/catalogs

Industry Mall (Online ordering system)
https://mall.industry.siemens.com/mall/en/en/Catalog/product?mlfb=3LD2405-1TL13

Service&Support (Manuals, Certificates, Characteristics, FAQs,...)

https://support.industry.siemens.com/cs/ww/en/ps/3LD2405-1TL13

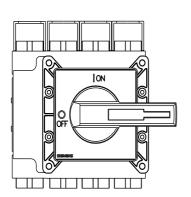
Image database (product images, 2D dimension drawings, 3D models, device circuit diagrams, ...) <a href="http://www.automation.siemens.com/bilddb/cax\_en.aspx?mlfb=3LD2405-1TL13">http://www.automation.siemens.com/bilddb/cax\_en.aspx?mlfb=3LD2405-1TL13</a>

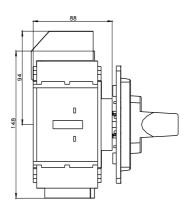
CAx-Online-Generator

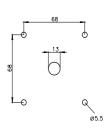
http://www.siemens.com/cax

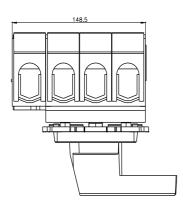
**Tender specifications** 

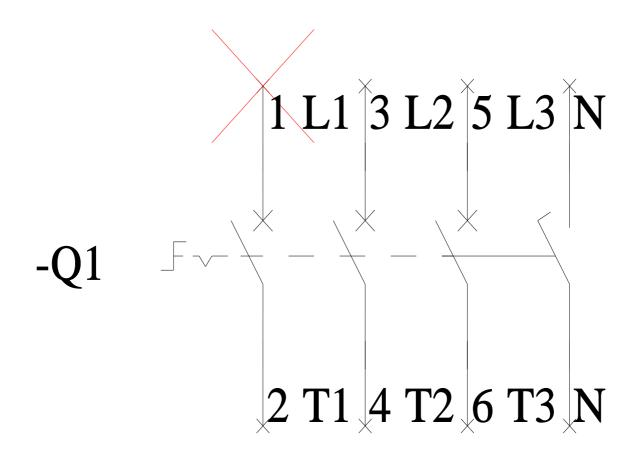
http://www.siemens.com/specifications



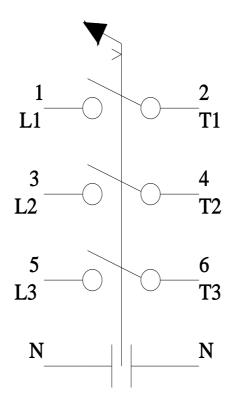








-CI



last modified: 6/20/2023 🖸