SIEMENS

Data sheet

3LD2405-0TK11



SENTRON, Switch disconnector 3LD, main switch, 3-pole, lu=250 A, Operating power / at AC-23 A at 400 V: 132 kW, front-mounted, knob-operated mechanism, black, 4-hole mounting of the handle

product brand name SENTRON product designation Switch disconnector design of the product Main switch display version for switch position indicator manual operation 1 ON + 0 OFF lype of switch front mounted design of the actualing element black operating trickhical data 100 000 electrical endurance (operating cycles) typical 6000 operating tricky maximum 600 V surge oplation voltage rated value 600 V operating voltage etal AC23 ht 600 V operating voltage rated value 60 V op	Model	
design of the product Main switch display version for switch position indicator manual operation 1 ON - 0 OFF type of switch front mounted design of the actuating element selector switch design of the actuating element black size of switch disconnector 5 size of switch disconnector 5 eat Acta 2A at 800 V 6000 operating frequency maximum 50 1/h degree of pollution 3 Votage i at Acta dvalue operating requency rated value 690 V operating requency rated value 690 V operating requency rated value 6	product brand name	SENTRON
display version for switch position indicator manual operation 1 ON - 0 OFF type of switch front mounted design of the actuating element black color of the actuating element black type of the driving mechanism motor drive No Ceneral technical data runwber of poles number of poles 3 size of switch disconnector 5 mechanical service life (operating cycles) typical 100 000 elettrical endurance (operating cycles) typical 60 000 operating frequency maximum 50 1/h degree of pollution 3 Votage Selv V ung votage rated value 690 V surge votage resistance rated value 690 V operating frequency maximum 60 Hz operating rung votage 600 V e at AC rated value 600 V operating rung votage 60 V e at AC rated value 60 V operating rung votage 60 V e at AC rated value 70 Hz operating rung votage 8 kV operating rung votage <td>product designation</td> <td>Switch disconnector</td>	product designation	Switch disconnector
Uppe of switch front mounted design of the actuating element selector switch color of the actuating element black design of the actuating element black design of the actuating element black design of the actuating element black General technical data number of poles size of switch disconnector 5 mechanical service life (operating cycles) typical 100 000 elettrical endurance (operating cycles) 6 • at AC-23 A at 690 V 6 000 operating frequency maximum 50 1/h degree of pollution 3 Voltage 980 V operating voltage resistance rated value 690 V operating voltage 600 V surge voltage resistance rated value 690 V operating frequency rated value 690 V operating voltage 600 V e at AC rated value 690 V operating frequency rated value 600 V operating frequency rated value 600 V operating voltage 1965 e at A	design of the product	Main switch
design of the actuating element selector switch color of the actuating element black design of handle knob-operated mechanism, black type of the driving mechanism motor drive No General technical data 3 number of poles 3 size of switch disconnector 5 mechanical service life (operating cycles) typical 100 000 electrical endurance (operating cycles) typical 6000 operating frequency maximum 50 1/h degree of pollution 3 Voltage 6000 operating frequency maximum 600 V surge voltage resistance rated value 600 V surge voltage rated value 600 V operating requency maximum 600 V operating frequency maximum 600 V operating requency maximum 600 V operating requency maximum 600 V operating requency rated value 8kV operating requency rated value 600 V operating requency rated value 8kV operating requency rated value 600 V operating requency rated value 60 V operating requency rated value 8kV operating requency rated value 70 Hz operating state per pole <t< td=""><td>display version for switch position indicator manual operation</td><td>1 ON - 0 OFF</td></t<>	display version for switch position indicator manual operation	1 ON - 0 OFF
color of the actuating element black design of handle knob-operated mechanism, black type of the driving mechanism motor drive No Concraft technical data	type of switch	front mounted
design of handle knob-operated mechanism, black type of the driving mechanism motor drive No General technical data	design of the actuating element	selector switch
type of the driving mechanism motor drive No General technical data	color of the actuating element	black
General technical data number of poles 3 size of switch disconnector 5 mechanical service life (operating cycles) typical 100 000 electrical endurance (operating cycles) 6 000 operating frequency maximum 50 1/h degree of pollution 3 Voltago 600 V insulation voltage related value 690 V operating voltage resistance rated value 690 V • at AC rated value 690 V operating frequency rated value 690 V operating trace value 690 V operating trace value 60 Hz Protection class IP IP65 degree of protection NEMA rating </td <td>design of handle</td> <td>knob-operated mechanism, black</td>	design of handle	knob-operated mechanism, black
number of poles 3 size of switch disconnector 5 mechanical service life (operating cycles) typical 100 000 electrical endurance (operating cycles) 6 000 operating frequency maximum 60 00 operating frequency maximum 50 1/h degree of pollution 3 Voltage insulation voltage rated value insulation voltage rated value 690 V surge voltage resistance rated value 690 V operating frequency maximum 60 V surge voltage resistance rated value 690 V operating frequency rated value 690 V opticating frequency rated value 60 Hz	type of the driving mechanism motor drive	No
size of switch disconnector 5 mechanical service life (operating cycles) typical 100 000 electrical endurance (operating cycles) • at AC-23 A at 690 V 6000 operating frequency maximum 50 1/h degree of pollution 3 Voltage insulation voltage rated value 690 V surge voltage resistance rated value 8k V operating voltage resistance rated value 690 V operating voltage resistance rated value 690 V operating voltage resistance rated value 690 V operating voltage mesistance rated value 690 V operating requency rated value 690 V operating requency rated value 690 V operating rotage and a state of the current of the current of the current at AC in hot operating state per pole Main circuit operational current • at AC-21 at 240 V rated value 250 A • at AC-21 A at 240 V rated value 250 A • at AC-21 A at 240 V rated value 250 A • at AC-21 A at 240 V rated value 250 A • at AC-21 A at 240 V rated value 250 A	General technical data	
mechanical service life (operating cycles) typical 100 000 electrical endurance (operating cycles) 6 000 operating frequency maximum 50 1/h degree of pollution 3 Voltage 690 V surge voltage resistance rated value 690 V operating voltage resistance rated value 690 V operating voltage resistance rated value 690 V operating voltage 690 V at AC rated value 690 V operating frequency rated value 690 V operating requency rated value 690 V operating frequency rated value 50 Hz operating frequency rated value 50 Hz operation class IP IP65 degree of protection NEMA rating 1, 3R, 4X, 12 protection class IP on the front IP65 Dissipation 36 W more loss [W] for rated value of the current at AC in hot operating state per pole operational current 41 AC-21 at 590 V rated value ot AC-21 at 590 V rated value 250 A	number of poles	3
electrical endurance (operating cycles) • at AC-23 A at 690 V operating frequency maximum degree of pollution 3 Voltage insulation voltage rated value 690 V surge voltage resistance rated value 690 V operating voltage resistance rated value 690 V operating voltage • at AC rated value 690 V operating frequency rated value 60 Hz Protection class IP protection class IP degree of protection NEMA rating power loss [W] for rated value of the current at AC in hot operating state per pole Main circuit operational current • at AC-21 at 400 V rated value 250 A	size of switch disconnector	5
• at AC-23 A at 690 V6 000operating frequency maximum50 1/hdegree of pollution3Voltageinsulation voltage rated value690 Vsurge voltage resistance rated value690 Voperating voltage8 kVoperating voltage690 Voperating voltage690 Voperating requency rated value690 Voperating frequency rated value690 Voperating frequency rated value50 Hz• minimum50 Hz• maximum60 HzProtection classprotection class IPIP65degree of protection NEMA rating1, 3R, 4X, 12protection class IP on the frontIP65Dissipationpower loss [W] for rated value of the current at AC in hot operating state per poleoperational current36 W• at AC-21 at 690 V rated value250 A• at AC-21 At 4400 V rated value250 A• at AC-21 A at 440 V rated value250 A• at AC-21 A at 440 V rated value250 A• at AC-21 A at 440 V rated value250 A• at AC-21 A at 440 V rated value250 A• at AC-21 A at 440 V rated value250 A• at AC-21 A at 440 V rated value250 A• at AC-21 A at 440 V rated value250 A• at AC-21 A at 440 V rated value250 A• at AC-21 A at 440 V rated value250 A• at AC-21 A at 440 V rated value250 A• at AC-21 A at 440 V rated value250 A• at AC-21 A at 440 V	mechanical service life (operating cycles) typical	100 000
operating frequency maximum50 1/hdegree of pollution3Voltage90 Vinsulation voltage rated value690 Vsurge voltage resistance rated value8 kVoperating voltage800 Voperating voltage690 Voperating requency rated value690 Voperating frequency rated value690 Voperating frequency rated value690 Voperating frequency rated value60 HzProtection class1065protection NEMA rating1, 3R, 4X, 12protection class IPIP65degree of protection NEMA rating1965Dissipation36 Woperating state per pole36 WMain circuit250 Aoperational current250 A• at AC-21 at 690 V rated value250 A• at AC-21 A at 440 V rated value250 A• at AC-21 A at 440 V rated value250 A• at AC-21 A at 440 V rated value250 A	electrical endurance (operating cycles)	
degree of pollution 3 Voltage 690 V surge voltage resistance rated value 690 V operating voltage 8 kV operating voltage 690 V operating voltage 690 V operating requency rated value 690 V operating frequency rated value 690 V operation class 12 protection class 12 protection class IP IP65 degree of protection NEMA rating 1, 3R, 4X, 12 protection class IP on the front IP65 Dissipation 36 W power loss [W] for rated value of the current at AC in hot operating state per pole 36 W Main circuit 250 A operational current 250 A ot at AC-21 A to 400 V rated value 250 A ot at AC-21 A at 400 V rated value 250 A ot AC-21 A at 400 V rated value	• at AC-23 A at 690 V	6 000
Voltage insulation voltage rated value 690 V surge voltage resistance rated value 8 kV operating voltage 690 V • at AC rated value 690 V operating frequency rated value 690 V • minimum 50 Hz • maximum 60 Hz Protection class IP IP65 degree of protection NEMA rating 1, 3R, 4X, 12 protection class IP on the front IP65 Dissipation 90 v power loss [W] for rated value of the current at AC in hot operating state per pole 36 W Main circuit operational current • at AC-21 at 800 V rated value 250 A • at AC-21 A at 440 V rated value 250 A • at AC-21 A at 440 V rated value 250 A • at AC-21 A at 440 V rated value 250 A • at AC-21 A at 440 V rated value 250 A	operating frequency maximum	50 1/h
insulation voltage rated value 690 V surge voltage resistance rated value 8 kV operating voltage 690 V • at AC rated value 690 V operating frequency rated value 690 V • minimum 50 Hz • maximum 60 Hz Protection class Protection class IP protection class IP IP65 degree of protection NEMA rating 1, 3R, 4X, 12 protection class IP on the front IP65 Dissipation 36 W power loss [W] for rated value of the current at AC in hot operating state per pole 36 W Main circuit 250 A operational current 250 A • at AC-21 A at 240 V rated value 250 A • at AC-21 A at 440 V rated value 250 A • at AC-21 A at 440 V rated value 250 A • at AC-21 A at 440 V rated value 250 A • at AC-21 A at 440 V rated value 250 A • at AC-21 A at 440 V rated value 250 A • at AC-21 A at 440 V rated value 250 A	degree of pollution	3
surge voltage resistance rated value8 kVoperating voltage690 Voperating frequency rated value690 Voperating frequency rated value50 Hz• minimum60 HzProtection class100 HzProtection class IP1965degree of protection NEMA rating1, 3R, 4X, 12protection class IP on the front1965Dissipation1965Main circuit36 Woperating state per pole36 Wat AC-21 at 690 V rated value250 Ai at AC-21 A at 240 V rated value250 Ai at AC-21 A at 440 V rated value250 Ai at AC-21 A at 440 V rated value250 Ai at AC-21 A at 440 V rated value250 Ai at AC-21 A at 440 V rated value250 Ai at AC-21 A at 440 V rated value250 Ai at AC-21 A at 440 V rated value250 Ai at AC-21 A at 440 V rated value250 Ai at AC-21 A at 440 V rated value250 Ai at AC-21 A at 440 V rated value250 Ai at AC-21 A at 440 V rated value250 Ai at AC-21 A at 440 V rated value250 Ai at AC-21 A at 440 V rated value250 Ai at AC-21 A at 440 V rated value250 Ai at AC-21 A at 440 V rated value250 Ai at AC-21 A at 440 V rated value250 Ai at AC-21 A at 440 V rated value250 Ai at AC-21 A at 440 V rated value250 Ai at AC-21 A at 440 V rated value250 Ai at AC-21 A at 440 V rated value250 Ai at AC-21 A	Voltage	
operating voltage690 Voperating frequency rated value690 Voperating frequency rated value600 V• minimum50 Hz• maximum60 HzProtection classprotection class IPIP65degree of protection NEMA rating1, 3R, 4X, 12protection class IP on the frontIP65DissipationIP65Dissipationpower loss [W] for rated value of the current at AC in hot operating state per poleMain circuit36 Woperational current36 W• at AC-21 at 690 V rated value250 A• at AC-21 A at 240 V rated value250 A• at AC-21 A at 440 V rated value250 A• at AC-21 A at 440 V rated value250 A• at AC-21 A at 440 V rated value250 A• at AC-21 A at 440 V rated value250 A• at AC-21 A at 440 V rated value250 A• at AC-21 A at 440 V rated value250 A• at AC-21 A at 440 V rated value250 A	insulation voltage rated value	690 V
• at AC rated value690 Voperating frequency rated value50 Hz• minimum60 Hz• maximum60 HzProtection classIP65degree of protection NEMA rating1, 3R, 4X, 12protection class IP on the frontIP65degree of protection NEMA rating1, 3R, 4X, 12protection class IP on the frontIP65degree of protection NEMA rating1, 3R, 4X, 12protection class IP on the frontIP65DissipationIP65Dissipation36 Woperating state per pole36 WMain circuit250 A• at AC-21 at 690 V rated value250 A• at AC-21 A at 240 V rated value250 A• at AC-21 A at 400 V rated value250 A• at AC-21 A at 400 V rated value250 A• at AC-21 A at 400 V rated value250 A• at AC-21 A at 440 V rated value250 A• at AC-21 A at 440 V rated value250 A• at AC-21 A at 440 V rated value250 A	surge voltage resistance rated value	8 kV
operating frequency rated value50 Hz• minimum50 Hz• maximum60 HzProtection classprotection class IPIP65degree of protection NEMA rating1, 3R, 4X, 12protection class IP on the frontIP65DissipationIP65Dissipationpower loss [W] for rated value of the current at AC in hot operating state per pole0 perational current36 W• at AC-21 at 690 V rated value250 A• at AC-21 A at 240 V rated value250 A• at AC-21 A at 400 V rated value250 A• at AC-21 A at 440 V rated value250 A• at AC-21 A at 440 V rated value250 A	operating voltage	
• minimum50 Hz• maximum60 HzProtection classIP65protection class IPIP65degree of protection NEMA rating1, 3R, 4X, 12protection class IP on the frontIP65DissipationIP65DissipationIP65Main circuit36 Woperating state per poleS0 V rated value of the current at AC in hot operating state per poleoperational current250 A• at AC-21 A at 240 V rated value250 A• at AC-21 A at 440 V rated value250 A• at AC-21 A at 440 V rated value250 A• at AC-21 A at 440 V rated value250 A• at AC-21 A at 440 V rated value250 A• at AC-21 A at 440 V rated value250 A• at AC-21 A at 440 V rated value250 A• at AC-21 A at 440 V rated value250 A• at AC-21 A at 440 V rated value250 A• at AC-21 A at 440 V rated value250 A	 at AC rated value 	690 V
• maximum60 HzProtection classPprotection class IPIP65degree of protection NEMA rating1, 3R, 4X, 12protection class IP on the frontIP65DissipationIP65DissipationIP65Main circuit36 Woperating state per pole36 Woperational current250 A• at AC-21 A at 240 V rated value250 A• at AC-21 A at 440 V rated value250 A• at AC-21 A at 440 V rated value250 A• at AC-21 A at 440 V rated value250 A	operating frequency rated value	
Protection class protection class IP IP65 degree of protection NEMA rating 1, 3R, 4X, 12 protection class IP on the front IP65 Dissipation IP65 Dissipation 36 W Main circuit 36 W operational current at AC-21 at 690 V rated value • at AC-21 A at 240 V rated value 250 A • at AC-21 A at 400 V rated value 250 A • at AC-21 A at 400 V rated value 250 A • at AC-21 A at 440 V rated value 250 A	• minimum	50 Hz
protection class IPIP65degree of protection NEMA rating1, 3R, 4X, 12protection class IP on the frontIP65Dissipationpower loss [W] for rated value of the current at AC in hot operating state per pole36 WMain circuitoperational current • at AC-21 at 690 V rated valueat AC-21 A at 240 V rated value250 A• at AC-21 A at 400 V rated value250 A• at AC-21 A at 440 V rated value250 A• at AC-21 A at 440 V rated value250 A• at AC-21 A at 440 V rated value250 A• at AC-21 A at 440 V rated value250 A	• maximum	60 Hz
degree of protection NEMA rating1, 3R, 4X, 12protection class IP on the frontIP65Dissipationpower loss [W] for rated value of the current at AC in hot operating state per pole36 WMain circuit36 Woperational current • at AC-21 at 690 V rated value250 Aat AC-21 A at 240 V rated value250 A• at AC-21 A at 400 V rated value250 A• at AC-21 A at 440 V rated value250 A• at AC-21 A at 440 V rated value250 A• at AC-21 A at 440 V rated value250 A• at AC-21 A at 440 V rated value250 A• at AC-21 A at 440 V rated value250 A	Protection class	
protection class IP on the frontIP65DissipationIP65power loss [W] for rated value of the current at AC in hot operating state per pole36 WMain circuitOperational currentoperational current250 A• at AC-21 A at 240 V rated value250 A• at AC-21 A at 400 V rated value250 A• at AC-21 A at 400 V rated value250 A• at AC-21 A at 440 V rated value250 A• at AC-21 A at 440 V rated value250 A• at AC-21 A at 440 V rated value250 A• at AC-21 A at 440 V rated value250 A	protection class IP	IP65
Dissipation power loss [W] for rated value of the current at AC in hot operating state per pole 36 W Main circuit	degree of protection NEMA rating	1, 3R, 4X, 12
power loss [W] for rated value of the current at AC in hot operating state per pole 36 W Main circuit	protection class IP on the front	IP65
operating state per pole Main circuit operational current 250 A • at AC-21 A at 240 V rated value 250 A • at AC-21 A at 240 V rated value 250 A • at AC-21 A at 400 V rated value 250 A • at AC-21 A at 400 V rated value 250 A • at AC-21 A at 400 V rated value 250 A • at AC-21 A at 400 V rated value 250 A	Dissipation	
operational current• at AC-21 at 690 V rated value250 A• at AC-21 A at 240 V rated value250 A• at AC-21 A at 400 V rated value250 A• at AC-21 A at 400 V rated value250 A• at AC-21 A at 440 V rated value250 A		36 W
• at AC-21 at 690 V rated value250 A• at AC-21 A at 240 V rated value250 A• at AC-21 A at 400 V rated value250 A• at AC-21 A at 440 V rated value250 A	Main circuit	
• at AC-21 A at 240 V rated value250 A• at AC-21 A at 400 V rated value250 A• at AC-21 A at 440 V rated value250 A	operational current	
• at AC-21 A at 400 V rated value250 A• at AC-21 A at 440 V rated value250 A	• at AC-21 at 690 V rated value	250 A
• at AC-21 A at 440 V rated value 250 A	• at AC-21 A at 240 V rated value	250 A
	• at AC-21 A at 400 V rated value	250 A
• at AC-23 A at 400 V rated value 224 A	• at AC-21 A at 440 V rated value	250 A
	• at AC-23 A at 400 V rated value	224 A

energting power	
operating power	75 1401
at AC-23 A at 240 V rated value	75 kW
at AC-23 A at 400 V rated value	132 kW
at AC-23 A at 440 V rated value	132 kW
at AC-23 A at 690 V rated value	55 kW
• at AC-3 at 240 V rated value	55 kW
at AC-3 at 400 V rated value	110 kW
at AC-3 at 690 V rated value	45 kW
Auxiliary circuit	0
number of CO contacts for auxiliary contacts	0
number of NC contacts for auxiliary contacts	0
number of NO contacts for auxiliary contacts	0
operating voltage of auxiliary contacts at AC maximum	500 V
continuous current of the auxiliary contact rated value	10 A
insulation voltage of the auxiliary switch rated value	500 V
Suitability	
suitability for use	
• main switch	Yes
• switch disconnector	Yes
EMERGENCY OFF switch	No
safety switch	Yes
maintenance/repair switch	Yes
Product details	
product feature can be locked into OFF position	Yes
accessories	
product extension optional	
motor drive	No
voltage trigger	No
number of connectable NC contacts for auxiliary contacts attachable maximum	3
number of connectable NO contacts for auxiliary contacts attachable maximum	3
number of connectable CO contacts for auxiliary contacts attachable maximum	0
number of bracket locks maximum	3
hasp thickness of the bracket locks	4 6 mm
Short circuit	
conditional short-circuit current with line-side fuse protection	
 at 690 V by gG fuse rated value 	50 kA
let-through current with closed switch	
 at 240 V for combination switch + gG fuse maximum 	15 kA
 at 440 V for combination switch + gG fuse maximum 	15 kA
 at 690 V for combination switch + gG fuse maximum permissible 	15 kA
I2t value with closed switch	
 at 240 V for combination switch + gG fuse maximum 	557 kA2.s
 at 440 V for combination switch + gG fuse maximum 	557 kA2.s
 at 690 V for combination switch + gG fuse maximum 	557 kA2.s
design of the fuse link	
 for short-circuit protection of the main circuit required 	fuse gL/gG: 250 A
 for short-circuit protection of the auxiliary switch required 	fuse gL/gG: 10 A
operational current of upstream fuse rated value	250 A
according UL	
operational current at AC according to UL 508/UL 60947-4-1 rated value	250 A
operating voltage at AC at 50/60 Hz according to UL 508/UL 60947-4-1 rated value	600 V
active power [hp] at AC at 480 V according to UL 508/UL 60947- 4-1 rated value	100
active power [hp] at AC at 600 V according to UL 508/UL 60947- 4-1 rated value	75
short-time withstand current (SCCR) at 600 V according to UL 508/UL 60947-4-1	10 kA

continuous current of upstream fuse according to UL rated value	200 A			
type of fuse according to UL	RK5			
Connections				
AWG number as coded connectable conductor cross section				
solid				
• minimum	1	1		
• maximum	4/0			
type of connectable conductor cross-sections for copper conductor				
• solid	1x (16185mm²)			
 finely stranded with core end processing 	1x (16150mm²)			
stranded	1x (16185mm²)			
type of connectable conductor cross-sections for auxiliary contacts				
• solid	lateral auxiliary switch 2x (0,75 2,5mm ²), 1x 4mm ² ; front auxiliary switch 1x (0,75 2,5mm ²)			
• finely stranded with core end processing	lateral auxiliary switch 2x (0,75 1,5mm ²), 1x 2,5mm ² ; front auxiliary switch 1x 2,5mm ²			
• stranded	lateral auxiliary switch 2x (0,75 2,5mm ²), 1x 4mm ² ; front auxiliary switch 1x (0,75 2,5mm ²)			
type of electrical connection				
for main current circuit	box terminal	box terminal		
 for auxiliary contacts 	connection terminals			
Mechanical Design				
height	169 mm			
width	112 mm			
depth	94 mm			
type of device	fixed mounting			
fastening method	Built-in unit fixed-mounted ve	rsion		
fastening method				
• 4-hole front mounting	Yes			
 front mounting with central attachment 	No			
• rail mounting	No			
net weight	2 092 g			
Environmental conditions	9			
ambient temperature during operation				
• minimum	-25 °C			
• maximum	55 °C			
ambient temperature during storage	00 0			
minimum	-25 °C			
• maximum	55 °C			
General Product Approval	55 6		Declaration of Con-	
			formity	
	"	FAL		
CSA CCC		LIIL	CA	
Declaration of Con- formity Test Certificates	other		Environment	
EG-Konf.	ertific- <u>Miscellaneous</u>	<u>Confirmation</u>	Environmental Con- firmations	
Further information				

Siemens has decided to exit the Russian market (see here). https://press.siemens.com/global/en/pressrelease/siemens-wind-down-russian-business

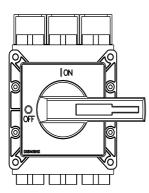
Siemens is working on the renewal of the current EAC certificates.

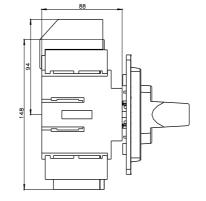
Please contact your local Siemens office on the status of validity of the EAC certification if you intend to import or offer to supply these products to an EAC relevant market (other than the sanctioned EAEU member states Russia or Belarus).

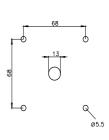
Information on the packaging

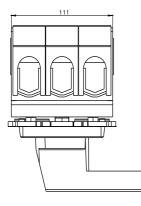
https://support.industry.siemens.com/cs/ww/en/view/109813875 Information- and Downloadcenter (Catalogs, Brochures,...) http://www.siemens.com/lowvoltage/catalogs Industry Mall (Online ordering system) https://mall.industry.siemens.com/mall/en/en/Catalog/product?mlfb=3LD2405-0TK11 Service&Support (Manuals, Certificates, Characteristics, FAQs,...) https://support.industry.siemens.com/cs/ww/en/ps/3LD2405-0TK11 Image database (product images, 2D dimension drawings, 3D models, device circuit diagrams, ...) http://www.automation.siemens.com/bilddb/cax_en.aspx?mlfb=3LD2405-0TK11 CAx-Online-Generator http://www.siemens.com/cax Tender specifications

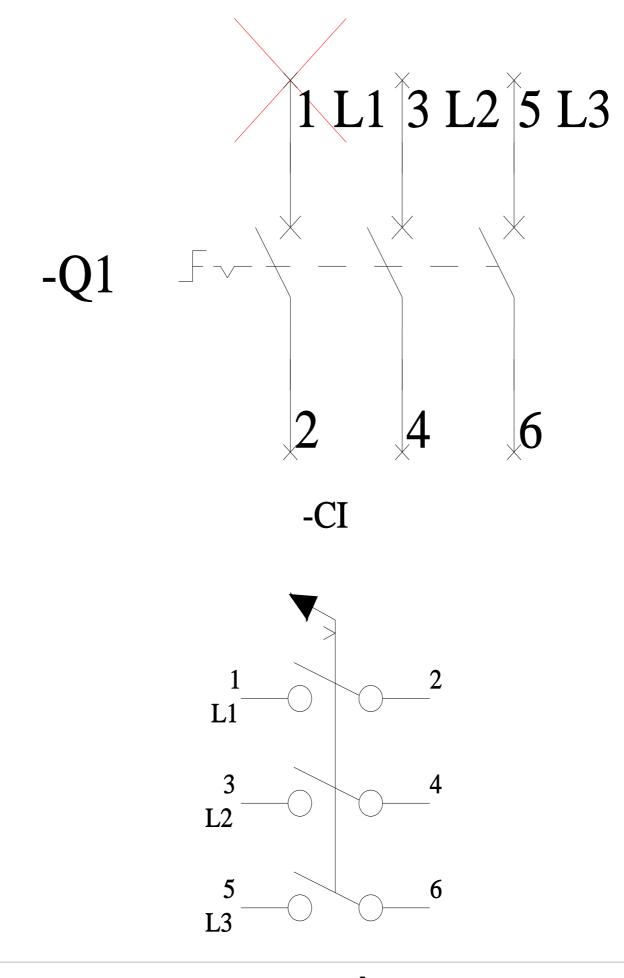
http://www.siemens.com/specifications











last modified:

6/20/2023 🖸