SIEMENS

Data sheet US2:LEN00C004277B



Electrically held lighting contactor, Contactor amp rating 30A, 0 N.C. / 4 N.O. Poles, 277VAC 60HZ coil, Non-combination type, (no disconnect device), Enclosure NEMA type (open), No enclosure

design of the product special product feature Compact design; Finger safe control terminals General technical data weight [ib] Height x Width x Depth [in] 3.55 x 2.45 x 3.96 in touch protection against electrical shock installation attitude [if] at height above sea level maximum ambient temperature [FF] • during operation ambient temperature • during operation ambient temperature • during operation ambient temperature • during operation country of origin Genmany Contactor size of contactor rumber of NC contacts for main contacts upperature of NC contacts for main contacts operating voltage for main current circuit at AC at 60 Hz maximum mechanical service life (operating cycles) of the main contacts yipical contact rating of the main contacts of lighting contactor • with electronic ballast [LED driver] (1 pole per 1 phase) rated value • at tungsten (2 poles per 1 phase) rated value • at ballast (2 poles per 1 phase) rated value • at ballast (2 poles per 1 phase) rated value • at the silast (3 poles per 3 phases) rated value • at resistive load (2 poles per 1 phase) rated value • at resistive load (2 poles per 1 phase) rated value • at resistive load (2 poles per 3 phases) rated value • at resistive load (2 poles per 3 phases) rated value • at resistive load (2 poles per 3 phases) rated value • at resistive load (2 poles per 3 phases) rated value • at resistive load (2 poles per 3 phases) rated value • at resistive load (2 poles per 3 phases) rated value • at resistive load (2 poles per 3 phases) rated value • at resistive load (2 poles per 3 phases) rated value • at resistive load (2 poles per 3 phases) rated value • at resistive load (2 poles per 3 phases) rated value • at resistive load (2 poles per 3 phases) rated value • at resistive load (2 poles per 3 phases) rated value • at resistive load (2 poles per 3 phases) rated value • at resistive load (2 poles per 3 phases) rated value • at resistive load (2 poles per 3 phases) rated value • at resistive load (2 poles per 3 phases) rated value • at resistive lo	product brand name	Class LE
weight [b] 1 ib Height x Width x Depth [in] 3.55 × 2.45 × 3.96 in touch protection against electrical shock Main circuit (finger-safe): Control circuit (finger-safe) installation altitude (fil at height above sea level maximum 6560 ft ambient temperature [*F] • during storage -67 +176 *F • during operation 32 104 *F ambient temperature • during storage -55 +80 *C • during operation 0 40 *C country of origin Germany Contactor size of contactor 30 Amp number of NC contacts for main contacts 4 number of NC contacts for main contacts 0 0 operating voltage for main current circuit at AC at 60 Hz maximum mechanical service life (operating cycles) of the main contacts ypical • at tungsten (1 pole per 1 phase) rated value • at tungsten (2 poles per 1 phase) rated value • at tungsten (2 poles per 1 phase) rated value • at tungsten (2 poles per 1 phase) rated value • at ballast (1 pole per 1 phase) rated value • at ballast (2 poles per 1 phase) rated value • at ballast (2 poles per 1 phase) rated value • at tallast (3 poles per 3 phases) rated value • at tresistive load (6 pole per 1 phase) rated value • at tresistive load (7 pole per 1 phase) rated value • at resistive load (7 pole per 1 phase) rated value • at resistive load (7 pole per 1 phase) rated value • at resistive load (7 pole per 1 phase) rated value • at resistive load (7 pole per 1 phase) rated value • at resistive load (7 pole per 1 phase) rated value • at resistive load (7 pole per 1 phase) rated value • at resistive load (7 pole per 1 phase) rated value • at resistive load (7 pole per 1 phase) rated value • at resistive load (7 pole per 1 phase) rated value • at resistive load (7 pole per 1 phase) rated value • at resistive load (7 pole per 1 phase) rated value • at resistive load (7 pole per 1 phase) rated value • at resistive load (7 pole per 1 phase) rated value • at resistive load (7 pole per 3 phases) rated value • at resistive load (7 pole per 3 phases) rated value • at resistive load (8 poles per 3 phases) rated value • at resist	design of the product	Electrically held lighting contactor
weight [ib] Height x Width x Depth [in] 3.55 × 2.45 × 3.96 in touch protection against electrical shock installation altitude [it] at height above sea level maximum 6560 ft ambient temperature [F] • during operation 32 104 "F • during storage • during operation 32 104 "F ambient temperature • during storage • during operation 0 40 "C country of origin Contactor size of contactor size of contactor of NC contacts for main contacts 4 number of NC contacts for main current circuit at AC at 60 Hz maximum mechanical service life (operating cycles) of the main contacts typical ontact rating of the main contacts of lighting contactor • with electronic ballast (LED driver] (1 pole per 1 phase) rated value • at tungsten (2 poles per 1 phase) rated value • at tall stalls (1 pole per 1 phase) rated value • at ballast (2 poles per 3 phases) rated value • at ballast (2 poles per 1 phase) rated value • at tesistive load (2 poles per 1 phase) rated value • at resistive load (2 poles per 1 phase) rated value • at resistive load (2 poles per 1 phase) rated value • at resistive load (2 poles per 1 phase) rated value • at resistive load (2 poles per 1 phase) rated value • at resistive load (2 poles per 1 phase) rated value • at resistive load (2 poles per 1 phase) rated value • at resistive load (2 poles per 3 phases) rated value • at resistive load (2 poles per 1 phase) rated value • at resistive load (2 poles per 3 phases) rated value • at resistive load (2 poles per 3 phases) rated value • at resistive load (2 poles per 3 phases) rated value • at resistive load (2 poles per 3 phases) rated value • at resistive load (2 poles per 3 phases) rated value • at resistive load (2 poles per 3 phases) rated value • at resistive load (2 poles per 3 phases) rated value • at resistive load (2 poles per 3 phases) rated value • at resistive load (3 poles per 3 phases) rated value • at resistive load (2 poles per 3 phases) rated value • at resistive load (3 poles per 3 phases) rated value • at resistive load (4 poles per 4 pha	special product feature	Compact design; Finger safe control terminals
Height x Width x Depth [in] 13.55 x 2.45 x 3.96 in 15.50 touch protection against electrical shock 15.50 tinstallation altitude [ft] at height above sea level maximum 15.50 during storage 15.50 during operation 1	General technical data	
touch protection against electrical shock installation altitude (If) at height above sea level maximum ambient temperature [*F] • during storage • during operation above the memorature • during storage • during operation ambient temperature • during storage • during operation ambient temperature • during storage • during operation country of origin Germany Contactor size of contactor size of contactor size of contacts for main contacts number of NO contacts for main contacts number of NO contacts for main current circuit at AC at 60 Hz maximum mechanical service life (operating cycles) of the main contacts typical contact rating of the main contacts of lighting contactor • with electronic ballast [LED driver] (1 pole per 1 phase) rated value • at tungsten (2 poles per 1 phase) rated value • at tungsten (3 poles per 3 phases) rated value • at ballast (2 poles per 1 phase) rated value • at ballast (2 poles per 1 phase) rated value • at ballast (3 poles per 3 phases) rated value • at ballast (4 pole per 1 phase) rated value • at ballast (5 poles per 1 phase) rated value • at ballast (5 poles per 1 phase) rated value • at tresistive load (1 pole per 1 phase) rated value • at resistive load (2 poles per 3 phases) rated value • at resistive load (3 poles per 3 phases) rated value • at resistive load (3 poles per 3 phases) rated value • at resistive load (3 poles per 3 phases) rated value • at resistive load (3 poles per 3 phases) rated value • at resistive load (3 poles per 3 phases) rated value • at resistive load (3 poles per 3 phases) rated value • at resistive load (3 poles per 3 phases) rated value • at resistive load (3 poles per 3 phases) rated value • at resistive load (3 poles per 3 phases) rated value • at resistive load (3 poles per 3 phases) rated value • at resistive load (3 poles per 3 phases) rated value • at resistive load (3 poles per 3 phases) rated value • at resistive load (3 poles per 3 phases) rated value • at resistive load (3 poles per 3 phases) rated valu	weight [lb]	1 lb
installation altitude [ft] at height above sea level maximum ambient temperature [Ft] • during storage • during operation 32 104 "F ambient temperature • during storage • during operation 0 40 "C country of origin Germany Contactor size of contactor main contacts 1 number of NC contacts for main contacts operating voltage for main current circuit at AC at 60 Hz maximum mechanical service life (operating cycles) of the main contacts typical contact rating of the main contacts of lighting contactor • with electronic ballast [LED driver] (1 pole per 1 phase) rated value • at tungsten (2 poles per 3 phases) rated value • at tungsten (2 poles per 1 phase) rated value • at tallast (1 pole per 1 phase) rated value • at ballast (1 pole per 1 phase) rated value • at ballast (1 pole per 1 phase) rated value • at ballast (1 pole per 1 phase) rated value • at ballast (1 pole per 2 phases) rated value • at ballast (1 pole per 3 phases) rated value • at ballast (1 pole per 3 phases) rated value • at ballast (2 poles per 3 phases) rated value • at tesistive load (2 poles per 3 phases) rated value • at resistive load (2 poles per 3 phases) rated value • at resistive load (3 poles per 3 phases) rated value • at resistive load (2 poles per 3 phases) rated value • at resistive load (3 poles per 3 phases) rated value • at resistive load (2 poles per 3 phases) rated value • at resistive load (3 poles per 3 phases) rated value • at resistive load (3 poles per 3 phases) rated value • at resistive load (3 poles per 3 phases) rated value • at resistive load (2 poles per 3 phases) rated value • at resistive load (2 poles per 3 phases) rated value • at resistive load (3 poles per 3 phases) rated value • at resistive load (3 poles per 3 phases) rated value • at resistive load (3 poles per 3 phases) rated value • at resistive load (3 poles per 3 phases) rated value • at resistive load (4 pole per lead value) • at resistive load (4 pole per lead value) • at resistive load (4 poles per lead value) • at resistive load (4 poles pe	Height x Width x Depth [in]	3.55 × 2.45 × 3.96 in
ambient temperature [*F] • during storage • during operation ambient temperature • during storage • during operation ambient temperature • during storage • during operation country of origin Germany Contactor size of contactor size of contactor size of contacts for main contacts number of NO contacts for main contacts operating voltage for main current circuit at AC at 60 Hz maximum mechanical service life (operating cycles) of the main contacts typical contact rating of the main contacts of lighting contactor • with electronic ballast [LED driver] (1 pole per 1 phase) rated value • at tungsten (2 poles per 1 phase) rated value • at tungsten (3 poles per 3 phases) rated value • at ballast (1 pole per 1 phase) rated value • at ballast (2 poles per 1 phase) rated value • at ballast (3 poles per 3 phases) rated value • at ballast (1 pole per 1 phase) rated value • at ballast (3 poles per 3 phases) rated value • at ballast (3 poles per 3 phases) rated value • at ballast (4 pole per 1 phase) rated value • at ballast (5 poles per 1 phase) rated value • at ballast (6 poles per 3 phases) rated value • at ballast (7 poles per 1 phase) rated value • at ballast (1 pole per 1 phase) rated value • at resistive load (1 pole per 1 phase) rated value • at resistive load (2 poles per 1 phase) rated value • at resistive load (2 poles per 1 phase) rated value • at resistive load (2 poles per 3 phases) rated value • at resistive load (2 poles per 3 phases) rated value • at resistive load (2 poles per 3 phases) rated value • at resistive load (3 poles per 3 phases) rated value • at resistive load (2 poles per 6 phase) rated value • at resistive load (2 poles per 6 phase) rated value • at resistive load (3 poles per 7 phase) rated value • at resistive load (3 poles per 6 phase) rated value • at resistive load (3 poles per 6 phase) rated value • at resistive load (4 poles per 6 phase) rated value • at resistive load (4 poles per 6 phase) rated value • at resistive load (4 poles per 6 phase	touch protection against electrical shock	Main circuit (finger-safe); Control circuit (finger-safe)
 during storage during operation 32 104 "F ambient temperature during storage 55 +80 "C during operation 0 40 "C country of origin Germany Contactor size of contactor for NO contacts for main contacts number of NO contacts for main contacts quantified for main current circuit at AC at 60 Hz maximum mechanical service life (operating cycles) of the main contacts typical contact rating of the main contacts of lighting contactor with electronic ballast [LED driver] (1 pole per 1 phase) rated value at tungsten (2 poles per 1 phase) rated value at tungsten (2 poles per 1 phase) rated value at tungsten (3 poles per 3 phases) rated value at ballast (1 pole per 1 phase) rated value at ballast (2 poles per 1 phase) rated value at ballast (3 poles per 3 phases) rated value at ballast (3 poles per 1 phase) rated value at ballast (3 poles per 1 phase) rated value at cesistive load (4 pole per 1 phase) rated value at resistive load (2 poles per 1 phase) rated value at resistive load (2 poles per 3 phases) rated value at resistive load (2 poles per 3 phases) rated value at resistive load (2 poles per 3 phases) rated value at resistive load (2 poles per 3 phases) rated value at resistive load (3 poles per 3 phases) rated value at resistive load (2 poles per 3 phases) rated value at resistive load (3 poles per 3 phases) rated value at resistive load (3 poles per 3 phases) rated value at resistive load (3 poles per 3 phases) rated value at resistive load (3 poles per 3 phases) rated value at resistive load (3 poles per 3 phases) rated value at resistive load (5 poles per 1 phase) rated value at resistive load (5 poles pe	installation altitude [ft] at height above sea level maximum	6560 ft
during operation ambient temperature during operation during operation ountry of origin Germany Contactor size of contactor number of NC contacts for main contacts number of NC contacts for main current circuit at AC at 60 Hz maximum mechanical service life (operating cycles) of the main contacts typical contact rating of the main contacts of lighting contactor with electronic ballast [LED driver] (1 pole per 1 phase) rated value at tungsten (2 poles per 1 phase) rated value at tungsten (2 poles per 1 phase) rated value at tungsten (3 poles per 3 phases) rated value at ballast (2 poles per 1 phase) rated value at ballast (2 poles per 1 phase) rated value at ballast (2 poles per 1 phase) rated value at ballast (3 poles per 3 phases) rated value at at ballast (4 pole per 1 phase) rated value at at ballast (5 poles per 1 phase) rated value at at ballast (6 poles per 1 phase) rated value at tablast (7 poles per 1 phase) rated value at tablast (8 poles per 1 phase) rated value at resistive load (7 pole per 1 phase) rated value at resistive load (7 pole per 1 phase) rated value at resistive load (7 pole per 1 phase) rated value at resistive load (7 pole per 1 phase) rated value at resistive load (7 pole per 1 phase) rated value at resistive load (8 poles per 3 phases) rated value at resistive load (7 pole per 1 phase) rated value at resistive load (8 poles per 3 phases) rated value at resistive load (9 poles per 3 phases) rated value at resistive load (7 pole per 1 phase) rated value at resistive load (8 poles per 3 phases) rated value at resistive load (8 poles per 3 phases) rated value at resistive load (8 poles per 6 phase) rated value at resistive load (8 poles per 7 phase) rated value at resistive load (8 poles per 9 phase) rated value at resistive load (8 poles per 9 phase) rated value at resistive load (8 poles per 9 phase) rated value at resistive load (8 poles	ambient temperature [°F]	
ambient temperature • during storage • during operation country of origin Contactor size of contactor size of contacts for main contacts number of NC contacts for main contacts operating voltage for main current circuit at AC at 60 Hz maximum mechanical service life (operating cycles) of the main contacts typical contact rating of the main contacts of lighting contactor • with electronic ballast [LED driver] (1 pole per 1 phase) rated value • at tungsten (1 pole per 1 phase) rated value • at tungsten (2 poles per 1 phase) rated value • at ballast (1 pole per 1 phase) rated value • at ballast (2 poles per 1 phase) rated value • at ballast (3 poles per 3 phases) rated value • at ballast (2 poles per 1 phase) rated value • at ballast (3 poles per 3 phases) rated value • at ballast (3 poles per 3 phases) rated value • at resistive load (1 pole per 1 phase) rated value • at resistive load (1 pole per 1 phase) rated value • at resistive load (2 poles per 1 phase) rated value • at resistive load (2 poles per 3 phases) rated value • at resistive load (3 poles per 3 phases) rated value • at resistive load (3 poles per 3 phases) rated value • at resistive load (3 poles per 3 phases) rated value • at resistive load (3 poles per 3 phases) rated value • at resistive load (3 poles per 3 phases) rated value • at resistive load (3 poles per 3 phases) rated value • at resistive load (3 poles per 3 phases) rated value • at resistive load (5 poles per 1 phase) rated value • at resistive load (6 poles per 1 phase) rated value • at resistive load (7 poles per 3 phases) rated value • at resistive load (8 poles per 3 phases) rated value • at resistive load (1 poles per 3 phases) rated value • at resistive load (1 poles per 3 phases) rated value • at resistive load (2 poles per 1 phase) rated value • at resistive load (3 poles per 3 phases) rated value • at resistive load (1 poles per 3 phases) rated value • at resistive load (2 poles per 3 phases) rated value • at resistive load (3 poles per	 during storage 	-67 +176 °F
 during storage during operation 0 40 °C country of origin Germany Contactor size of contactor number of NO contacts for main contacts 4 number of NC contacts for main contacts 0 operating voltage for main current circuit at AC at 60 Hz maximum mechanical service life (operating cycles) of the main contacts typical contact rating of the main contacts of lighting contactor with electronic ballast [LED driver] (1 pole per 1 phase) rated value at tungsten (1 pole per 1 phase) rated value at tungsten (2 poles per 1 phase) rated value at tungsten (3 poles per 3 phases) rated value at ballast (1 pole per 1 phase) rated value at ballast (2 poles per 1 phase) rated value at ballast (3 poles per 3 phases) rated value at ballast (3 poles per 3 phases) rated value at resistive load (1 pole per 1 phase) rated value at resistive load (2 poles per 1 phase) rated value at resistive load (2 poles per 1 phase) rated value at resistive load (3 poles per 3 phases) rated value at resistive load (3 poles per 3 phases) rated value at resistive load (3 poles per 3 phases) rated value at resistive load (3 poles per 3 phases) rated value at resistive load (3 poles per 3 phases) rated value at resistive load (3 poles per 3 phases) rated value at resistive load (3 poles per 3 phases) rated value at resistive load (5 poles per 1 phase) rated value at resistive load (6 poles per 1 phase) rated value at resistive load (7 poles per 1 phase) rated value at resistive load (8 poles per 3 phases) rated value at resistive load (7 poles per 1 phase) rated value at resistive load (8 poles per 3 phases) rated value at resistive load (8 poles per 3 phases) rated value at resistive load	during operation	32 104 °F
during operation country of origin Germany Contactor size of contactor number of NO contacts for main contacts number of NC contacts for main contacts operating voltage for main current circuit at AC at 60 Hz maximum mechanical service life (operating cycles) of the main contacts typical contact rating of the main contacts of lighting contactor • with electronic ballast [LED driver] (1 pole per 1 phase) rated value • at tungsten (1 pole per 1 phase) rated value • at tungsten (2 poles per 1 phase) rated value • at tungsten (2 poles per 3 phases) rated value • at ballast (1 pole per 1 phase) rated value • at ballast (2 poles per 1 phase) rated value • at ballast (2 poles per 1 phase) rated value • at ballast (3 poles per 3 phases) rated value • at resistive load (1 pole per 1 phase) rated value • at resistive load (2 poles per 1 phase) rated value • at resistive load (3 poles per 3 phases) rated value • at resistive load (3 poles per 3 phases) rated value • at resistive load (3 poles per 3 phases) rated value • at resistive load (3 poles per 3 phases) rated value • at resistive load (3 poles per 3 phases) rated value • at resistive load (3 poles per 3 phases) rated value • at resistive load (5 poles per 1 phase) rated value • at resistive load (6 poles per 1 phase) rated value • at resistive load (7 poles per 1 phase) rated value • at resistive load (8 poles per 1 phase) rated value • at resistive load (7 poles per 1 phase) rated value • at resistive load (8 poles per 1 phase) rated value • at resistive load (1 pole per 1 phase) rated value • at resistive load (1 poles per 1 phase) rated value • at resistive load (1 poles per 1 phase) rated value • at resistive load (2 poles per 1 phase) rated value • at resistive load (8 poles per 1 phase) rated value • at resistive load (9 poles per 1 phase) rated value • at resistive load (1 poles per 1 phase) rated value • at resistive load (1 poles per 1 phase) rated value • at resistive load (1 poles per 1 phase) rate	ambient temperature	
country of origin Contactor size of contactor number of NO contacts for main contacts operating voltage for main current circuit at AC at 60 Hz maximum mechanical service life (operating cycles) of the main contacts ontact rating of the main contacts of lighting contactor • with electronic ballast [LED driver] (1 pole per 1 phase) rated value • at tungsten (1 pole per 1 phase) rated value • at tungsten (2 poles per 1 phase) rated value • at tungsten (3 poles per 3 phases) rated value • at ballast (1 pole per 1 phase) rated value • at ballast (1 pole per 1 phase) rated value • at ballast (2 poles per 1 phase) rated value • at ballast (3 poles per 3 phases) rated value • at ballast (3 poles per 3 phases) rated value • at tallast (3 poles per 1 phase) rated value • at resistive load (1 pole per 1 phase) rated value • at resistive load (2 poles per 1 phase) rated value • at resistive load (3 poles per 3 phases) rated value • at resistive load (3 poles per 3 phases) rated value • at resistive load (3 poles per 3 phases) rated value • at resistive load (3 poles per 3 phases) rated value • at resistive load (3 poles per 3 phases) rated value • at resistive load (3 poles per 3 phases) rated value • at resistive load (3 poles per 3 phases) rated value • at resistive load (3 poles per 3 phases) rated value • at resistive load (5 poles per 1 phase) rated value • at resistive load (5 poles per 1 phase) rated value • at resistive load (5 poles per 1 phase) rated value • at resistive load (6 poles per 1 phase) rated value • at resistive load (7 poles per 1 phase) rated value • at resistive load (6 poles per 1 phase) rated value • at resistive load (7 poles per 1 phase) rated value • at resistive load (8 poles per 1 phase) rated value • at resistive load (8 poles per 1 phase) rated value • at resistive load (8 poles per 1 phase) rated value • at resistive load (8 poles per 1 phase) rated value • at resistive load (8 poles per 1 phase) rated value • at resistive load (8 poles per 1 phase) r	 during storage 	-55 +80 °C
size of contactor number of NO contacts for main contacts number of NO contacts for main contacts operating voltage for main current circuit at AC at 60 Hz maximum mechanical service life (operating cycles) of the main contacts typical contact rating of the main contacts of lighting contactor • with electronic ballast [LED driver] (1 pole per 1 phase) rated value • at tungsten (1 pole per 1 phase) rated value • at tungsten (2 poles per 1 phase) rated value • at tungsten (3 poles per 3 phases) rated value • at ballast (1 pole per 1 phase) rated value • at ballast (2 poles per 1 phase) rated value • at ballast (2 poles per 1 phase) rated value • at ballast (3 poles per 3 phases) rated value • at ballast (3 poles per 3 phases) rated value • at resistive load (1 pole per 1 phase) rated value • at resistive load (1 pole per 1 phase) rated value • at resistive load (2 poles per 1 phase) rated value • at resistive load (3 poles per 3 phases) rated value • at resistive load (3 poles per 3 phases) rated value • at resistive load (3 poles per 3 phases) rated value • at resistive load (3 poles per 3 phases) rated value • at resistive load (3 poles per 3 phases) rated value • at resistive load (5 poles per 1 phase) rated value • at resistive load (5 poles per 1 phase) rated value • at resistive load (5 poles per 1 phase) rated value • at resistive load (7 pole per 1 phase) rated value • at resistive load (8 poles per 3 phases) rated value • at resistive load (1 pole per 1 phase) rated value • at resistive load (1 pole per 1 phase) rated value • at resistive load (1 pole per 1 phase) rated value • at resistive load (1 pole per 1 phase) rated value • at resistive load (1 pole per 1 phase) rated value • at resistive load (1 pole per 1 phase) rated value • at resistive load (1 pole per 1 phase) rated value • at resistive load (1 pole per 1 phase) rated value • at resistive load (1 pole per 1 phase) rated value • at resistive load (1 pole per 1 phase) rated value • at resistive load (1 pole	during operation	0 40 °C
size of contactor number of NO contacts for main contacts number of NC contacts for main contacts operating voltage for main current circuit at AC at 60 Hz maximum mechanical service life (operating cycles) of the main contacts typical contact rating of the main contacts of lighting contactor • with electronic ballast [LED driver] (1 pole per 1 phase) rated value • at tungsten (1 pole per 1 phase) rated value • at tungsten (2 poles per 1 phase) rated value • at tungsten (3 poles per 3 phases) rated value • at ballast (1 pole per 1 phase) rated value • at ballast (1 pole per 1 phase) rated value • at ballast (3 poles per 3 phases) rated value • at ballast (2 poles per 1 phase) rated value • at ballast (2 poles per 1 phase) rated value • at contact rating of loop eper 1 phase) rated value • at resistive load (1 pole per 1 phase) rated value • at resistive load (2 poles per 1 phase) rated value • at resistive load (2 poles per 1 phase) rated value • at resistive load (3 poles per 3 phases) rated value • at resistive load (3 poles per 3 phases) rated value • at resistive load (3 poles per 3 phases) rated value • at resistive load (3 poles per 3 phases) rated value • at resistive load (5 poles per 1 phase) rated value • at resistive load (6000 2p 1ph • at resistive load (7 pole per 1 phase) rated value • at resistive load (8 poles per 3 phases) rated value • at resistive load (9 poles per 3 phases) rated value • at resistive load (1 pole per 1 phase) rated value • at resistive load (1 pole per 1 phase) rated value • at resistive load (1 pole per 1 phase) rated value • at resistive load (1 pole per 1 phase) rated value • at resistive load (1 pole per 1 phase) rated value • at resistive load (2 poles per 3 phases) rated value • at resistive load (1 pole per 1 phase) rated value • at resistive load (1 pole per 1 phase) rated value • at resistive load (1 pole per 1 phase) rated value • at resistive load (1 pole per 1 phase) rated value • at resistive load (1 pole per 1 phase) rated	country of origin	Germany
number of NO contacts for main contacts number of NC contacts for main contacts operating voltage for main current circuit at AC at 60 Hz maximum mechanical service life (operating cycles) of the main contacts typical contact rating of the main contacts of lighting contactor • with electronic ballast [LED driver] (1 pole per 1 phase) rated value • at tungsten (1 pole per 1 phase) rated value • at tungsten (2 poles per 1 phase) rated value • at tungsten (3 poles per 3 phases) rated value • at ballast (1 pole per 1 phase) rated value • at ballast (2 poles per 1 phase) rated value • at ballast (3 poles per 3 phases) rated value • at ballast (3 poles per 1 phase) rated value • at ballast (3 poles per 1 phase) rated value • at ballast (3 poles per 1 phase) rated value • at cesistive load (1 pole per 1 phase) rated value • at resistive load (2 poles per 1 phase) rated value • at resistive load (2 poles per 3 phases) rated value • at resistive load (3 poles per 3 phases) rated value • at resistive load (3 poles per 3 phases) rated value • at resistive load (3 poles per 3 phases) rated value • at resistive load (3 poles per 3 phases) rated value • at resistive load (3 poles per 3 phases) rated value • at resistive load (3 poles per 3 phases) rated value • at resistive load (3 poles per 3 phases) rated value • at resistive load (3 poles per 3 phases) rated value • at resistive load (3 poles per 3 phases) rated value • at mumber of NC contacts at contactor for auxiliary contacts number of NO contacts at contactor for auxiliary contacts number of total auxiliary contacts maximum 4 contact rating of auxiliary contacts of contactor according to UL A600 / Q600	Contactor	
number of NC contacts for main contacts operating voltage for main current circuit at AC at 60 Hz maximum mechanical service life (operating cycles) of the main contacts typical contact rating of the main contacts of lighting contactor • with electronic ballast [LED driver] (1 pole per 1 phase) rated value • at tungsten (1 pole per 1 phase) rated value • at tungsten (2 poles per 1 phase) rated value • at tungsten (3 poles per 3 phases) rated value • at ballast (1 pole per 1 phase) rated value • at ballast (2 poles per 1 phase) rated value • at ballast (2 poles per 1 phase) rated value • at ballast (3 poles per 3 phases) rated value • at ballast (3 poles per 1 phase) rated value • at ballast (3 poles per 1 phase) rated value • at cesistive load (1 pole per 1 phase) rated value • at resistive load (1 pole per 1 phase) rated value • at resistive load (2 poles per 1 phase) rated value • at resistive load (3 poles per 3 phases) rated value • at resistive load (3 poles per 3 phases) rated value • at resistive load (3 poles per 3 phases) rated value • at resistive load (3 poles per 3 phases) rated value • at resistive load (3 poles per 3 phases) rated value • at resistive load (3 poles per 3 phases) rated value • at resistive load (3 poles per 3 phases) rated value • at resistive load (3 poles per 3 phases) rated value • at resistive load (3 poles per 3 phases) rated value • at resistive load (3 poles per 3 phases) rated value • at mumber of NC contacts at contactor for auxiliary contacts number of NO contacts at contactor for auxiliary contacts number of total auxiliary contacts maximum 4 contact rating of auxiliary contacts of contactor according to UL A600 / Q600	size of contactor	30 Amp
operating voltage for main current circuit at AC at 60 Hz maximum mechanical service life (operating cycles) of the main contacts typical contact rating of the main contacts of lighting contactor • with electronic ballast [LED driver] (1 pole per 1 phase) rated value • at tungsten (1 pole per 1 phase) rated value • at tungsten (2 poles per 1 phase) rated value • at tungsten (3 poles per 3 phases) rated value • at ballast (1 pole per 1 phase) rated value • at ballast (2 poles per 1 phase) rated value • at ballast (2 poles per 1 phase) rated value • at ballast (2 poles per 1 phase) rated value • at ballast (2 poles per 1 phase) rated value • at ballast (3 poles per 3 phases) rated value • at cresistive load (1 pole per 1 phase) rated value • at resistive load (2 poles per 1 phase) rated value • at resistive load (2 poles per 1 phase) rated value • at resistive load (3 poles per 1 phase) rated value • at resistive load (3 poles per 1 phase) rated value • at resistive load (3 poles per 1 phase) rated value • at resistive load (3 poles per 1 phase) rated value • at resistive load (3 poles per 1 phase) rated value • at resistive load (3 poles per 1 phase) rated value • at resistive load (3 poles per 1 phase) rated value • at resistive load (3 poles per 1 phase) rated value • at resistive load (3 poles per 1 phase) rated value • at resistive load (3 poles per 3 phases) rated value • at resistive load (3 poles per 3 phases) rated value • at resistive load (3 poles per 3 phases) rated value • at resistive load (4 poles per 1 phase) rated value • at resistive load (5 poles per 1 phase) rated value • at resistive load (600 V 2p 1ph • at resistive load (7 poles per 1 phase) rated value • at resistive load (8 poles per 1 phase) rated value • at resistive load (8 poles per 1 phase) rated value • at resistive load (8 poles per 1 phase) rated value • at resistive load (8 poles per 1 phase) rated value • at resistive load (8 poles per 1 phase) rated value • at resistive load (8 poles per 1 p	number of NO contacts for main contacts	4
mechanical service life (operating cycles) of the main contacts typical contact rating of the main contacts of lighting contactor • with electronic ballast [LED driver] (1 pole per 1 phase) rated value • at tungsten (1 pole per 1 phase) rated value • at tungsten (2 poles per 1 phase) rated value • at tungsten (3 poles per 3 phases) rated value • at tungsten (3 poles per 3 phases) rated value • at ballast (1 pole per 1 phase) rated value • at ballast (2 poles per 1 phase) rated value • at ballast (2 poles per 1 phase) rated value • at ballast (2 poles per 1 phase) rated value • at ballast (3 poles per 3 phases) rated value • at resistive load (1 pole per 1 phase) rated value • at resistive load (2 poles per 1 phase) rated value • at resistive load (2 poles per 1 phase) rated value • at resistive load (3 poles per 3 phases) rated value • at resistive load (3 poles per 3 phases) rated value • at resistive load (3 poles per 3 phases) rated value • at resistive load (3 poles per 3 phases) rated value • at resistive load (5 poles per 1 phase) rated value • at resistive load (6 poles per 1 phase) rated value • at resistive load (7 pole per 1 phase) rated value • at resistive load (8 poles per 3 phases) rated value • at resistive load (8 poles per 3 phases) rated value • at resistive load (8 poles per 3 phases) rated value • at resistive load (8 poles per 3 phases) rated value • at resistive load (8 poles per 3 phases) rated value • at resistive load (9 poles per 1 phase) rated value • at resistive load (1 pole per 1 phase) rated value • at resistive load (1 pole per 1 phase) rated value • at resistive load (1 pole per 1 phase) rated value • at resistive load (2 poles per 1 phase) rated value • at resistive load (1 pole per 1 phase) rated value • at resistive load (2 poles per 1 phase) rated value • at resistive load (1 pole per 1 phase) rated value • at resistive load (1 pole per 1 phase) rated value • at resistive load (2 poles per 3 phases) rated value • at resistive load (1 pole	number of NC contacts for main contacts	0
contact rating of the main contacts of lighting contactor • with electronic ballast [LED driver] (1 pole per 1 phase) rated value • at tungsten (1 pole per 1 phase) rated value • at tungsten (2 poles per 1 phase) rated value • at tungsten (3 poles per 3 phases) rated value • at ballast (1 pole per 1 phase) rated value • at ballast (2 poles per 1 phase) rated value • at ballast (2 poles per 1 phase) rated value • at ballast (2 poles per 3 phases) rated value • at ballast (3 poles per 3 phases) rated value • at ballast (2 poles per 1 phase) rated value • at resistive load (1 pole per 1 phase) rated value • at resistive load (2 poles per 1 phase) rated value • at resistive load (3 poles per 3 phases) rated value • at resistive load (3 poles per 3 phases) rated value • at resistive load (3 poles per 3 phases) rated value • at resistive load (3 poles per 3 phases) rated value • at resistive load (3 poles per 3 phases) rated value • at resistive load (3 poles per 3 phases) rated value • at resistive load (3 poles per 3 phases) rated value • at resistive load (3 poles per 3 phases) rated value • at resistive load (3 poles per 3 phases) rated value • at resistive load (3 poles per 3 phases) rated value • at resistive load (3 poles per 3 phases) rated value • at resistive load (3 poles per 3 phases) rated value • at resistive load (3 poles per 3 phases) rated value • at resistive load (3 poles per 3 phases) rated value • at resistive load (3 poles per 3 phases) rated value • at resistive load (4 poles per 3 phases) rated value • at resistive load (6 poles per 3 phases) rated value • at resistive load (6 poles per 3 phases) rated value • at resistive load (6 poles per 3 phases) rated value • at resistive load (7 poles per 3 phases) rated value • at resistive load (8 poles per 3 phases) rated value • at resistive load (9 poles per 3 phases) rated value • at resistive load (1 poles per 3 phases) rated value • at resistive load (1 poles per 3 phases) rated value • at resistive load (1 po		600 V
 with electronic ballast [LED driver] (1 pole per 1 phase) rated value at tungsten (1 pole per 1 phase) rated value at tungsten (2 poles per 1 phase) rated value at tungsten (3 poles per 3 phases) rated value at tungsten (3 poles per 3 phases) rated value at ballast (1 pole per 1 phase) rated value at ballast (2 poles per 1 phase) rated value at ballast (2 poles per 1 phase) rated value at ballast (3 poles per 3 phases) rated value at ballast (3 poles per 3 phases) rated value at resistive load (1 pole per 1 phase) rated value at resistive load (2 poles per 1 phase) rated value at resistive load (3 poles per 3 phases) rated value at resistive load (3 poles per 3 phases) rated value at resistive load (3 poles per 3 phases) rated value at resistive load (3 poles per 3 phases) rated value at resistive load (3 poles per 3 phases) rated value at resistive load (3 poles per 3 phases) rated value at resistive load (3 poles per 3 phases) rated value at resistive load (3 poles per 3 phases) rated value at resistive load (3 poles per 3 phases) rated value at resistive load (3 poles per 3 phases) rated value at resistive load (3 poles per 3 phases) rated value at resistive load (3 poles per 3 phases) rated value at resistive load (3 poles per 3 phases) rated value at resistive load (3 poles per 3 phases) rated value at resistive load (4 poles per 3 phases) rated value at resistive load (5 poles per 3 phases) rated value at resistive load (6 poles per 3 phases) rated value at resistive load (6 poles per 3 phases) rated value at resistive load (7 poles per 3 phases) rated value at resistive load (7 poles per 3 phases) rated value at resistive load (7 poles per 3 phases) rated value at resistive load (7 poles per 3 phases) ra		10000000
rated value • at tungsten (1 pole per 1 phase) rated value • at tungsten (2 poles per 1 phase) rated value • at tungsten (3 poles per 3 phases) rated value • at tungsten (3 poles per 3 phases) rated value • at ballast (1 pole per 1 phase) rated value • at ballast (2 poles per 1 phase) rated value • at ballast (2 poles per 1 phase) rated value • at ballast (3 poles per 3 phases) rated value • at resistive load (1 pole per 1 phase) rated value • at resistive load (2 poles per 1 phase) rated value • at resistive load (2 poles per 1 phase) rated value • at resistive load (3 poles per 3 phases) rated value • at resistive load (3 poles per 3 phases) rated value • at resistive load (3 poles per 3 phases) rated value • at resistive load (3 poles per 3 phases) rated value • at resistive load (3 poles per 3 phases) rated value • at resistive load (3 poles per 3 phases) rated value • at resistive load (3 poles per 3 phases) rated value • at resistive load (3 poles per 3 phases) rated value • at resistive load (3 poles per 3 phases) rated value • at resistive load (3 poles per 3 phases) rated value • at resistive load (4 poles per 3 phases) rated value • at resistive load (5 poles per 3 phases) rated value • at resistive load (6 poles per 3 phases) rated value • at resistive load (6 poles per 3 phases) rated value • at resistive load (7 poles per 3 phases) rated value • at resistive load (8 poles per 3 phases) rated value • at Resistive load (9 poles per 3 phases) rated value • at Resistive load (9 poles per 3 phases) rated value • at Resistive load (9 poles per 3 phases) rated value • at Resistive load (9 poles per 3 phases) rated value • at Resistive load (9 poles per 3 phases) rated value • at Resistive load (9 poles per 3 phases) rated value • at Resistive load (9 poles per 3 phases) rated value • at Resistive load (9 poles per 3 phases) rated value • at Resistive load (9 poles per 3 phases) rated value • at Resistive load (9 poles per 3 phases) rated value • at Resistive load (9 p	contact rating of the main contacts of lighting contactor	
 at tungsten (2 poles per 1 phase) rated value at tungsten (3 poles per 3 phases) rated value at ballast (1 pole per 1 phase) rated value at ballast (2 poles per 1 phase) rated value at ballast (2 poles per 1 phase) rated value at ballast (3 poles per 3 phases) rated value at cesistive load (1 pole per 1 phase) rated value at resistive load (2 poles per 1 phase) rated value at resistive load (2 poles per 1 phase) rated value at resistive load (3 poles per 3 phases) rated value at resistive load (3 poles per 3 phases) rated value at resistive load (3 poles per 3 phases) rated value at resistive load (3 poles per 3 phases) rated value at resistive load (3 poles per 3 phases) rated value at resistive load (3 poles per 3 phases) rated value at resistive load (3 poles per 3 phases) rated value at resistive load (3 poles per 3 phases) rated value at resistive load (3 poles per 3 phases) rated value at resistive load (3 poles per 3 phases) rated value at resistive load (3 poles per 3 phases) rated value at resistive load (4 poles per 3 phases) rated value at resistive load (6 poles per 3 phases) rated value at resistive load (6 poles per 3 phases) rated value at resistive load (6 poles per 3 phases) rated value at resistive load (7 poles per 3 phases) rated value at resistive load (8 poles per 3 phases) rated value at resistive load (8 poles per 1 phase) rated value at resistive load (8 poles per 1 phase) rated value at resistive load (8 poles per 1 phase) rated value at resistive load (8 poles per 1 phase) rated value at resistive load (8 poles per 1 phase) rated value at resistive load (8 poles per 1 phase) rated value at resistive load (8 poles per 1 phase) rated value at resistive load (8 poles per 1 phase) rated v		16A @120V / 8A @277V 1p 1ph
 at tungsten (3 poles per 3 phases) rated value at ballast (1 pole per 1 phase) rated value at ballast (2 poles per 1 phase) rated value at ballast (3 poles per 3 phases) rated value at ballast (3 poles per 3 phases) rated value at resistive load (1 pole per 1 phase) rated value at resistive load (2 poles per 1 phase) rated value at resistive load (2 poles per 1 phase) rated value at resistive load (3 poles per 3 phases) rated value at resistive load (3 poles per 3 phases) rated value at resistive load (5 poles per 3 phases) rated value at resistive load (6 poles per 3 phases) rated value at resistive load (7 poles per 3 phases) rated value at resistive load (8 poles per 3 phases) rated value at resistive load (8 poles per 3 phases) rated value at resistive load (8 poles per 3 phases) rated value at resistive load (8 poles per 3 phases) rated value at resistive load (8 poles per 3 phases) rated value at resistive load (9 poles per 3 phases) rated value at resistive load (9 poles per 3 phases) rated value at resistive load (9 poles per 3 phases) rated value at resistive load (9 poles per 3 phases) rated value at resistive load (9 poles per 3 phases) rated value at resistive load (9 poles per 1 phase) rated value at resistive load (9 poles per 1 phase) rated value at resistive load (9 poles per 1 phase) rated value at resistive load (9 poles per 1 phase) rated value at resistive load (9 poles per 1 phase) rated value at resistive load (9 poles per 1 phase) rated value at resistive load (9 poles per 1 phase) rated value at resistive load (9 poles per 1 phase) rated value at resistive load (9 poles per 1 phase) rated value at resistive load (9 poles per 1 phase) rated value at resistive load (9 poles per 1 phase) ra	 at tungsten (1 pole per 1 phase) rated value 	30A @277V 1p 1ph
 at ballast (1 pole per 1 phase) rated value at ballast (2 poles per 1 phase) rated value at ballast (3 poles per 3 phases) rated value at resistive load (1 pole per 1 phase) rated value at resistive load (2 poles per 1 phase) rated value at resistive load (2 poles per 1 phase) rated value at resistive load (3 poles per 3 phases) rated value at resistive load (3 poles per 3 phases) rated value at resistive load (3 poles per 3 phases) rated value at resistive load (5 poles per 3 phases) rated value at resistive load (6 poles per 3 phases) rated value at resistive load (7 poles per 3 phases) rated value at resistive load (8 poles per 3 phases) rated value at resistive load (8 poles per 3 phases) rated value at resistive load (8 poles per 3 phases) rated value at resistive load (8 poles per 3 phases) rated value at resistive load (8 poles per 3 phases) rated value at resistive load (8 poles per 3 phases) rated value at resistive load (8 poles per 3 phases) rated value at resistive load (8 poles per 3 phases) rated value at resistive load (8 poles per 3 phases) rated value at resistive load (8 poles per 3 phases) rated value at resistive load (8 poles per 3 phases) rated value at resistive load (8 poles per 3 phases) rated value at resistive load (8 poles per 3 phases) rated value at resistive load (8 poles per 1 phase) rated value at resistive load (8 poles per 1 phase) rated value at resistive load (8 poles per 1 phase) rated value at resistive load (8 poles per 1 phase) rated value at resistive load (8 poles per 1 phase) rated value at resistive load (8 poles per 1 phase) rated value at resistive load (8 poles per 1 phase) rated value at resistive load (8 poles per 1 phase) rated value at resistive load (8 poles	 at tungsten (2 poles per 1 phase) rated value 	30A @480V 2p 1ph
 at ballast (2 poles per 1 phase) rated value at ballast (3 poles per 3 phases) rated value at resistive load (1 pole per 1 phase) rated value at resistive load (2 poles per 1 phase) rated value at resistive load (2 poles per 1 phase) rated value at resistive load (3 poles per 3 phases) rated value at resistive load (3 poles per 3 phases) rated value at resistive load (3 poles per 3 phases) rated value auxiliary contact number of NC contacts at contactor for auxiliary contacts number of NO contacts at contactor for auxiliary contacts number of total auxiliary contacts maximum contact rating of auxiliary contacts of contactor according to UL A600 / Q600 	 at tungsten (3 poles per 3 phases) rated value 	30A @480V 3p 3ph
 at ballast (3 poles per 3 phases) rated value at resistive load (1 pole per 1 phase) rated value at resistive load (2 poles per 1 phase) rated value at resistive load (2 poles per 1 phase) rated value at resistive load (3 poles per 3 phases) rated value 30A @600V 2p 1ph at resistive load (3 poles per 3 phases) rated value 30A @600V 3p 3ph Auxiliary contact number of NC contacts at contactor for auxiliary contacts number of NO contacts at contactor for auxiliary contacts number of total auxiliary contacts maximum contact rating of auxiliary contacts of contactor according to UL A600 / Q600 	 at ballast (1 pole per 1 phase) rated value 	30A @347V 1p 1ph
 at resistive load (1 pole per 1 phase) rated value at resistive load (2 poles per 1 phase) rated value at resistive load (3 poles per 3 phases) rated value 30A @600V 2p 1ph at resistive load (3 poles per 3 phases) rated value 30A @600V 3p 3ph Auxiliary contact number of NC contacts at contactor for auxiliary contacts number of NO contacts at contactor for auxiliary contacts number of total auxiliary contacts maximum contact rating of auxiliary contacts of contactor according to UL A600 / Q600 	 at ballast (2 poles per 1 phase) rated value 	30A @600V 2p 1ph
at resistive load (2 poles per 1 phase) rated value at resistive load (3 poles per 3 phases) rated value 30A @600V 2p 1ph 30A @600V 3p 3ph Auxiliary contact number of NC contacts at contactor for auxiliary contacts number of NO contacts at contactor for auxiliary contacts number of total auxiliary contacts maximum 4 contact rating of auxiliary contacts of contactor according to UL A600 / Q600	 at ballast (3 poles per 3 phases) rated value 	30A @600V 3p 3ph
at resistive load (3 poles per 3 phases) rated value 30A @600V 3p 3ph Auxiliary contact number of NC contacts at contactor for auxiliary contacts number of NO contacts at contactor for auxiliary contacts number of total auxiliary contacts maximum contact rating of auxiliary contacts of contactor according to UL A600 / Q600	 at resistive load (1 pole per 1 phase) rated value 	30A @600V 1p 1ph
Auxiliary contact number of NC contacts at contactor for auxiliary contacts number of NO contacts at contactor for auxiliary contacts number of total auxiliary contacts maximum 4 contact rating of auxiliary contacts of contactor according to UL A600 / Q600	 at resistive load (2 poles per 1 phase) rated value 	30A @600V 2p 1ph
number of NC contacts at contactor for auxiliary contacts number of NO contacts at contactor for auxiliary contacts number of total auxiliary contacts maximum 4 contact rating of auxiliary contacts of contactor according to UL A600 / Q600	 at resistive load (3 poles per 3 phases) rated value 	30A @600V 3p 3ph
number of NO contacts at contactor for auxiliary contacts number of total auxiliary contacts maximum 4 contact rating of auxiliary contacts of contactor according to UL A600 / Q600	Auxiliary contact	
number of total auxiliary contacts maximum 4 contact rating of auxiliary contacts of contactor according to UL A600 / Q600	number of NC contacts at contactor for auxiliary contacts	1
contact rating of auxiliary contacts of contactor according to UL A600 / Q600	number of NO contacts at contactor for auxiliary contacts	1
	number of total auxiliary contacts maximum	4
Coil	contact rating of auxiliary contacts of contactor according to UL	A600 / Q600
	Coil	

type of voltage of the control supply voltage	AC
control supply voltage	
at AC at 60 Hz rated value	277 V
apparent pick-up power of magnet coil at AC	87 VA
apparent holding power of magnet coil at AC	9.4 VA
operating range factor control supply voltage rated value of magnet coil	0.85 1.1
Enclosure	
degree of protection NEMA rating of the enclosure	Open device (no enclosure)
design of the housing	NA
Mounting/wiring	
mounting position	Vertical
fastening method	Surface mounting and installation
type of electrical connection for supply voltage line-side	Screw-type terminals
tightening torque [lbf·in] for supply	18 22 lbf-in
type of connectable conductor cross-sections at line-side for AWG cables single or multi-stranded	2x (16 12 AWG), 2x (14 8 AWG)
temperature of the conductor for supply maximum permissible	75 °C
material of the conductor for supply	CU
type of electrical connection for load-side outgoing feeder	Screw-type terminals
tightening torque [lbf·in] for load-side outgoing feeder	18 22 lbf·in
type of connectable conductor cross-sections for AWG cables for load-side outgoing feeder single or multi-stranded	2x (16 12 AWG), 2x (14 8 AWG)
temperature of the conductor for load-side outgoing feeder maximum permissible	75 °C
material of the conductor for load-side outgoing feeder	CU
type of electrical connection of magnet coil	Screw-type terminals
tightening torque [lbf·in] at magnet coil	7 10 lbf·in
type of connectable conductor cross-sections of magnet coil for AWG cables single or multi-stranded	2x (20 16 AWG), 2x (18 14 AWG)
temperature of the conductor at magnet coil maximum permissible	75 °C
material of the conductor at magnet coil	CU
type of electrical connection at contactor for auxiliary contacts	Screw-type terminals
tightening torque [lbf·in] at contactor for auxiliary contacts	7 12 lbf·in
type of connectable conductor cross-sections at contactor for AWG cables for auxiliary contacts single or multi-stranded	2x (20 16 AWG), 2x (18 14 AWG)
temperature of the conductor at contactor for auxiliary contacts maximum permissible	75 °C
material of the conductor at contactor for auxiliary contacts	CU
Short-circuit current rating	
design of the fuse link for short-circuit protection of the main circuit required	100kA@600V (Class J 60A max)
design of the short-circuit trip	Thermal magnetic circuit breaker
maximum short-circuit current breaking capacity (Icu)	
• at 240 V	65 kA
• at 480 V	65 kA
• at 600 V	20 kA
certificate of suitability	NEMA ICS 2; UL 508; CSA 22.2, No. 14
Further information	

Industrial Controls - Product Overview (Catalogs, Brochures,...)

www.usa.siemens.com/iccatalog

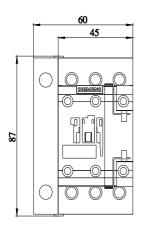
Industry Mall (Online ordering system)
https://mall.industry.siemens.com/mall/en/us/Catalog/product?mlfb=US2:LEN00C004277B

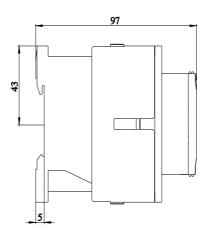
Service&Support (Manuals, Certificates, Characteristics, FAQs,...) https://support.industry.siemens.com/cs/US/en/ps/US2:LEN00C004277B

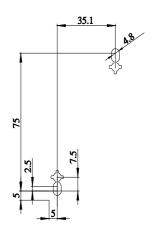
Image database (product images, 2D dimension drawings, 3D models, device circuit diagrams, EPLAN macros, ...) http://www.automation.siemens.com/bilddb/cax_de.aspx?mlfb=US2:LEN00C004277B&lang=en

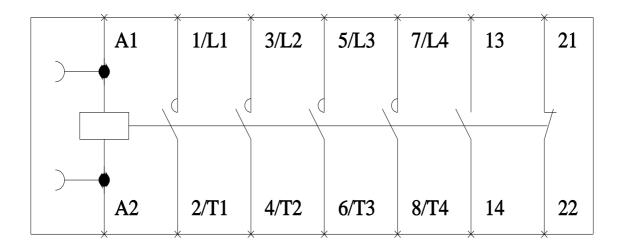
Certificates/approvals

https://support.industry.siemens.com/cs/US/en/ps/US2:LEN00C004277B/certificate









LEN00C004 Wiring Diagram

D38309004

last modified: 6/15/2023 🖸

