SIEMENS

Data sheet 3RT2038-1AU00



power contactor, AC-3e/AC-3, 80 A, 37 kW / 400 V, 3-pole, 240 V AC, 50 Hz, auxiliary contacts: 1 NO + 1 NC, screw terminal, size: S2 $\,$

product brand name	SIRIUS
product designation	Power contactor
product type designation	3RT2
General technical data	
size of contactor	S2
product extension	
 function module for communication 	No
auxiliary switch	Yes
power loss [W] for rated value of the current	
 at AC in hot operating state 	17.1 W
 at AC in hot operating state per pole 	5.7 W
 without load current share typical 	16 W
insulation voltage	
 of main circuit with degree of pollution 3 rated value 	690 V
 of auxiliary circuit with degree of pollution 3 rated value 	690 V
surge voltage resistance	
 of main circuit rated value 	6 kV
of auxiliary circuit rated value	6 kV
maximum permissible voltage for protective separation between coil and main contacts according to EN 60947-1	400 V
shock resistance at rectangular impulse	
• at AC	11.8g / 5 ms, 7.4g / 10 ms
shock resistance with sine pulse	
• at AC	18.5g / 5 ms, 11.6g / 10 ms
mechanical service life (operating cycles)	
of contactor typical	10 000 000
 of the contactor with added electronically optimized auxiliary switch block typical 	5 000 000
 of the contactor with added auxiliary switch block typical 	10 000 000
reference code according to IEC 81346-2	Q
Substance Prohibitance (Date)	10/01/2014
Ambient conditions	
installation altitude at height above sea level maximum	2 000 m
ambient temperature	
during operation	-25 +60 °C
during storage	-55 +80 °C
relative humidity minimum	10 %
relative humidity at 55 °C according to IEC 60068-2-30 maximum	95 %
Main circuit	
number of poles for main current circuit	3

number of NO contacts for main contacts	3
operating voltage	
• at AC-3 rated value maximum	690 V
at AC-3e rated value maximum	690 V
operational current	
 at AC-1 at 400 V at ambient temperature 40 °C rated 	90 A
value	
• at AC-1	
 up to 690 V at ambient temperature 40 °C rated value 	90 A
— up to 690 V at ambient temperature 60 °C rated	80 A
value	
• at AC-3	
— at 400 V rated value	80 A
— at 500 V rated value	80 A
— at 690 V rated value	58 A
• at AC-3e	
— at 400 V rated value	80 A
— at 500 V rated value	80 A
— at 690 V rated value	58 A
• at AC-4 at 400 V rated value	55 A
• at AC-5a up to 690 V rated value	79.2 A
• at AC-5b up to 400 V rated value	66.4 A
• at AC-6a	
— up to 230 V for current peak value n=20 rated value	70 A
 up to 400 V for current peak value n=20 rated value 	70 A
 up to 500 V for current peak value n=20 rated value 	70 A
 up to 690 V for current peak value n=20 rated value 	58 A
• at AC-6a	
 up to 230 V for current peak value n=30 rated value 	46.7 A
 up to 400 V for current peak value n=30 rated value 	46.7 A
 up to 500 V for current peak value n=30 rated value 	46.7 A
— up to 690 V for current peak value n=30 rated value	46.7 A
minimum cross-section in main circuit at maximum AC-1 rated value	35 mm²
operational current for approx. 200000 operating cycles at AC-4	
at 400 V rated value	30 A
at 690 V rated value	24 A
operational current	
• at 1 current path at DC-1	
— at 24 V rated value	55 A
— at 60 V rated value	23 A
— at 110 V rated value	4.5 A
— at 220 V rated value	1A
— at 440 V rated value	0.4 A
— at 600 V rated value	0.25 A
• with 2 current paths in series at DC-1	
— at 24 V rated value	55 A
— at 60 V rated value	45 A
— at 110 V rated value	45 A
— at 220 V rated value	5 A
— at 440 V rated value	1 A
— at 600 V rated value	0.8 A
 with 3 current paths in series at DC-1 	
— at 24 V rated value	55 A
— at 60 V rated value	55 A
at 110 V rated value	55 A
— at 110 V rated value	
— at 110 V rated value — at 220 V rated value	45 A
	45 A 2.9 A
— at 220 V rated value	

	— at 24 V rated value	35 A			
	— at 220 V rated value	1 A			
with 2 current paths in series at DC-3 at DC-5	— at 440 V rated value	0.1 A			
	— at 600 V rated value	0.06 A			
	 with 2 current paths in series at DC-3 at DC-5 				
	— at 24 V rated value	55 A			
= at 220 V rated value	— at 60 V rated value				
	— at 110 V rated value	25 A			
	— at 220 V rated value	5 A			
- with 3 current paths in series at DC-3 at DC-5 - at 24 V rated value - at 10 V rated value - at 11 V rated value - at 25 A - at 20 V rated value - at 20 V rated value - at 440 V rated value - at 440 V rated value - at 600 V rated value - at 400 V rated value - at 600 V rournet peak value n=20 rated value - at 600 V for current peak value n=30 rated value - at 600 V for current peak value n=30 rated value - at 600 V for current peak value n=30 rated value - at 600 V for current peak value n=30 rated value - at 600 V for current peak value n=30 rated value - at 600 V for current peak value n=30 rated value - at 600 V for current peak value n=30 rated value - at 600 V for current peak value n=30 rated value - at 600 V for current peak value n=30 rated value - at 600 V for current peak value n=30 rated value - at 600 V for current peak valu	— at 440 V rated value	0.27 A			
at 24 V rated value	— at 600 V rated value	0.16 A			
	 with 3 current paths in series at DC-3 at DC-5 				
al 110 V rated value at 220 V rated value 25 A at 220 V rated value 0.6 A at 500 V rated value 0.5 A	— at 24 V rated value	55 A			
al 110 V rated value at 220 V rated value 25 A at 220 V rated value 0.6 A at 500 V rated value 0.5 A	— at 60 V rated value	55 A			
at AC-2 at 40 V rated value					
Operating power at AC-2 at 400 V rated value 37 kW at AC-3 at AC-2 at 400 V rated value 22 kW					
• at AC-2 at 400 V rated value • at AC-3 — at 230 V rated value — at 400 V rated value — at 500 V rated value — at 690 V rated value — at 400 V rated value — at 500 V rated value — at 500 V rated value — at 500 V rated value — at 600 V rated value • at 600 V rated value • at 600 V rated value • at 600 V rated value • at 600 V rated value • up to 400 V for current peak value n=20 rated value • up to 600 V for current peak value n=20 rated value • up to 500 V for current peak value n=20 rated value • up to 500 V for current peak value n=20 rated value • up to 500 V for current peak value n=30 rated value		0.0071			
- at 230 V rated value		37 kW			
at 230 V rated value at 400 V rated value at 690 V rated value value rated value at 690 V rated value value value rated value at 690 V rated value value value value		OF KVV			
at 400 V rated value at 690 V rated value at 690 V rated value at 809 V rated value at 400 V rated value at 690 V roted value at 690 V rote current peak value n=20 rated value at 690 V for current peak value n=20 rated value up to 400 V for current peak value n=20 rated value up to 500 V for current peak value n=20 rated value up to 500 V for current peak value n=30 rated value up to 400 V for current peak value n=30 rated value up to 690 V		22 144			
- at 500 V rated value - at 690 V rated value - 45 kW					
- at 690 V rated value					
- at 230 V rated value		45 kW			
- at 400 V rated value - at 500 V rated value - at 690 V rated value operating power for approx. 200000 operating cycles at AC-4 • at 400 V rated value • at 690 V rated value • up to 230 V for current peak value n=20 rated value • up to 600 V for current peak value n=20 rated value • up to 690 V for current peak value n=20 rated value • up to 690 V for current peak value n=20 rated value operating apparent power at AC-6a • up to 690 V for current peak value n=30 rated value operating apparent power at AC-6a • up to 500 V for current peak value n=30 rated value • up to 500 V for current peak value n=30 rated value • up to 500 V for current peak value n=30 rated value • up to 500 V for current peak value n=30 rated value • up to 500 V for current peak value n=30 rated value • up to 500 V for current peak value n=30 rated value • up to 500 V for current peak value n=30 rated value • up to 500 V for current peak value n=30 rated value • up to 500 V for current peak value n=30 rated value • up to 500 V for current peak value n=30 rated value • up to 500 V for current peak value n=30 rated value • up to 500 V for current peak value n=30 rated value • up to 500 V for current peak value n=30 rated value • up to 500 V for current peak value n=30 rated value • up to 500 V for current peak value n=30 rated value • up to 500 V for current peak value n=30 rated value • limited to 1 s switching at zero current maximum • limited to 5 s switching at zero current maximum • limited to 60 s switching at zero current maximum • limited to 60 s switching at zero current maximum • limited to 60 s switching at zero current maximum • limited to 60 s switching at zero current maximum • limited to 60 s switching at zero current maximum • limited to 60 s switching at zero current maximum • limited to 60 s switching at zero current maximum • limited to 60 s switching at zero current maximum • limited	• at AC-3e				
- at 590 V rated value - at 690 V rated value - at 690 V rated value operating power for approx. 200000 operating cycles at AC-4 • at 400 V rated value • at 690 V rated value • at 690 V rated value • at 690 V rated value • up to 230 V for current peak value n=20 rated value • up to 400 V for current peak value n=20 rated value • up to 500 V for current peak value n=20 rated value • up to 690 V for current peak value n=20 rated value • up to 500 V for current peak value n=20 rated value • up to 230 V for current peak value n=20 rated value operating apparent power at AC-6a • up to 230 V for current peak value n=30 rated value • up to 500 V for current peak value n=30 rated value • up to 690 V for current peak value n=30 rated value • up to 690 V for current peak value n=30 rated value • up to 690 V for current peak value n=30 rated value • up to 690 V for current peak value n=30 rated value • limited to 1 s switching at zero current maximum • limited to 10 s switching at zero current maximum • limited to 50 s switching at zero current maximum • limited to 60 s switching at zero current maximum • limited to 60 s switching at zero current maximum • limited to 60 s switching at zero current maximum • limited to 60 s switching at zero current maximum • limited to 60 s switching at zero current maximum • limited to 60 s switching at zero current maximum • limited to 60 s switching at zero current maximum • limited to 60 s switching at zero current maximum • limited to 60 s switching at zero current maximum • limited to 60 s switching at zero current maximum • limited to 60 s switching at zero current maximum • limited to 60 s switching at zero current maximum • limited to 60 s switching at zero current maximum • limited to 60 s switching at zero current maximum • limited to 60 s switching at zero current maximum • limited to 60 s switching at zero current maximum • limited to 60 s switching at zero current maximum • limited to 60 s switching at zero current maximum • limited to 60 s switching at zero current maxim	— at 230 V rated value	22 kW			
operating power for approx. 200000 operating cycles at AC-4 at 400 V rated value at 690 V rated value to perating apparent power at AC-6a up to 230 V for current peak value n=20 rated value up to 530 V for current peak value n=20 rated value up to 690 V for current peak value n=20 rated value up to 690 V for current peak value n=20 rated value up to 690 V for current peak value n=20 rated value up to 690 V for current peak value n=30 rated value up to 500 V for current peak value n=30 rated value up to 500 V for current peak value n=30 rated value up to 500 V for current peak value n=30 rated value up to 500 V for current peak value n=30 rated value up to 500 V for current peak value n=30 rated value up to 500 V for current peak value n=30 rated value sup to 500 V for current peak value n=30 rated value up to 500 V for surrent peak value n=30 rated value up to 500 V for surrent peak value n=30 rated value short-time withstand current in cold operating state up to 40 °C ilimited to 1 s switching at zero current maximum ilimited to 30 s switching at zero current maximum ilimited to 30 s switching at zero current maximum ilimited to 60 s switching at zero current maximum ilimited to 60 s switching at zero current maximum ilimited to 60 s switching at zero current maximum at AC-3 maximum at AC-3 maximum at AC-3 maximum at AC-3 maximum at AC-4 maximum at AC-4 maximum 500 1/h at AC-4 maximum at AC-4 maximum 500 1/h	— at 400 V rated value	37 kW			
operating power for approx. 200000 operating cycles at AC- 4 • at 400 V rated value • at 690 V rated value • up to 230 V for current peak value n=20 rated value • up to 500 V for current peak value n=20 rated value • up to 500 V for current peak value n=20 rated value • up to 690 V for current peak value n=20 rated value • up to 690 V for current peak value n=20 rated value • up to 500 V for current peak value n=30 rated value • up to 230 V for current peak value n=30 rated value • up to 230 V for current peak value n=30 rated value • up to 230 V for current peak value n=30 rated value • up to 500 V for current peak value n=30 rated value • up to 500 V for current peak value n=30 rated value • up to 500 V for current peak value n=30 rated value • up to 500 V for current peak value n=30 rated value • up to 500 V for current peak value n=30 rated value • but 690 V for current peak value n=30 rated value • but 690 V for current peak value n=30 rated value • limited to 1 s switching at zero current maximum • limited to 5 s switching at zero current maximum • limited to 5 s switching at zero current maximum • limited to 30 s switching at zero current maximum • limited to 60 s switching at zero current maximum • limited to 60 s switching at zero current maximum • limited to 60 s switching at zero current maximum • limited to 60 s switching at zero current maximum • limited to 60 s switching at zero current maximum • limited to 60 s switching at zero current maximum • limited to 60 s switching at zero current maximum • limited to 60 s switching at zero current maximum • limited to 60 s switching at zero current maximum • limited to 60 s switching at zero current maximum • limited to 60 s switching at zero current maximum • limited to 60 s switching at zero current maximum • limited to 60 s switching at zero current maximum • limited to 60 s switching at zero current maximum • limited to 60 switching at zero current maximum • limited to 60 s switching at zero current maximum • limited to 60 s switching at zero current	— at 500 V rated value	37 kW			
at 400 V rated value at 690 V rated value 21.8 kW operating apparent power at AC-6a up to 230 V for current peak value n=20 rated value up to 400 V for current peak value n=20 rated value up to 500 V for current peak value n=20 rated value up to 690 V for current peak value n=20 rated value up to 690 V for current peak value n=20 rated value operating apparent power at AC-6a up to 230 V for current peak value n=30 rated value up to 500 V for current peak value n=30 rated value up to 500 V for current peak value n=30 rated value up to 500 V for current peak value n=30 rated value up to 500 V for current peak value n=30 rated value up to 500 V for current peak value n=30 rated value sup to 690 V for current peak value n=30 rated value ip to 690 V for current peak value n=30 rated value up to 500 V for current peak value n=30 rated value short-time withstand current in cold operating state up to 40 °C ilimited to 1 s switching at zero current maximum ilimited to 5 s switching at zero current maximum ilimited to 5 s switching at zero current maximum ilimited to 60 s switching at zero current maximum ilimited to 60 s switching at zero current maximum ilimited to 60 s switching at zero current maximum at AC-3 maximum at AC-3 maximum at AC-3 maximum at AC-3 maximum at AC-3 maximum at AC-4 maximum 500 1/h at AC-4 maximum 15.8 kWA 27.8 kVA 27.8 kVA 27.8 kVA 48.4 kVA 49.4 kVA 49.4 kVA 49.4 kVA 49.4 kVA 40.4 kVA 55.8 kVA	— at 690 V rated value	45 kW			
• at 400 V rated value • at 690 V rated value 21.8 kW operating apparent power at AC-6a • up to 230 V for current peak value n=20 rated value • up to 500 V for current peak value n=20 rated value • up to 690 V for current peak value n=20 rated value • up to 690 V for current peak value n=20 rated value • up to 230 V for current peak value n=20 rated value • up to 690 V for current peak value n=30 rated value • up to 400 V for current peak value n=30 rated value • up to 500 V for current peak value n=30 rated value • up to 500 V for current peak value n=30 rated value • up to 500 V for current peak value n=30 rated value • up to 690 V for current peak value n=30 rated value • up to 690 V for current peak value n=30 rated value • up to 690 V for current peak value n=30 rated value • up to 690 V for current peak value n=30 rated value • up to 500 V for current peak value n=30 rated value • up to 690 V for current peak value n=30 rated value • up to 500 V for current peak value n=30 rated value • up to 500 V for current peak value n=30 rated value • up to 500 V for current peak value n=30 rated value • up to 500 V for current peak value n=30 rated value • timited to 1 s switching at zero current maximum • limited to 1 s switching at zero current maximum • limited to 10 s switching at zero current maximum • limited to 10 s switching at zero current maximum • limited to 60 s switching at zero current maximum • limited to 60 s switching at zero current maximum • limited to 60 s switching at zero current maximum at AC-3 maximum • at AC-4 maximum • at AC-4 maximum • at AC-4 maximum • at AC-3 maximum • at AC-4 maximum • at AC-4 maximum					
• at 690 V rated value operating apparent power at AC-6a • up to 230 V for current peak value n=20 rated value • up to 500 V for current peak value n=20 rated value • up to 500 V for current peak value n=20 rated value • up to 690 V for current peak value n=20 rated value • up to 690 V for current peak value n=20 rated value operating apparent power at AC-6a • up to 230 V for current peak value n=30 rated value • up to 500 V for current peak value n=30 rated value • up to 500 V for current peak value n=30 rated value • up to 690 V for current peak value n=30 rated value • up to 690 V for current peak value n=30 rated value short-time withstand current in cold operating state up to 40 °C • limited to 1 s switching at zero current maximum • limited to 5 s switching at zero current maximum • limited to 30 s switching at zero current maximum • limited to 30 s switching at zero current maximum • limited to 30 s switching at zero current maximum • limited to 60 s switching at zero current maxi					
operating apparent power at AC-6a • up to 230 V for current peak value n=20 rated value • up to 400 V for current peak value n=20 rated value • up to 500 V for current peak value n=20 rated value • up to 500 V for current peak value n=20 rated value • up to 500 V for current peak value n=20 rated value • up to 690 V for current peak value n=20 rated value operating apparent power at AC-6a • up to 230 V for current peak value n=30 rated value • up to 400 V for current peak value n=30 rated value • up to 500 V for current peak value n=30 rated value • up to 690 V for current peak value n=30 rated value • up to 690 V for current peak value n=30 rated value • up to 690 V for current peak value n=30 rated value • up to 690 V for current peak value n=30 rated value • limited to 1 s switching at zero current maximum • limited to 1 s switching at zero current maximum • limited to 10 s switching at zero current maximum • limited to 10 s switching at zero current maximum • limited to 10 s switching at zero current maximum • limited to 60 s switching at zero current maximum • limited to 60 s switching at zero current maximum olimited to 60 s switching at zero current maximum alt AC-3 maximum • at AC-2 maximum • at AC-3 maximum • at AC-3 maximum • at AC-3 maximum • at AC-3 maximum • at AC-4 maximum • at AC-3 maximum • at AC-3 maximum • at AC-4 maximum					
up to 230 V for current peak value n=20 rated value up to 400 V for current peak value n=20 rated value up to 500 V for current peak value n=20 rated value up to 690 V for current peak value n=20 rated value up to 690 V for current peak value n=20 rated value up to 230 V for current peak value n=30 rated value up to 400 V for current peak value n=30 rated value up to 500 V for current peak value n=30 rated value up to 500 V for current peak value n=30 rated value up to 690 V for current peak value n=30 rated value short-time withstand current in cold operating state up to up to 690 V for current peak value n=30 rated value limited to 1 s switching at zero current maximum limited to 10 s switching at zero current maximum limited to 10 s switching at zero current maximum limited to 10 s switching at zero current maximum limited to 60 s switching at zero current maximum limited to 60 s switching at zero current maximum limited to 60 s switching at zero current maximum at AC-3 maximum at AC-3 maximum at AC-3 maximum at AC-3 maximum state AC-4 maximum		21.8 kW			
up to 400 V for current peak value n=20 rated value up to 500 V for current peak value n=20 rated value up to 690 V for current peak value n=20 rated value up to 690 V for current peak value n=30 rated value up to 230 V for current peak value n=30 rated value up to 400 V for current peak value n=30 rated value up to 500 V for current peak value n=30 rated value up to 500 V for current peak value n=30 rated value up to 690 V for current peak value n=30 rated value up to 690 V for current peak value n=30 rated value up to 690 V for current peak value n=30 rated value up to 690 V for current peak value n=30 rated value short-time withstand current in cold operating state up to 40 °C ilmited to 1 s switching at zero current maximum ilmited to 1 s switching at zero current maximum ilmited to 10 s switching at zero current maximum ilmited to 30 s switching at zero current maximum ilmited to 60 s switching at zero current maximum ilmited to 60 s switching at zero current maximum ilmited to 60 s switching at zero current maximum no-load switching frequency at AC operating frequency at AC-1 maximum at AC-2 maximum at AC-3 maximum 500 1/h at AC-3 maximum at AC-3 maximum 500 1/h at AC-4 maximum 500 1/h 150 1/h	operating apparent power at AC-6a				
up to 500 V for current peak value n=20 rated value up to 690 V for current peak value n=20 rated value up to 230 V for current peak value n=30 rated value up to 400 V for current peak value n=30 rated value up to 500 V for current peak value n=30 rated value up to 500 V for current peak value n=30 rated value up to 690 V for current peak value n=30 rated value up to 690 V for current peak value n=30 rated value up to 690 V for current peak value n=30 rated value up to 690 V for current peak value n=30 rated value up to 690 V for current peak value n=30 rated value short-time withstand current in cold operating state up to 40 °C ulimited to 1 s switching at zero current maximum ulimited to 5 s switching at zero current maximum ulimited to 10 s switching at zero current maximum ulimited to 30 s switching at zero current maximum ulimited to 60 s switching at zero current max	 up to 230 V for current peak value n=20 rated value 	27.8 kVA			
up to 690 V for current peak value n=20 rated value operating apparent power at AC-6a up to 230 V for current peak value n=30 rated value up to 400 V for current peak value n=30 rated value up to 500 V for current peak value n=30 rated value up to 690 V for current peak value n=30 rated value up to 690 V for current peak value n=30 rated value value n=30 rated value value n=30 rated value short-time withstand current in cold operating state up to 40 °C value limited to 1 s switching at zero current maximum value limited to 1 s switching at zero current maximum value limited to 10 s switching at zero current maximum value limited to 30 s switching at zero current maximum value limited to 60 s switching at zero current	 up to 400 V for current peak value n=20 rated value 	48.4 kVA			
operating apparent power at AC-6a • up to 230 V for current peak value n=30 rated value • up to 400 V for current peak value n=30 rated value • up to 500 V for current peak value n=30 rated value • up to 690 V for current peak value n=30 rated value • up to 690 V for current peak value n=30 rated value • up to 690 V for current in cold operating state up to 40 °C • limited to 1 s switching at zero current maximum • limited to 5 s switching at zero current maximum • limited to 10 s switching at zero current maximum • limited to 30 s switching at zero current maximum • limited to 30 s switching at zero current maximum • limited to 60 s switching at zero current maximum • limited to 60 s switching at zero current maximum • limited for 60 s switching at zero current maximum • limited for 60 s switching at zero current maximum • limited for 60 s switching at zero current maximum • limited for 60 s switching at zero current maximum • limited for 60 s switching at zero current maximum • limited for 60 s switching at zero current maximum • limited for 60 s switching at zero current maximum • limited for 60 s switching at zero current maximum • limited for 60 s switching at zero current maximum 500 1/h • at AC-1 maximum • at AC-2 maximum • at AC-3 maximum • at AC-3 maximum • at AC-3 maximum • at AC-4 maximum	 up to 500 V for current peak value n=20 rated value 	60.6 kVA			
up to 230 V for current peak value n=30 rated value up to 400 V for current peak value n=30 rated value up to 500 V for current peak value n=30 rated value up to 690 V for current peak value n=30 rated value up to 690 V for current peak value n=30 rated value short-time withstand current in cold operating state up to 40 °C ilimited to 1 s switching at zero current maximum ilimited to 5 s switching at zero current maximum ilimited to 10 s switching at zero current maximum ilimited to 30 s switching at zero current maximum ilimited to 30 s switching at zero current maximum ilimited to 60 s switching at zero current	• up to 690 V for current peak value n=20 rated value	69.3 kVA			
up to 400 V for current peak value n=30 rated value up to 500 V for current peak value n=30 rated value up to 690 V for current peak value n=30 rated value short-time withstand current in cold operating state up to 40 °C limited to 1 s switching at zero current maximum limited to 5 s switching at zero current maximum limited to 10 s switching at zero current maximum limited to 30 s switching at zero current maximum limited to 60 s switching	operating apparent power at AC-6a				
up to 500 V for current peak value n=30 rated value up to 690 V for current peak value n=30 rated value short-time withstand current in cold operating state up to 40 °C limited to 1 s switching at zero current maximum limited to 5 s switching at zero current maximum limited to 10 s switching at zero current maximum limited to 30 s switching at zero current maximum limited to 60 s switching a	• up to 230 V for current peak value n=30 rated value	18.6 kVA			
• up to 690 V for current peak value n=30 rated value short-time withstand current in cold operating state up to 40 °C • limited to 1 s switching at zero current maximum • limited to 5 s switching at zero current maximum • limited to 10 s switching at zero current maximum • limited to 10 s switching at zero current maximum • limited to 30 s switching at zero current maximum • limited to 30 s switching at zero current maximum • limited to 60 s switching at zero current maximum • limited to 60 s switching at zero current maximum • limited to 60 s switching frequency • at AC 5 000 1/h operating frequency • at AC-1 maximum 700 1/h • at AC-2 maximum 500 1/h • at AC-3 maximum 500 1/h • at AC-4 maximum 500 1/h • at AC-4 maximum 150 1/h	• up to 400 V for current peak value n=30 rated value	32.3 kVA			
short-time withstand current in cold operating state up to 40 °C • limited to 1 s switching at zero current maximum • limited to 5 s switching at zero current maximum • limited to 10 s switching at zero current maximum • limited to 10 s switching at zero current maximum • limited to 30 s switching at zero current maximum • limited to 30 s switching at zero current maximum • limited to 60 s switching at zero current maximum • limited to 60 s switching at zero current maximum • limited to 60 s switching at zero current maximum 700 1/h • at AC • at AC-2 maximum • at AC-3 maximum • at AC-3 maximum • at AC-4 maximum	• up to 500 V for current peak value n=30 rated value	40.4 kVA			
Ilimited to 1 s switching at zero current maximum Ilimited to 5 s switching at zero current maximum Ilimited to 10 s switching at zero current maximum Ilimited to 10 s switching at zero current maximum Ilimited to 30 s switching at zero current maximum Ilimited to 30 s switching at zero current maximum Ilimited to 60 s switching at zero current maximum Ilimited to 60 s switching at zero current maximum Ilimited to 60 s switching at zero current maximum Inoload switching frequency at AC	• up to 690 V for current peak value n=30 rated value	55.8 kVA			
 limited to 1 s switching at zero current maximum limited to 5 s switching at zero current maximum limited to 10 s switching at zero current maximum limited to 10 s switching at zero current maximum limited to 30 s switching at zero current maximum limited to 60 s switching at zero current maximum limited to 60 s switching at zero current maximum limited to 60 s switching at zero current maximum limited to 60 s switching at zero current maximum 333 A; Use minimum cross-section acc. to AC-1 rated value no-load switching frequency at AC 5 000 1/h at AC-1 maximum at AC-2 maximum at AC-3 maximum at AC-3 maximum at AC-3 e maximum at AC-4 maximum 					
 limited to 5 s switching at zero current maximum limited to 10 s switching at zero current maximum limited to 30 s switching at zero current maximum limited to 60 s switching at zero current maximum limited to 60 s switching at zero current maximum limited to 60 s switching at zero current maximum no-load switching frequency at AC operating frequency at AC-1 maximum at AC-2 maximum at AC-3 maximum at AC-3e maximum at AC-4 maximum 150 1/h 	40 °C				
 limited to 10 s switching at zero current maximum limited to 30 s switching at zero current maximum limited to 60 s switching at zero current maximum limited to 60 s switching at zero current maximum no-load switching frequency at AC at AC-1 maximum at AC-2 maximum at AC-3 maximum at AC-3 e maximum at AC-4 maximum at AC-4 maximum 150 1/h 	 limited to 1 s switching at zero current maximum 	1 298 A; Use minimum cross-section acc. to AC-1 rated value			
 limited to 30 s switching at zero current maximum limited to 60 s switching at zero current maximum no-load switching frequency at AC at AC-1 maximum at AC-2 maximum at AC-3 maximum at AC-3 e maximum at AC-4 maximum at AC-4 maximum 150 1/h 	 limited to 5 s switching at zero current maximum 	898 A; Use minimum cross-section acc. to AC-1 rated value			
 limited to 60 s switching at zero current maximum no-load switching frequency at AC operating frequency at AC-1 maximum at AC-2 maximum at AC-3 maximum at AC-3e maximum at AC-3e maximum at AC-4 maximum 150 1/h 	 limited to 10 s switching at zero current maximum 	640 A; Use minimum cross-section acc. to AC-1 rated value			
no-load switching frequency at AC 5 000 1/h operating frequency at AC-1 maximum 700 1/h at AC-2 maximum 350 1/h at AC-3 maximum 500 1/h at AC-3e maximum 500 1/h at AC-4 maximum 150 1/h 	 limited to 30 s switching at zero current maximum 	414 A; Use minimum cross-section acc. to AC-1 rated value			
 at AC 5 000 1/h operating frequency at AC-1 maximum at AC-2 maximum at AC-3 maximum at AC-3e maximum at AC-3e maximum at AC-4 maximum 500 1/h at AC-4 maximum 150 1/h 	• limited to 60 s switching at zero current maximum	333 A; Use minimum cross-section acc. to AC-1 rated value			
operating frequency • at AC-1 maximum 700 1/h • at AC-2 maximum 350 1/h • at AC-3 maximum 500 1/h • at AC-3e maximum 500 1/h • at AC-4 maximum 150 1/h	no-load switching frequency				
 at AC-1 maximum at AC-2 maximum at AC-3 maximum at AC-3e maximum at AC-3e maximum at AC-4 maximum 150 1/h 	• at AC	5 000 1/h			
 at AC-2 maximum at AC-3 maximum at AC-3e maximum at AC-4 maximum at AC-4 maximum at AC-4 maximum 	operating frequency				
 at AC-3 maximum at AC-3e maximum at AC-4 maximum 500 1/h 150 1/h 		700 1/h			
 at AC-3 maximum at AC-3e maximum at AC-4 maximum 500 1/h 150 1/h 	• at AC-2 maximum				
 at AC-3e maximum at AC-4 maximum 500 1/h 150 1/h 					
• at AC-4 maximum 150 1/h					

type of voltage of the control supply voltage	AC
control supply voltage at AC	
at 50 Hz rated value	240 V
operating range factor control supply voltage rated value of magnet coil at AC	
● at 50 Hz	0.8 1.1
apparent pick-up power of magnet coil at AC	
● at 50 Hz	190 VA
inductive power factor with closing power of the coil	
● at 50 Hz	0.72
apparent holding power of magnet coil at AC	
● at 50 Hz	16 VA
inductive power factor with the holding power of the coil	
● at 50 Hz	0.37
closing delay	
• at AC	10 80 ms
opening delay	
• at AC	10 18 ms
arcing time	10 20 ms
control version of the switch operating mechanism	Standard A1 - A2
Auxiliary circuit	
number of NC contacts for auxiliary contacts instantaneous contact	1
number of NO contacts for auxiliary contacts instantaneous contact	1
operational current at AC-12 maximum	10 A
operational current at AC-15	
at 230 V rated value	10 A
at 400 V rated value	3 A
• at 500 V rated value	2 A
• at 690 V rated value	1 A
operational current at DC-12	
at 24 V rated value	10 A
at 48 V rated value	6 A
at 60 V rated value	6 A
at 110 V rated value	3 A
at 125 V rated value	2 A
at 220 V rated value	1 A
at 600 V rated value	0.15 A
operational current at DC-13	
at 24 V rated value	10 A
at 48 V rated value	2 A
• at 60 V rated value	2 A
• at 110 V rated value	1 A
• at 125 V rated value	0.9 A
• at 220 V rated value	0.3 A
at 600 V rated value	0.1 A
contact reliability of auxiliary contacts	1 faulty switching per 100 million (17 V, 1 mA)
UL/CSA ratings	
full-load current (FLA) for 3-phase AC motor	
at 480 V rated value	65 A
at 600 V rated value	62 A
yielded mechanical performance [hp]	
 for single-phase AC motor 	
— at 110/120 V rated value	5 hp
— at 230 V rated value	15 hp
◆ for 3-phase AC motor	
— at 200/208 V rated value	20 hp
— at 220/230 V rated value	25 hp
— at 460/480 V rated value	50 hp
— at 575/600 V rated value	60 hp

contact rating of auxiliary contacts according to UL	A600 / P600	
Short-circuit protection		
design of the fuse link		
for short-circuit protection of the main circuit		
— with type of coordination 1 required	gG: 250 A (690 V, 100 kA), aM: 160 A (690 V, 100 kA), BS88: 200 A (415 V, 80 kA)	
— with type of assignment 2 required	gG: 160A (690V,100kA), aM: 80A (690V,100kA), BS88: 125A (415V,80kA)	
 for short-circuit protection of the auxiliary switch required 	gG: 10 A (500 V, 1 kA)	
Installation/ mounting/ dimensions		
mounting position	+/-180° rotation possible on vertical mounting surface; can be tilted forward and backward by +/- 22.5° on vertical mounting surface	
fastening method	screw and snap-on mounting onto 35 mm DIN rail according to DIN EN 60715	
side-by-side mounting	Yes	
height	114 mm	
width	55 mm	
depth	130 mm	
required spacing		
 with side-by-side mounting 		
— forwards	10 mm	
— upwards	10 mm	
— downwards	10 mm	
— at the side	0 mm	
• for grounded parts		
— forwards	10 mm	
— upwards	10 mm	
— at the side	6 mm	
— downwards	10 mm	
• for live parts		
— forwards	10 mm	
— upwards	10 mm	
— dpwards	10 mm	
— at the side	6 mm	
Connections/ Terminals	O Hilli	
type of electrical connection	corou tuno terminale	
for main current circuit for auxiliary and control circuit	screw-type terminals	
for auxiliary and control circuit at contactor for auxiliary contacts.	screw-type terminals	
at contactor for auxiliary contacts	Screw-type terminals	
• of magnet coil	Screw-type terminals	
type of connectable conductor cross-sections for main contacts	0 (4 0 0 0 0 4 (4 0 0 0 0 0	
solid or stranded	2x (1 35 mm²), 1x (1 50 mm²)	
finely stranded with core end processing	2x (1 25 mm²), 1x (1 35 mm²)	
connectable conductor cross-section for main contacts		
finely stranded with core end processing	1 35 mm²	
connectable conductor cross-section for auxiliary contacts		
solid or stranded	0.5 2.5 mm²	
finely stranded with core end processing	0.5 2.5 mm²	
type of connectable conductor cross-sections		
 for auxiliary contacts 		
— solid or stranded	2x (0.5 1.5 mm²), 2x (0.75 2.5 mm²)	
 finely stranded with core end processing 	2x (0.5 1.5 mm²), 2x (0.75 2.5 mm²)	
 for AWG cables for auxiliary contacts 	2x (20 16), 2x (18 14)	
AWG number as coded connectable conductor cross section		
for main contacts	18 1	
for auxiliary contacts	20 14	
• for advinary contacts		
·		
·		
Safety related data	Yes	
Safety related data product function • mirror contact according to IEC 60947-4-1	Yes No	
Safety related data product function		

 with low demand rate according to SN 31920 	40 %		
 with high demand rate according to SN 31920 	73 %		
failure rate [FIT] with low demand rate according to SN 31920	100 FIT		
T1 value for proof test interval or service life according to IEC 61508	20 a		
protection class IP on the front according to IEC 60529	IP20		
touch protection on the front according to IEC 60529	finger-safe, for vertical contact from the front		
suitability for use			
 safety-related switching OFF 	Yes		
Cartificates/ approvals			

Certificates/ approvals

General Product Approval





Confirmation



KC



Functional ЕМС Safety/Safety of Machinery

Declaration of Conformity

Test Certificates



Type Examination Certificate





Special Test Certific-<u>ate</u>

Type Test Certificates/Test Report

Marine / Shipping





Confirmation









Marine / Shipping

other

Railway

Dangerous Good

Environment



Confirmation

Vibration and Shock

Transport Information

Environmental Confirmations

Siemens has decided to exit the Russian market (see here).

https://press.siemens.com/global/en/pressrelease/siemens-wind-down-russian-business

Siemens is working on the renewal of the current EAC certificates.

Please contact your local Siemens office on the status of validity of the EAC certification if you intend to import or offer to supply these products to an EAC relevant market (other than the sanctioned EAEU member states Russia or Belarus).

Information on the packaging

https://support.industry.siemens.com/cs/ww/en/view/109813875

Information- and Downloadcenter (Catalogs, Brochures,...)

Industry Mall (Online ordering system)

https://mall.industry.siemens.com/mall/en/en/Catalog/product?mlfb=3RT2038-1AU00

Cax online generator

http://support.automation.siemens.com/WW/CAXorder/default.aspx?lang=en&mlfb=3RT2038-1AU00

Service&Support (Manuals, Certificates, Characteristics, FAQs,...)

https://support.industry.siemens.com/cs/ww/en/ps/3RT2038-1AU00

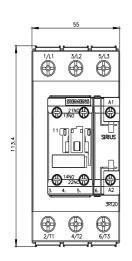
Image database (product images, 2D dimension drawings, 3D models, device circuit diagrams, EPLAN macros, ...) http://www.automation.siemens.com/bilddb/cax_de.aspx?mlfb=3RT2038-1AU00&lang=en

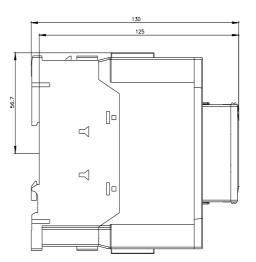
Characteristic: Tripping characteristics, I2t, Let-through current

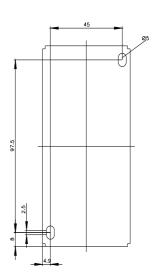
https://support.industry.siemens.com/cs/ww/en/ps/3RT2038-1AU00/char

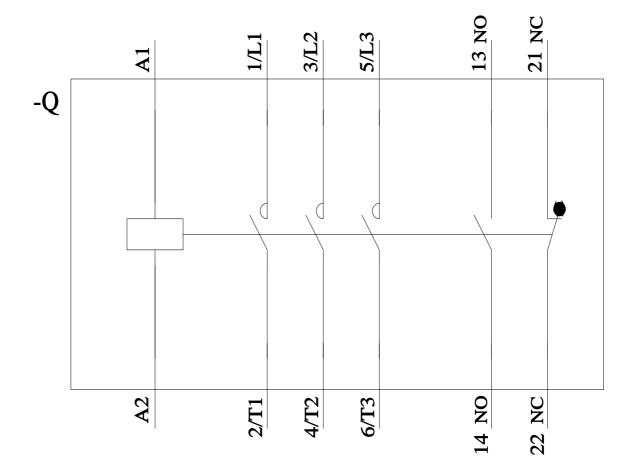
Further characteristics (e.g. electrical endurance, switching frequency)

http://www.automation.siemens.com/bilddb/index.aspx?view=Search&mlfb=3RT2038-1AU00&objecttype=14&gridview=view1









last modified:

2/10/2023

3RT20 Page	 1AU	00