3RT2036-3CL24-3MA0

## **Data sheet**



power contactor, AC-3e/AC-3, 51 A, 22 kW / 400 V, 3-pole, 230 V AC, 50/60 Hz, with plugged-in varistor, auxiliary contacts: 2 NO + 2 NC, main circuit: screw terminal, control and auxiliary circuit: spring-loaded terminal, size: S2, captive auxiliary switch

product brand name	SIRIUS
product designation	Power contactor
product type designation	3RT2
General technical data	
size of contactor	S2
product extension	
<ul> <li>function module for communication</li> </ul>	No
auxiliary switch	No
power loss [W] for rated value of the current	
<ul> <li>at AC in hot operating state</li> </ul>	12 W
<ul> <li>at AC in hot operating state per pole</li> </ul>	4 W
without load current share typical	17.2 W
insulation voltage	
<ul> <li>of main circuit with degree of pollution 3 rated value</li> </ul>	690 V
<ul> <li>of auxiliary circuit with degree of pollution 3 rated value</li> </ul>	690 V
surge voltage resistance	
<ul> <li>of main circuit rated value</li> </ul>	6 kV
of auxiliary circuit rated value	6 kV
maximum permissible voltage for protective separation between coil and main contacts according to EN 60947-1	400 V
shock resistance at rectangular impulse	
• at AC	9.8g / 5 ms, 6.5g / 10 ms
shock resistance with sine pulse	
• at AC	15.3g / 5 ms, 10.1g / 10 ms
mechanical service life (operating cycles)	
<ul> <li>of contactor typical</li> </ul>	10 000 000
<ul> <li>of the contactor with added electronically optimized auxiliary switch block typical</li> </ul>	5 000 000
<ul> <li>of the contactor with added auxiliary switch block typical</li> </ul>	10 000 000
reference code according to IEC 81346-2	Q
Substance Prohibitance (Date)	10/01/2014
Ambient conditions	
installation altitude at height above sea level maximum	2 000 m
ambient temperature	
during operation	-25 +60 °C
during storage	-55 +80 °C
relative humidity minimum	10 %
relative humidity at 55 °C according to IEC 60068-2-30 maximum	95 %
Main circuit	
number of poles for main current circuit	3

number of NO contacts for main contacts	3
operating voltage	
<ul> <li>at AC-3 rated value maximum</li> </ul>	690 V
at AC-3e rated value maximum	690 V
operational current	
<ul> <li>at AC-1 at 400 V at ambient temperature 40 °C rated</li> </ul>	70 A
value	
• at AC-1	
<ul> <li>up to 690 V at ambient temperature 40 °C rated value</li> </ul>	70 A
— up to 690 V at ambient temperature 60 °C rated	60 A
value	
• at AC-3	
— at 400 V rated value	51 A
— at 500 V rated value	51 A
— at 690 V rated value	24 A
• at AC-3e	
— at 400 V rated value	51 A
— at 500 V rated value	51 A
— at 690 V rated value	24 A
• at AC-4 at 400 V rated value	41 A
• at AC-5a up to 690 V rated value	61.6 A
• at AC-5b up to 400 V rated value	41.5 A
• at AC-6a	
— up to 230 V for current peak value n=20 rated value	43.2 A
— up to 400 V for current peak value n=20 rated value	43.2 A
— up to 500 V for current peak value n=20 rated value	43.2 A
— up to 690 V for current peak value n=20 rated value	24 A
• at AC-6a	
— up to 230 V for current peak value n=30 rated value	28.8 A
— up to 400 V for current peak value n=30 rated value	28.8 A
— up to 500 V for current peak value n=30 rated value	28.8 A
— up to 690 V for current peak value n=30 rated value	24 A
minimum cross-section in main circuit at maximum AC-1 rated value	25 mm²
operational current for approx. 200000 operating cycles at	
AC-4	24.0
• at 400 V rated value	24 A
at 690 V rated value	20 A
operational current	
at 1 current path at DC-1  at 0.4 Verta during	55.4
— at 24 V rated value	55 A
— at 60 V rated value	23 A
— at 110 V rated value	4.5 A
— at 220 V rated value	1 A
— at 440 V rated value	0.4 A
— at 600 V rated value	0.25 A
with 2 current paths in series at DC-1  at 24 Verted value.	EE A
— at 24 V rated value	55 A
— at 60 V rated value	45 A
— at 110 V rated value	45 A
— at 220 V rated value	5 A
— at 440 V rated value	1 A
— at 600 V rated value	0.8 A
with 3 current paths in series at DC-1	
— at 24 V rated value	55 A
— at 60 V rated value	55 A
— at 110 V rated value	55 A
— at 220 V rated value	45 A
— at 440 V rated value	2.9 A
— at 600 V rated value	1.4 A
• at 1 current path at DC-3 at DC-5	

— at 24 V rated value	35 A
— at 60 V rated value	6 A
— at 220 V rated value	1 A
— at 440 V rated value	0.1 A
— at 600 V rated value	0.06 A
<ul> <li>with 2 current paths in series at DC-3 at DC-5</li> </ul>	
— at 24 V rated value	55 A
— at 60 V rated value	45 A
— at 110 V rated value	25 A
— at 220 V rated value	5 A
— at 440 V rated value	0.27 A
— at 600 V rated value	0.16 A
with 3 current paths in series at DC-3 at DC-5	
— at 24 V rated value	55 A
— at 60 V rated value	55 A
— at 110 V rated value	55 A
	25 A
— at 220 V rated value	
— at 440 V rated value	0.6 A
— at 600 V rated value	0.35 A
operating power	00.114
at AC-2 at 400 V rated value	22 kW
• at AC-3	
— at 230 V rated value	15 kW
— at 400 V rated value	22 kW
— at 500 V rated value	30 kW
— at 690 V rated value	22 kW
• at AC-3e	
— at 400 V rated value	22 kW
— at 500 V rated value	30 kW
— at 690 V rated value	22 kW
operating power for approx. 200000 operating cycles at AC-	
4	
at 400 V rated value	12.6 kW
at 690 V rated value	18.2 kW
operating apparent power at AC-6a	
<ul> <li>up to 230 V for current peak value n=20 rated value</li> </ul>	17.2 kVA
<ul> <li>up to 400 V for current peak value n=20 rated value</li> </ul>	29.9 kVA
<ul> <li>up to 500 V for current peak value n=20 rated value</li> </ul>	37.4 kVA
	28.6 kVA
• up to 690 V for current peak value n=20 rated value	20.0 KVA
up to 690 V for current peak value n=20 rated value     operating apparent power at AC-6a	20.0 NVA
	11.4 kVA
operating apparent power at AC-6a	
operating apparent power at AC-6a • up to 230 V for current peak value n=30 rated value	11.4 kVA
<ul> <li>operating apparent power at AC-6a</li> <li>up to 230 V for current peak value n=30 rated value</li> <li>up to 400 V for current peak value n=30 rated value</li> </ul>	11.4 kVA 19.9 kVA
operating apparent power at AC-6a     up to 230 V for current peak value n=30 rated value     up to 400 V for current peak value n=30 rated value     up to 500 V for current peak value n=30 rated value     up to 690 V for current peak value n=30 rated value     short-time withstand current in cold operating state up to	11.4 kVA 19.9 kVA 24.9 kVA
operating apparent power at AC-6a  up to 230 V for current peak value n=30 rated value  up to 400 V for current peak value n=30 rated value  up to 500 V for current peak value n=30 rated value  up to 690 V for current peak value n=30 rated value  short-time withstand current in cold operating state up to 40 °C	11.4 kVA 19.9 kVA 24.9 kVA 28.6 kVA
operating apparent power at AC-6a     up to 230 V for current peak value n=30 rated value     up to 400 V for current peak value n=30 rated value     up to 500 V for current peak value n=30 rated value     up to 690 V for current peak value n=30 rated value     short-time withstand current in cold operating state up to	11.4 kVA 19.9 kVA 24.9 kVA 28.6 kVA  937 A; Use minimum cross-section acc. to AC-1 rated value
operating apparent power at AC-6a  up to 230 V for current peak value n=30 rated value  up to 400 V for current peak value n=30 rated value  up to 500 V for current peak value n=30 rated value  up to 690 V for current peak value n=30 rated value  short-time withstand current in cold operating state up to 40 °C	11.4 kVA 19.9 kVA 24.9 kVA 28.6 kVA
operating apparent power at AC-6a  oup to 230 V for current peak value n=30 rated value oup to 400 V for current peak value n=30 rated value oup to 500 V for current peak value n=30 rated value oup to 690 V for current peak value n=30 rated value short-time withstand current in cold operating state up to 40 °C old limited to 1 s switching at zero current maximum	11.4 kVA 19.9 kVA 24.9 kVA 28.6 kVA  937 A; Use minimum cross-section acc. to AC-1 rated value
operating apparent power at AC-6a         • up to 230 V for current peak value n=30 rated value         • up to 400 V for current peak value n=30 rated value         • up to 500 V for current peak value n=30 rated value         • up to 690 V for current peak value n=30 rated value         • up to 690 V for current peak value n=30 rated value         short-time withstand current in cold operating state up to 40 °C         • limited to 1 s switching at zero current maximum         • limited to 5 s switching at zero current maximum	11.4 kVA 19.9 kVA 24.9 kVA 28.6 kVA  937 A; Use minimum cross-section acc. to AC-1 rated value 697 A; Use minimum cross-section acc. to AC-1 rated value
operating apparent power at AC-6a  up to 230 V for current peak value n=30 rated value  up to 400 V for current peak value n=30 rated value  up to 500 V for current peak value n=30 rated value  up to 690 V for current peak value n=30 rated value  short-time withstand current in cold operating state up to 40 °C  limited to 1 s switching at zero current maximum  limited to 5 s switching at zero current maximum  limited to 10 s switching at zero current maximum	11.4 kVA 19.9 kVA 24.9 kVA 28.6 kVA  937 A; Use minimum cross-section acc. to AC-1 rated value 697 A; Use minimum cross-section acc. to AC-1 rated value 468 A; Use minimum cross-section acc. to AC-1 rated value
operating apparent power at AC-6a  up to 230 V for current peak value n=30 rated value  up to 400 V for current peak value n=30 rated value  up to 500 V for current peak value n=30 rated value  up to 690 V for current peak value n=30 rated value  short-time withstand current in cold operating state up to 40 °C  Ilmited to 1 s switching at zero current maximum  limited to 5 s switching at zero current maximum  limited to 30 s switching at zero current maximum	11.4 kVA 19.9 kVA 24.9 kVA 28.6 kVA  937 A; Use minimum cross-section acc. to AC-1 rated value 697 A; Use minimum cross-section acc. to AC-1 rated value 468 A; Use minimum cross-section acc. to AC-1 rated value 282 A; Use minimum cross-section acc. to AC-1 rated value
operating apparent power at AC-6a  oup to 230 V for current peak value n=30 rated value oup to 400 V for current peak value n=30 rated value oup to 500 V for current peak value n=30 rated value oup to 690 V for current peak value n=30 rated value short-time withstand current in cold operating state up to 40 °C olimited to 1 s switching at zero current maximum limited to 5 s switching at zero current maximum limited to 10 s switching at zero current maximum limited to 30 s switching at zero current maximum	11.4 kVA 19.9 kVA 24.9 kVA 28.6 kVA  937 A; Use minimum cross-section acc. to AC-1 rated value 697 A; Use minimum cross-section acc. to AC-1 rated value 468 A; Use minimum cross-section acc. to AC-1 rated value 282 A; Use minimum cross-section acc. to AC-1 rated value
operating apparent power at AC-6a  up to 230 V for current peak value n=30 rated value  up to 400 V for current peak value n=30 rated value  up to 500 V for current peak value n=30 rated value  up to 690 V for current peak value n=30 rated value  up to 690 V for current peak value n=30 rated value  short-time withstand current in cold operating state up to 40 °C  Iimited to 1 s switching at zero current maximum  limited to 5 s switching at zero current maximum  limited to 10 s switching at zero current maximum  limited to 30 s switching at zero current maximum  limited to 60 s switching at zero current maximum	11.4 kVA 19.9 kVA 24.9 kVA 28.6 kVA  937 A; Use minimum cross-section acc. to AC-1 rated value 697 A; Use minimum cross-section acc. to AC-1 rated value 468 A; Use minimum cross-section acc. to AC-1 rated value 282 A; Use minimum cross-section acc. to AC-1 rated value 289 A; Use minimum cross-section acc. to AC-1 rated value
operating apparent power at AC-6a  up to 230 V for current peak value n=30 rated value  up to 400 V for current peak value n=30 rated value  up to 500 V for current peak value n=30 rated value  up to 690 V for current peak value n=30 rated value  up to 690 V for current peak value n=30 rated value  short-time withstand current in cold operating state up to 40 °C  limited to 1 s switching at zero current maximum  limited to 5 s switching at zero current maximum  limited to 10 s switching at zero current maximum  limited to 30 s switching at zero current maximum  limited to 60 s switching at zero current maximum  ro-load switching frequency  at AC	11.4 kVA 19.9 kVA 24.9 kVA 28.6 kVA  937 A; Use minimum cross-section acc. to AC-1 rated value 697 A; Use minimum cross-section acc. to AC-1 rated value 468 A; Use minimum cross-section acc. to AC-1 rated value 282 A; Use minimum cross-section acc. to AC-1 rated value 289 A; Use minimum cross-section acc. to AC-1 rated value
operating apparent power at AC-6a  out to 230 V for current peak value n=30 rated value out to 400 V for current peak value n=30 rated value out to 500 V for current peak value n=30 rated value out to 690 V for current peak value n=30 rated value short-time withstand current in cold operating state up to 40 °C  olimited to 1 s switching at zero current maximum olimited to 5 s switching at zero current maximum olimited to 10 s switching at zero current maximum olimited to 30 s switching at zero current maximum olimited to 60 s switching at zero current maximum no-load switching frequency out AC operating frequency	11.4 kVA 19.9 kVA 24.9 kVA 28.6 kVA  937 A; Use minimum cross-section acc. to AC-1 rated value 697 A; Use minimum cross-section acc. to AC-1 rated value 468 A; Use minimum cross-section acc. to AC-1 rated value 282 A; Use minimum cross-section acc. to AC-1 rated value 229 A; Use minimum cross-section acc. to AC-1 rated value 5 000 1/h
operating apparent power at AC-6a  out to 230 V for current peak value n=30 rated value out to 400 V for current peak value n=30 rated value out to 500 V for current peak value n=30 rated value out to 690 V for current peak value n=30 rated value short-time withstand current in cold operating state up to 40 °C  olimited to 1 s switching at zero current maximum olimited to 5 s switching at zero current maximum olimited to 10 s switching at zero current maximum olimited to 30 s switching at zero current maximum olimited to 60 s switching at zero current maximum no-load switching frequency out at AC operating frequency at AC-1 maximum	11.4 kVA 19.9 kVA 24.9 kVA 28.6 kVA  937 A; Use minimum cross-section acc. to AC-1 rated value 697 A; Use minimum cross-section acc. to AC-1 rated value 468 A; Use minimum cross-section acc. to AC-1 rated value 282 A; Use minimum cross-section acc. to AC-1 rated value 229 A; Use minimum cross-section acc. to AC-1 rated value 5 000 1/h
operating apparent power at AC-6a  • up to 230 V for current peak value n=30 rated value  • up to 400 V for current peak value n=30 rated value  • up to 500 V for current peak value n=30 rated value  • up to 690 V for current peak value n=30 rated value  • up to 690 V for current peak value n=30 rated value  short-time withstand current in cold operating state up to 40 °C  • limited to 1 s switching at zero current maximum  • limited to 5 s switching at zero current maximum  • limited to 10 s switching at zero current maximum  • limited to 30 s switching at zero current maximum  • limited to 60 s switching at zero current maximum  no-load switching frequency  • at AC  operating frequency  • at AC-1 maximum  • at AC-2 maximum	11.4 kVA 19.9 kVA 24.9 kVA 28.6 kVA  937 A; Use minimum cross-section acc. to AC-1 rated value 697 A; Use minimum cross-section acc. to AC-1 rated value 468 A; Use minimum cross-section acc. to AC-1 rated value 282 A; Use minimum cross-section acc. to AC-1 rated value 229 A; Use minimum cross-section acc. to AC-1 rated value 5 000 1/h  1 000 1/h 600 1/h
operating apparent power at AC-6a  • up to 230 V for current peak value n=30 rated value  • up to 400 V for current peak value n=30 rated value  • up to 500 V for current peak value n=30 rated value  • up to 690 V for current peak value n=30 rated value  • up to 690 V for current peak value n=30 rated value  short-time withstand current in cold operating state up to 40 °C  • limited to 1 s switching at zero current maximum  • limited to 5 s switching at zero current maximum  • limited to 10 s switching at zero current maximum  • limited to 30 s switching at zero current maximum  • limited to 60 s switching at zero current maximum  no-load switching frequency  • at AC  operating frequency  • at AC-1 maximum  • at AC-2 maximum  • at AC-3 maximum	11.4 kVA 19.9 kVA 24.9 kVA 28.6 kVA  937 A; Use minimum cross-section acc. to AC-1 rated value 697 A; Use minimum cross-section acc. to AC-1 rated value 468 A; Use minimum cross-section acc. to AC-1 rated value 282 A; Use minimum cross-section acc. to AC-1 rated value 229 A; Use minimum cross-section acc. to AC-1 rated value 5 000 1/h  1 000 1/h 600 1/h 800 1/h
operating apparent power at AC-6a  • up to 230 V for current peak value n=30 rated value • up to 400 V for current peak value n=30 rated value • up to 500 V for current peak value n=30 rated value • up to 690 V for current peak value n=30 rated value • up to 690 V for current peak value n=30 rated value  short-time withstand current in cold operating state up to 40 °C  • limited to 1 s switching at zero current maximum • limited to 5 s switching at zero current maximum • limited to 10 s switching at zero current maximum • limited to 30 s switching at zero current maximum • limited to 60 s switching at zero current maximum  no-load switching frequency • at AC  operating frequency • at AC-1 maximum • at AC-2 maximum • at AC-3 maximum • at AC-3 maximum	11.4 kVA 19.9 kVA 24.9 kVA 28.6 kVA  937 A; Use minimum cross-section acc. to AC-1 rated value 697 A; Use minimum cross-section acc. to AC-1 rated value 468 A; Use minimum cross-section acc. to AC-1 rated value 282 A; Use minimum cross-section acc. to AC-1 rated value 229 A; Use minimum cross-section acc. to AC-1 rated value 5 000 1/h  1 000 1/h 600 1/h 800 1/h 800 1/h
operating apparent power at AC-6a  • up to 230 V for current peak value n=30 rated value • up to 400 V for current peak value n=30 rated value • up to 500 V for current peak value n=30 rated value • up to 690 V for current peak value n=30 rated value • up to 690 V for current peak value n=30 rated value short-time withstand current in cold operating state up to 40 °C  • limited to 1 s switching at zero current maximum • limited to 5 s switching at zero current maximum • limited to 10 s switching at zero current maximum • limited to 30 s switching at zero current maximum • limited to 60 s switching at zero current maximum no-load switching frequency • at AC  operating frequency • at AC-1 maximum • at AC-2 maximum • at AC-3 maximum • at AC-3 maximum • at AC-4 maximum	11.4 kVA 19.9 kVA 24.9 kVA 28.6 kVA  937 A; Use minimum cross-section acc. to AC-1 rated value 697 A; Use minimum cross-section acc. to AC-1 rated value 468 A; Use minimum cross-section acc. to AC-1 rated value 282 A; Use minimum cross-section acc. to AC-1 rated value 229 A; Use minimum cross-section acc. to AC-1 rated value 5 000 1/h  1 000 1/h 600 1/h 800 1/h 800 1/h

control supply voltage at AC	
at 50 Hz rated value	230 V
at 60 Hz rated value	230 V
operating range factor control supply voltage rated value of magnet coil at AC	
● at 50 Hz	0.8 1.1
• at 60 Hz	0.85 1.1
design of the surge suppressor	with varistor
apparent pick-up power of magnet coil at AC	
● at 50 Hz	210 VA
● at 60 Hz	188 VA
inductive power factor with closing power of the coil	
• at 50 Hz	0.69
● at 60 Hz	0.65
apparent holding power of magnet coil at AC	
● at 50 Hz	17.2 VA
● at 60 Hz	16.5 VA
inductive power factor with the holding power of the coil	
● at 50 Hz	0.36
● at 60 Hz	0.39
closing delay	
• at AC	10 80 ms
opening delay	
• at AC	10 18 ms
arcing time	10 20 ms
control version of the switch operating mechanism	Standard A1 - A2
Auxiliary circuit	
number of NC contacts for auxiliary contacts instantaneous contact	2
number of NO contacts for auxiliary contacts instantaneous contact	2
operational current at AC-12 maximum	10 A
operational current at AC-15	
• at 230 V rated value	6 A
<ul> <li>at 400 V rated value</li> </ul>	3 A
<ul> <li>at 500 V rated value</li> </ul>	2 A
at 690 V rated value	1 A
operational current at DC-12	
• at 24 V rated value	10 A
<ul><li>at 24 V rated value</li><li>at 48 V rated value</li></ul>	6 A
<ul> <li>at 24 V rated value</li> <li>at 48 V rated value</li> <li>at 60 V rated value</li> </ul>	6 A 6 A
<ul> <li>at 24 V rated value</li> <li>at 48 V rated value</li> <li>at 60 V rated value</li> <li>at 110 V rated value</li> </ul>	6 A 6 A 3 A
<ul> <li>at 24 V rated value</li> <li>at 48 V rated value</li> <li>at 60 V rated value</li> <li>at 110 V rated value</li> <li>at 125 V rated value</li> </ul>	6 A 6 A 3 A 2 A
<ul> <li>at 24 V rated value</li> <li>at 48 V rated value</li> <li>at 60 V rated value</li> <li>at 110 V rated value</li> <li>at 125 V rated value</li> <li>at 220 V rated value</li> </ul>	6 A 6 A 3 A 2 A 1 A
<ul> <li>at 24 V rated value</li> <li>at 48 V rated value</li> <li>at 60 V rated value</li> <li>at 110 V rated value</li> <li>at 125 V rated value</li> <li>at 220 V rated value</li> <li>at 600 V rated value</li> </ul>	6 A 6 A 3 A 2 A
<ul> <li>at 24 V rated value</li> <li>at 48 V rated value</li> <li>at 60 V rated value</li> <li>at 110 V rated value</li> <li>at 125 V rated value</li> <li>at 220 V rated value</li> <li>at 600 V rated value</li> </ul>	6 A 6 A 3 A 2 A 1 A 0.15 A
<ul> <li>at 24 V rated value</li> <li>at 48 V rated value</li> <li>at 60 V rated value</li> <li>at 110 V rated value</li> <li>at 125 V rated value</li> <li>at 220 V rated value</li> <li>at 600 V rated value</li> </ul> operational current at DC-13 <ul> <li>at 24 V rated value</li> </ul>	6 A 6 A 3 A 2 A 1 A 0.15 A
<ul> <li>at 24 V rated value</li> <li>at 48 V rated value</li> <li>at 60 V rated value</li> <li>at 110 V rated value</li> <li>at 125 V rated value</li> <li>at 220 V rated value</li> <li>at 600 V rated value</li> </ul> operational current at DC-13 <ul> <li>at 24 V rated value</li> <li>at 48 V rated value</li> </ul>	6 A 6 A 3 A 2 A 1 A 0.15 A
<ul> <li>at 24 V rated value</li> <li>at 48 V rated value</li> <li>at 60 V rated value</li> <li>at 110 V rated value</li> <li>at 125 V rated value</li> <li>at 220 V rated value</li> <li>at 600 V rated value</li> </ul> operational current at DC-13 <ul> <li>at 24 V rated value</li> <li>at 48 V rated value</li> <li>at 60 V rated value</li> </ul>	6 A 6 A 3 A 2 A 1 A 0.15 A
<ul> <li>at 24 V rated value</li> <li>at 48 V rated value</li> <li>at 60 V rated value</li> <li>at 110 V rated value</li> <li>at 125 V rated value</li> <li>at 220 V rated value</li> <li>at 600 V rated value</li> <li>at 600 V rated value</li> </ul> operational current at DC-13 <ul> <li>at 24 V rated value</li> <li>at 48 V rated value</li> <li>at 60 V rated value</li> <li>at 60 V rated value</li> <li>at 110 V rated value</li> </ul>	6 A 6 A 3 A 2 A 1 A 0.15 A
<ul> <li>at 24 V rated value</li> <li>at 48 V rated value</li> <li>at 60 V rated value</li> <li>at 110 V rated value</li> <li>at 125 V rated value</li> <li>at 220 V rated value</li> <li>at 600 V rated value</li> <li>at 600 V rated value</li> </ul> operational current at DC-13 <ul> <li>at 24 V rated value</li> <li>at 48 V rated value</li> <li>at 60 V rated value</li> <li>at 60 V rated value</li> <li>at 110 V rated value</li> <li>at 125 V rated value</li> </ul>	6 A 6 A 3 A 2 A 1 A 0.15 A  6 A 2 A 2 A 1 A 0.9 A
<ul> <li>at 24 V rated value</li> <li>at 48 V rated value</li> <li>at 60 V rated value</li> <li>at 110 V rated value</li> <li>at 125 V rated value</li> <li>at 220 V rated value</li> <li>at 600 V rated value</li> <li>operational current at DC-13</li> <li>at 24 V rated value</li> <li>at 48 V rated value</li> <li>at 60 V rated value</li> <li>at 60 V rated value</li> <li>at 110 V rated value</li> <li>at 125 V rated value</li> <li>at 125 V rated value</li> <li>at 125 V rated value</li> <li>at 220 V rated value</li> </ul>	6 A 6 A 3 A 2 A 1 A 0.15 A  6 A 2 A 2 A 1 A 0.9 A 0.3 A
<ul> <li>at 24 V rated value</li> <li>at 48 V rated value</li> <li>at 60 V rated value</li> <li>at 110 V rated value</li> <li>at 125 V rated value</li> <li>at 220 V rated value</li> <li>at 600 V rated value</li> </ul> operational current at DC-13 <ul> <li>at 24 V rated value</li> <li>at 48 V rated value</li> <li>at 60 V rated value</li> <li>at 110 V rated value</li> <li>at 110 V rated value</li> <li>at 125 V rated value</li> <li>at 220 V rated value</li> <li>at 600 V rated value</li> </ul>	6 A 6 A 3 A 2 A 1 A 0.15 A 6 A 2 A 2 A 2 A 1 A 0.9 A 0.3 A 0.1 A
<ul> <li>at 24 V rated value</li> <li>at 48 V rated value</li> <li>at 60 V rated value</li> <li>at 110 V rated value</li> <li>at 125 V rated value</li> <li>at 220 V rated value</li> <li>at 600 V rated value</li> </ul> operational current at DC-13 <ul> <li>at 24 V rated value</li> <li>at 48 V rated value</li> <li>at 60 V rated value</li> <li>at 110 V rated value</li> <li>at 110 V rated value</li> <li>at 125 V rated value</li> <li>at 220 V rated value</li> <li>at 220 V rated value</li> <li>at 600 V rated value</li> </ul>	6 A 6 A 3 A 2 A 1 A 0.15 A  6 A 2 A 2 A 1 A 0.9 A 0.3 A
<ul> <li>at 24 V rated value</li> <li>at 48 V rated value</li> <li>at 60 V rated value</li> <li>at 110 V rated value</li> <li>at 125 V rated value</li> <li>at 220 V rated value</li> <li>at 600 V rated value</li> <li>at 600 V rated value</li> </ul> operational current at DC-13 <ul> <li>at 24 V rated value</li> <li>at 48 V rated value</li> <li>at 60 V rated value</li> <li>at 110 V rated value</li> <li>at 1125 V rated value</li> <li>at 220 V rated value</li> <li>at 220 V rated value</li> <li>at 600 V rated value</li> </ul> contact reliability of auxiliary contacts UL/CSA ratings	6 A 6 A 3 A 2 A 1 A 0.15 A 6 A 2 A 2 A 2 A 1 A 0.9 A 0.3 A 0.1 A
<ul> <li>at 24 V rated value</li> <li>at 48 V rated value</li> <li>at 60 V rated value</li> <li>at 110 V rated value</li> <li>at 125 V rated value</li> <li>at 220 V rated value</li> <li>at 600 V rated value</li> </ul> operational current at DC-13 <ul> <li>at 24 V rated value</li> <li>at 48 V rated value</li> <li>at 60 V rated value</li> <li>at 110 V rated value</li> <li>at 110 V rated value</li> <li>at 125 V rated value</li> <li>at 220 V rated value</li> <li>at 220 V rated value</li> <li>at 600 V rated value</li> </ul>	6 A 6 A 3 A 2 A 1 A 0.15 A 6 A 2 A 2 A 2 A 1 A 0.9 A 0.3 A 0.1 A
<ul> <li>at 24 V rated value</li> <li>at 48 V rated value</li> <li>at 60 V rated value</li> <li>at 110 V rated value</li> <li>at 125 V rated value</li> <li>at 220 V rated value</li> <li>at 600 V rated value</li> <li>operational current at DC-13</li> <li>at 24 V rated value</li> <li>at 48 V rated value</li> <li>at 60 V rated value</li> <li>at 110 V rated value</li> <li>at 125 V rated value</li> <li>at 125 V rated value</li> <li>at 125 V rated value</li> <li>at 220 V rated value</li> <li>at 600 V rated value</li> <li>contact reliability of auxiliary contacts</li> <li>UL/CSA ratings</li> <li>full-load current (FLA) for 3-phase AC motor</li> </ul>	6 A 6 A 3 A 2 A 1 A 0.15 A  6 A 2 A 2 A 1 A 0.9 A 0.3 A 0.1 A 1 faulty switching per 100 million (17 V, 1 mA)
<ul> <li>at 24 V rated value</li> <li>at 48 V rated value</li> <li>at 60 V rated value</li> <li>at 110 V rated value</li> <li>at 125 V rated value</li> <li>at 220 V rated value</li> <li>at 600 V rated value</li> <li>operational current at DC-13</li> <li>at 24 V rated value</li> <li>at 48 V rated value</li> <li>at 60 V rated value</li> <li>at 110 V rated value</li> <li>at 125 V rated value</li> <li>at 220 V rated value</li> <li>at 220 V rated value</li> <li>at 320 V rated value</li> <li>at 480 V rated value</li> <li>at 480 V rated value</li> </ul>	6 A 6 A 3 A 2 A 1 A 0.15 A  6 A 2 A 2 A 1 A 0.9 A 0.3 A 0.1 A 1 faulty switching per 100 million (17 V, 1 mA)
<ul> <li>at 24 V rated value</li> <li>at 48 V rated value</li> <li>at 60 V rated value</li> <li>at 110 V rated value</li> <li>at 125 V rated value</li> <li>at 220 V rated value</li> <li>at 600 V rated value</li> <li>operational current at DC-13</li> <li>at 24 V rated value</li> <li>at 48 V rated value</li> <li>at 60 V rated value</li> <li>at 110 V rated value</li> <li>at 125 V rated value</li> <li>at 125 V rated value</li> <li>at 220 V rated value</li> <li>at 220 V rated value</li> <li>at 600 V rated value</li> </ul>	6 A 6 A 3 A 2 A 1 A 0.15 A  6 A 2 A 2 A 1 A 0.9 A 0.3 A 0.1 A 1 faulty switching per 100 million (17 V, 1 mA)
<ul> <li>at 24 V rated value</li> <li>at 48 V rated value</li> <li>at 60 V rated value</li> <li>at 110 V rated value</li> <li>at 125 V rated value</li> <li>at 220 V rated value</li> <li>at 600 V rated value</li> <li>operational current at DC-13</li> <li>at 24 V rated value</li> <li>at 48 V rated value</li> <li>at 60 V rated value</li> <li>at 110 V rated value</li> <li>at 110 V rated value</li> <li>at 125 V rated value</li> <li>at 220 V rated value</li> <li>at 200 V rated value</li> <li>at 480 V rated value</li> <li>at 480 V rated value</li> <li>at 480 V rated value</li> <li>at 600 V rated value</li> </ul>	6 A 6 A 3 A 2 A 1 A 0.15 A  6 A 2 A 2 A 1 A 0.9 A 0.3 A 0.1 A 1 faulty switching per 100 million (17 V, 1 mA)

— at 230 V rated value	10 hp
• for 3-phase AC motor	
— at 200/208 V rated value	15 hp
— at 220/230 V rated value	15 hp
— at 460/480 V rated value	40 hp
— at 575/600 V rated value	50 hp
contact rating of auxiliary contacts according to UL	A600 / Q600
Short-circuit protection	
design of the fuse link	
for short-circuit protection of the main circuit	
<ul> <li>— with type of coordination 1 required</li> </ul>	gG: 160 A (690 V, 100 kA), aM: 80 A (690 V, 100 kA), BS88: 125 A (415 V, 80 kA)
— with type of assignment 2 required	gG: 80A (690V,100kA), aM: 50A (690V,100kA), BS88: 63A (415V,80kA)
for short-circuit protection of the auxiliary switch required	gG: 10 A (500 V, 1 kA)
Installation/ mounting/ dimensions	90. 1077(000 V, 1707)
mounting position	+/-180° rotation possible on vertical mounting surface; can be tilted forward and
mounting position	backward by +/- 22.5° on vertical mounting surface
fastening method	screw and snap-on mounting onto 35 mm DIN rail according to DIN EN 60715
• side-by-side mounting	Yes
height	114 mm
width	55 mm
depth	178 mm
required spacing	
<ul><li>with side-by-side mounting</li></ul>	
— forwards	10 mm
— upwards	10 mm
— downwards	10 mm
— at the side	0 mm
• for grounded parts	
— forwards	10 mm
— upwards	10 mm
— at the side	6 mm
— downwards	10 mm
• for live parts	
— forwards	10 mm
— upwards	10 mm
— downwards	10 mm
— at the side	6 mm
Connections/ Terminals	
type of electrical connection	
for main current circuit	screw-type terminals
<ul> <li>for auxiliary and control circuit</li> </ul>	spring-loaded terminals
<ul> <li>at contactor for auxiliary contacts</li> </ul>	Spring-type terminals
of magnet coil	Spring-type terminals
type of connectable conductor cross-sections for main contacts	
solid or stranded	2x (1 35 mm²), 1x (1 50 mm²)
finely stranded with core end processing	2x (1 25 mm²), 1x (1 35 mm²)
connectable conductor cross-section for main contacts	
finely stranded with core end processing	1 35 mm²
connectable conductor cross-section for auxiliary contacts	
solid or stranded	0.5 2.5 mm²
finely stranded with core end processing	0.5 1.5 mm²
type of connectable conductor cross-sections	
for auxiliary contacts	
— solid or stranded	2x (0.5 2.5 mm²)
<ul> <li>finely stranded with core end processing</li> </ul>	2x (0.5 1.5 mm²)
<ul> <li>finely stranded without core end processing</li> </ul>	2x (0.5 2.5 mm²)
for AWG cables for auxiliary contacts	2x (20 14)
AWG number as coded connectable conductor cross section	
• for main contacts	18 1
▼ IOI IIIaIII COIItaCtS	10 1

<ul> <li>for auxiliary contacts</li> </ul>	20 14
Safety related data	
product function	
<ul> <li>mirror contact according to IEC 60947-4-1</li> </ul>	Yes
<ul> <li>positively driven operation according to IEC 60947-5-1</li> </ul>	No
B10 value with high demand rate according to SN 31920	1 000 000
proportion of dangerous failures	
<ul> <li>with low demand rate according to SN 31920</li> </ul>	40 %
<ul> <li>with high demand rate according to SN 31920</li> </ul>	73 %
failure rate [FIT] with low demand rate according to SN 31920	100 FIT
T1 value for proof test interval or service life according to IEC 61508	20 a
protection class IP on the front according to IEC 60529	IP20
touch protection on the front according to IEC 60529	finger-safe, for vertical contact from the front
suitability for use	
<ul> <li>safety-related switching OFF</li> </ul>	Yes
Cartificatos/approvals	

Certificates/ approvals

## **General Product Approval**





Confirmation



<u>KC</u>



Functional

EMC Safety/Safety of Machinery

Declaration of Conformity Test Certificates



Type Examination Certificate





Type Test Certificates/Test Report

Special Test Certificate

## Marine / Shipping













Marine / Shipping other Railway Dangerous Good



Confirmation

Confirmation

Vibration and Shock

**Transport Information** 

## Further information

Siemens has decided to exit the Russian market (see here).

 $\underline{\text{https://press.siemens.com/global/en/pressrelease/siemens-wind-down-russian-business}}$ 

Siemens is working on the renewal of the current EAC certificates.

Please contact your local Siemens office on the status of validity of the EAC certification if you intend to import or offer to supply these products to an EAC relevant market (other than the sanctioned EAEU member states Russia or Belarus).

Information on the packaging

https://support.industry.siemens.com/cs/ww/en/view/109813875

Information- and Downloadcenter (Catalogs, Brochures,...)

https://www.siemens.com/ic10

Industry Mall (Online ordering system)

https://mall.industry.siemens.com/mall/en/en/Catalog/product?mlfb=3RT2036-3CL24-3MA0

Cax online generator

http://support.automation.siemens.com/WW/CAXorder/default.aspx?lang=en&mlfb=3RT2036-3CL24-3MA0

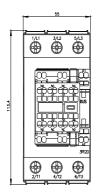
Service&Support (Manuals, Certificates, Characteristics, FAQs,...)

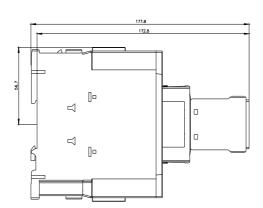
https://support.industry.siemens.com/cs/ww/en/ps/3RT2036-3CL24-3MA0

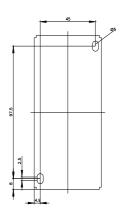
Image database (product images, 2D dimension drawings, 3D models, device circuit diagrams, EPLAN macros, ...)

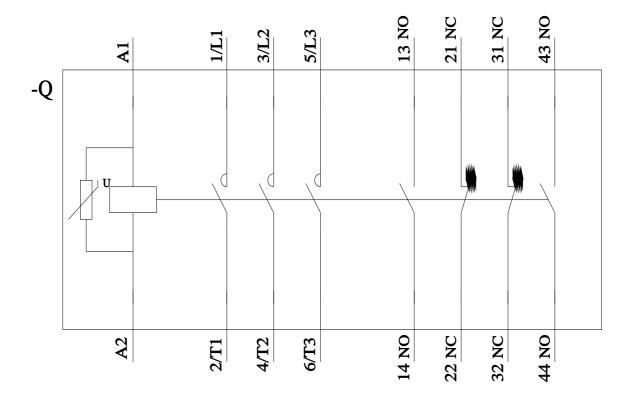
 $\underline{\text{http://www.automation.siemens.com/bilddb/cax\_de.aspx?mlfb=3RT2036-3CL24-3MA0\&lang=en}}$ 

http://www.automation.siemens.com/bilddb/index.aspx?view=Search&mlfb=3RT2036-3CL24-3MA0&objecttype=14&gridview=view1









last modified: 2/10/2023 🖸