SIEMENS

Data sheet 3RT2025-1AG24



power contactor, AC-3e/AC-3, 17 A, 7.5 kW / 400 V, 3-pole, 110 V AC, 50/60 Hz, auxiliary contacts: 2 NO + 2 NC, screw terminal, size: S0, removable auxiliary switch

product brand name	SIRIUS
product designation	Power contactor
product type designation	3RT2
General technical data	
size of contactor	S0
product extension	
 function module for communication 	No
auxiliary switch	No
power loss [W] for rated value of the current	
 at AC in hot operating state 	1.8 W
 at AC in hot operating state per pole 	0.6 W
 without load current share typical 	7.9 W
insulation voltage	
 of main circuit with degree of pollution 3 rated value 	690 V
 of auxiliary circuit with degree of pollution 3 rated value 	690 V
surge voltage resistance	
 of main circuit rated value 	6 kV
of auxiliary circuit rated value	6 kV
maximum permissible voltage for protective separation between coil and main contacts according to EN 60947-1	400 V
shock resistance at rectangular impulse	
• at AC	7,5g / 5 ms, 4,7g / 10 ms
shock resistance with sine pulse	
• at AC	11,8g / 5 ms, 7,4g / 10 ms
mechanical service life (operating cycles)	
 of contactor typical 	10 000 000
 of the contactor with added electronically optimized auxiliary switch block typical 	5 000 000
of the contactor with added auxiliary switch block typical	10 000 000
reference code according to IEC 81346-2	Q
Substance Prohibitance (Date)	10/01/2009
Ambient conditions	
installation altitude at height above sea level maximum	2 000 m
ambient temperature	
 during operation 	-25 +60 °C
during storage	-55 +80 °C
relative humidity minimum	10 %
relative humidity at 55 °C according to IEC 60068-2-30 maximum	95 %
Main circuit	
number of poles for main current circuit	3

number of NO contacts for main contacts	3
operating voltage	
 at AC-3 rated value maximum 	690 V
at AC-3e rated value maximum	690 V
operational current	
 at AC-1 at 400 V at ambient temperature 40 °C rated 	40 A
value	
• at AC-1	
— up to 690 V at ambient temperature 40 °C rated	40 A
value	25.4
 up to 690 V at ambient temperature 60 °C rated value 	35 A
• at AC-3	
— at 400 V rated value	17 A
— at 500 V rated value	17 A
— at 690 V rated value	13 A
• at AC-3e	
— at 400 V rated value	17 A
— at 500 V rated value	17 A
— at 690 V rated value	13 A
at AC-4 at 400 V rated value	15.5 A
• at AC-5a up to 690 V rated value	35.2 A
• at AC-5a up to 690 V rated value • at AC-5b up to 400 V rated value	14.1 A
•	14.1 A
• at AC-6a	44.4.0
— up to 230 V for current peak value n=20 rated value	11.4 A
— up to 400 V for current peak value n=20 rated value	11.4 A
— up to 500 V for current peak value n=20 rated value	11.4 A
— up to 690 V for current peak value n=20 rated value	11.3 A
• at AC-6a	
 up to 230 V for current peak value n=30 rated value 	7.6 A
 up to 400 V for current peak value n=30 rated value 	7.6 A
 up to 500 V for current peak value n=30 rated value 	7.6 A
— up to 690 V for current peak value n=30 rated value	7.6 A
minimum cross-section in main circuit at maximum AC-1 rated	10 mm²
value	
operational current for approx. 200000 operating cycles at AC-4	
at 400 V rated value	7.7 A
at 690 V rated value	7.7 A
operational current	
at 1 current path at DC-1	
— at 24 V rated value	35 A
— at 60 V rated value	20 A
— at 110 V rated value	4.5 A
— at 220 V rated value	1A
— at 440 V rated value	0.4 A
— at 440 V rated value — at 600 V rated value	0.25 A
	0.25 A
with 2 current paths in series at DC-1 at 24 V roted value.	25 A
— at 24 V rated value	35 A
— at 60 V rated value	35 A
— at 110 V rated value	35 A
— at 220 V rated value	5 A
— at 440 V rated value	1 A
— at 600 V rated value	0.8 A
with 3 current paths in series at DC-1	
— at 24 V rated value	35 A
— at 60 V rated value	35 A
— at 110 V rated value	35 A
— at 220 V rated value	35 A
— at 440 V rated value	2.9 A
— at 600 V rated value	1.4 A
• at 1 current path at DC-3 at DC-5	

	— at 24 V rated value	20 A
- with 2 current paths in series at DC-3 at DC-5		
		0.00 A
	-	2F A
at 110 V rated value		
- with 3 current paths in series at DC-3 at DC-5 - at 24 V rated value - at 600 V rated value - at 250 V rated value - at 440 V rated value - at 440 V rated value - at 600 V rated va		
		0.16 A
	-	
operating power ■ at AC-3 ■ at 230 V rated value — at 400 V rated value — at 500 V rated value — at 230 V rated value — at 500 V rated value — at 230 V rated value — at 400 V rated value — at 500 V rated value — at 690 V rated value — at 690 V rated value — at 690 V rated value ■ at 690 V for current peak value n=20 rated value ■ up to 400 V for current peak value n=20 rated value ■ up to 500 V for current peak value n=20 rated value ■ up to 500 V for current peak value n=30 rated valu		
at AC-3		
• al AC-3 — at 230 V rated value — at 400 V rated value — at 900 V rated value — at 300 V rated value — at 300 V rated value — at 400 V rated value — at 400 V rated value — at 500 V rated value — at 600 V rated value — at 600 V rated value — at 600 V rated value — at 400 V rated value — at 900 V rocurrent peak value n=20 rated value • up to 230 V for current peak value n=20 rated value • up to 500 V for current peak value n=20 rated value • up to 690 V for current peak value n=30 rated value • up to 500 V for current peak value n=30 rated value • up to 500 V for current peak value n=30 rated value • up to 500 V for current peak value n=30 rated value • up to 500 V for current peak value n=30 rated value • up to 500 V for current peak value n=30 rated value • up to 500 V for current peak value n=30 rated value • up to 500 V for current peak value n=30 rated value • up to 500 V for current peak value n=30 rated value • up to 500 V for current peak value n=30 rated value • up to 500 V for current peak value n=30 rated value • up to 500 V for current peak value n=30 rated value • up to 500 V for current peak value n=30 rated value • up to 500 V for current peak value n=30 rated value • 180 V V V V V V V V V V V V V V V V V V V		0.6 A
at 230 V rated value at 400 V rated value at 500 V rated value at 690 V rated value at 400 V rated value at 400 V rated value at 400 V rated value at 500 V rated value at 690 V rated value at		
at 500 V rated value at 600 V rated value at 600 V rated value at 600 V rated value at 400 V rated value at 400 V rated value at 400 V rated value at 500 V rated value at 500 V rated value at 600 V roc current peak value n-20 rated value at 600 V for current peak value n-20 rated value at 600 V for current peak value n-20 rated value at 600 V for current peak value n-20 rated value at 600 V for current peak value n-30 rated value at 600 V for current peak value n-30 rated value at 600 V for current peak value n-30 rated value at 600 V for current peak value n-30 rated value at 600 V for current peak value n-30 rated value at 600 V for current peak value n-30 rated value at 600 V for current peak value n-30 rated value at 600 V for current peak value n-30 rated value at 600 V for current peak value n-30 rated value at 600 V for current peak value n-30 rated value at 600 V for current peak value n-30 rated value at 600 V for current peak value n-30 rated value at 600 V for current peak value n-30 rated value at 600 V for current peak value n-30 rated value at 600 V for current peak value n-30 rated value at 600 V for current peak value n-30 rated value at 600 V for current peak val		
at AC-3e - at 230 V rated value - at 400 V rated value - at 400 V rated value - at 500 V rated value - at 690 V rated value operating power for approx. 200000 operating cycles at AC-4 * at 400 V rated value • at 690 V rated value operating apparent power at AC-6a • up to 230 V for current peak value n=20 rated value • up to 400 V for current peak value n=20 rated value • up to 500 V for current peak value n=20 rated value • up to 500 V for current peak value n=20 rated value • up to 500 V for current peak value n=20 rated value • up to 500 V for current peak value n=20 rated value • up to 500 V for current peak value n=30 rated value • up to 500 V for current peak value n=30 rated value • up to 500 V for current peak value n=30 rated value • up to 500 V for current peak value n=30 rated value • up to 690 V for current peak value n=30 rated value • up to 690 V for current peak value n=30 rated value • up to 690 V for current peak value n=30 rated value • up to 690 V for current peak value n=30 rated value • up to 690 V for current peak value n=30 rated value • limited to 1 s switching at zero current maximum • limited to 1 s switching at zero current maximum • limited to 10 s switching at zero current maximum • limited to 10 s switching at zero current maximum • limited to 10 s switching at zero current maximum • limited to 10 s switching at zero current maximum • limited to 60 s switching at zero current maximum • limited to 60 s switching at zero current maximum • limited to 60 s switching at zero current maximum • limited to 30 s switching at zero current maximum • limited to 30 s switching at zero current maximum • limited to 30 s switching at zero current maximum • limited to 30 s switching at zero current maximum • limited to 30 s switching at zero current maximum • limited to 60 s switching at zero current maximum • limited to 60 s switching at zero current maximum • li	— at 400 V rated value	
- at 230 V rated value - at 400 V rated value - at 590 V rated value - at 690 V rated value - at 690 V rated value • at 400 V rated value • at 400 V rated value • at 400 V rated value • at 400 V rated value • at 690 V rated value • up to 230 V for current peak value n=20 rated value • up to 400 V for current peak value n=20 rated value • up to 500 V for current peak value n=20 rated value • up to 500 V for current peak value n=20 rated value • up to 500 V for current peak value n=20 rated value • up to 500 V for current peak value n=20 rated value • up to 230 V for current peak value n=20 rated value • up to 230 V for current peak value n=30 rated value • up to 230 V for current peak value n=30 rated value • up to 500 V for current peak value n=30 rated value • up to 500 V for current peak value n=30 rated value • up to 500 V for current peak value n=30 rated value • up to 600 V for current peak value n=30 rated value • up to 600 V for current peak value n=30 rated value • up to 500 V for current peak value n=30 rated value • up to 500 V for current peak value n=30 rated value • up to 500 V for current peak value n=30 rated value • up to 500 V for current peak value n=30 rated value • up to 500 V for current peak value n=30 rated value • 15 kVA 225 A; Use minimum cross-section acc. to AC-1 rated value • limited to 1 s switching at zero current maximum • limited to 10 s switching at zero current maximum • limited to 60 s switching at zero current maximum • limited to 60 s switching at zero current maximum • limited to 60 s switching at zero current maximum • limited to 60 s switching at zero current maximum • limited to 60 s switching at zero current maximum 10 A; Use minimum cross-section acc. to AC-1 rated value 115 A; Use minimum cross-section acc. to AC-1 rated value 116 A; Use minimum cross-section acc. to AC-1 rated value 117 A; Use minimum cross-section acc. to AC-1 rated value 118 A; WA 11	— at 690 V rated value	11 kW
- at 400 V rated value - at 500 V rated value - at 690 V rated value - at 690 V rated value operating power for approx. 200000 operating cycles at AC-4 at 400 V rated value - at 690 V rated value - at 690 V rated value - up to 230 V for current peak value n=20 rated value - up to 500 V for current peak value n=20 rated value - up to 500 V for current peak value n=20 rated value - up to 690 V for current peak value n=20 rated value - up to 690 V for current peak value n=20 rated value - up to 500 V for current peak value n=30 r	• at AC-3e	
- at 500 V rated value - at 690 V rated value operating power for approx. 200000 operating cycles at AC-4 * at 400 V rated value * at 690 V rated value * at 690 V rated value * operating apparent power at AC-6a * up to 230 V for current peak value n=20 rated value * up to 500 V for current peak value n=20 rated value * up to 690 V for current peak value n=20 rated value * up to 690 V for current peak value n=20 rated value * up to 690 V for current peak value n=20 rated value * up to 690 V for current peak value n=20 rated value * up to 500 V for current peak value n=30 rated value * up to 500 V for current peak value n=30 rated value * up to 500 V for current peak value n=30 rated value * up to 500 V for current peak value n=30 rated value * up to 500 V for current peak value n=30 rated value * up to 500 V for current peak value n=30 rated value * up to 500 V for current peak value n=30 rated value * up to 500 V for current peak value n=30 rated value * up to 500 V for current peak value n=30 rated value * up to 500 V for current peak value n=30 rated value * up to 500 V for current peak value n=30 rated value * up to 500 V for current peak value n=30 rated value * up to 500 V for current peak value n=30 rated value * 225 A; Use minimum cross-section acc. to AC-1 rated value * limited to 10 s switching at zero current maximum * limited to 60 s switching at zero current maximum * limited to 60 s switching at zero current maximum * limited to 60 s switching at zero current maximum * limited to 60 s switching at zero current maximum * limited to 60 s switching at zero current maximum * limited to 60 s switching at zero current maximum * limited to 60 s switching at zero current maximum * limited to 60 s switching at zero current maximum * limited to 60 s switching at zero current maximum * limited to 60 s switching at zero current maximum * limited to 60 s switching at zero current maximum * limited to 60 s switching at zero current maximum * limited to 60 s switching at zero current maximum * limited to 60 s s	— at 230 V rated value	4 kW
operating power for approx. 200000 operating cycles at AC-4 • at 400 V rated value • at 690 V rated value • up to 230 V for current peak value n=20 rated value • up to 500 V for current peak value n=20 rated value • up to 500 V for current peak value n=20 rated value • up to 500 V for current peak value n=20 rated value • up to 500 V for current peak value n=20 rated value • up to 500 V for current peak value n=20 rated value • up to 690 V for current peak value n=30 rated value • up to 400 V for current peak value n=30 rated value • up to 400 V for current peak value n=30 rated value • up to 500 V for current peak value n=30 rated value • up to 500 V for current peak value n=30 rated value • up to 500 V for current peak value n=30 rated value • up to 500 V for current peak value n=30 rated value • up to 500 V for current peak value n=30 rated value • up to 500 V for current peak value n=30 rated value • up to 500 V for current peak value n=30 rated value • up to 690 V for current peak value n=30 rated value • limited to 1 s switching at zero current maximum • limited to 5 s switching at zero current maximum • limited to 60 s switching at zero current maximum • limited to 60 s switching at zero current maximum • limited to 60 s switching at zero current maximum • limited to 60 s switching at zero current maximum • limited to 60 s switching at zero current maximum • limited to 60 s switching at zero current maximum • limited to 60 s switching at zero current maximum • limited to 60 s switching at zero current maximum • limited to 60 s switching at zero current maximum • limited to 60 s switching at zero current maximum • limited to 60 s switching at zero current maximum • limited to 60 s switching at zero current maximum • limited to 60 s switching at zero current maximum • limited to 60 s switching at zero current maximum • limited to 60 s switching at zero current maximum • limited to 60 s switching at zero current maximum • limited to 60 s switching at zero current maximum • limited to 60 s switching at zero	— at 400 V rated value	4.5 kW
operating power for approx. 200000 operating cycles at AC-4 at 400 V rated value at 690 V rated value operating apparent power at AC-6a up to 230 V for current peak value n=20 rated value up to 400 V for current peak value n=20 rated value up to 500 V for current peak value n=20 rated value up to 690 V for current peak value n=20 rated value up to 690 V for current peak value n=20 rated value up to 500 V for current peak value n=30 rated value up to 500 V for current peak value n=30 rated value up to 500 V for current peak value n=30 rated value up to 500 V for current peak value n=30 rated value up to 500 V for current peak value n=30 rated value up to 500 V for current peak value n=30 rated value up to 690 V for current peak value n=30 rated value short-time withstand current in cold operating state up to 40 °C limited to 1 s switching at zero current maximum limited to 50 s switching at zero current maximum limited to 60 s switching at zero current maximum limited to 60 s switching at zero current maximum limited to 60 s switching at zero current maximum at indicate the formulation of the formu	— at 500 V rated value	7.5 kW
at 400 V rated value at 690 V rated value operating apparent power at AC-6a up to 230 V for current peak value n=20 rated value up to 400 V for current peak value n=20 rated value up to 500 V for current peak value n=20 rated value up to 690 V for current peak value n=20 rated value up to 500 V for current peak value n=20 rated value up to 400 V for current peak value n=20 rated value up to 500 V for current peak value n=30 rated value up to 500 V for current peak value n=30 rated value up to 500 V for current peak value n=30 rated value up to 690 V for current peak value n=30 rated value up to 690 V for current peak value n=30 rated value up to 690 V for current peak value n=30 rated value short-time withstand current in cold operating state up to 40 °C ilmited to 1 s switching at zero current maximum ilmited to 5 s switching at zero current maximum ilmited to 50 s switching at zero current maximum ilmited to 60 s switching	— at 690 V rated value	11 kW
at 400 V rated value at 690 V rated value be at 690 V rated value operating apparent power at AC-6a up to 230 V for current peak value n=20 rated value up to 500 V for current peak value n=20 rated value up to 690 V for current peak value n=20 rated value up to 690 V for current peak value n=20 rated value up to 230 V for current peak value n=30 rated value up to 400 V for current peak value n=30 rated value up to 500 V for current peak value n=30 rated value up to 500 V for current peak value n=30 rated value up to 500 V for current peak value n=30 rated value up to 500 V for current peak value n=30 rated value up to 500 V for current peak value n=30 rated value up to 500 V for current peak value n=30 rated value up to 500 V for current peak value n=30 rated value up to 500 V for current peak value n=30 rated value up to 500 V for current peak value n=30 rated value up to 500 V for current peak value n=30 rated value 25 k; Use minimum cross-section acc. to AC-1 rated value limited to 10 s switching at zero current maximum limited to 50 s switching at zero current maximum limited to 60 s switching at zero current maximum limited to 60 s switching at zero current maximum limited to 60 s switching at zero current maximum at AC-3 maximum 1 000 1/h		
• at 690 V rated value operating apparent power at AC-6a • up to 230 V for current peak value n=20 rated value • up to 500 V for current peak value n=20 rated value • up to 500 V for current peak value n=20 rated value • up to 500 V for current peak value n=20 rated value • up to 500 V for current peak value n=20 rated value • up to 500 V for current peak value n=20 rated value • up to 500 V for current peak value n=30 rated value • up to 500 V for current peak value n=30 rated value • up to 500 V for current peak value n=30 rated value • up to 500 V for current peak value n=30 rated value • up to 500 V for current peak value n=30 rated value • up to 500 V for current peak value n=30 rated value • up to 500 V for current peak value n=30 rated value • up to 500 V for current peak value n=30 rated value • up to 500 V for current peak value n=30 rated value • up to 500 V for current peak value n=30 rated value • up to 500 V for current peak value n=30 rated value • up to 690 V for current peak value n=30 rated value • up to 690 V for current peak value n=30 rated value • up to 690 V for current peak value n=30 rated value • up to 690 V for current peak value n=30 rated value • up to 690 V for current peak value n=30 rated value • up to 690 V for current peak value n=30 rated value • limited to 1 s switching at zero current maximum • limited to 1 s switching at zero current maximum • limited to 5 s switching at zero current maximum • limited to 5 s switching at zero current maximum 100 a Was in the form of		0.51114
operating apparent power at AC-6a • up to 230 V for current peak value n=20 rated value • up to 400 V for current peak value n=20 rated value • up to 590 V for current peak value n=20 rated value • up to 590 V for current peak value n=20 rated value • up to 690 V for current peak value n=30 rated value operating apparent power at AC-6a • up to 230 V for current peak value n=30 rated value • up to 590 V for current peak value n=30 rated value • up to 590 V for current peak value n=30 rated value • up to 590 V for current peak value n=30 rated value • up to 690 V for current peak value n=30 rated value • up to 690 V for current peak value n=30 rated value short-time withstand current in cold operating state up to 40 °C • limited to 1 s switching at zero current maximum • limited to 5 s switching at zero current maximum • limited to 10 s switching at zero current maximum • limited to 60 s s		
up to 230 V for current peak value n=20 rated value up to 400 V for current peak value n=20 rated value up to 500 V for current peak value n=20 rated value up to 690 V for current peak value n=20 rated value up to 690 V for current peak value n=20 rated value up to 230 V for current peak value n=30 rated value up to 400 V for current peak value n=30 rated value up to 500 V for current peak value n=30 rated value up to 690 V for c		6 KW
up to 400 V for current peak value n=20 rated value up to 500 V for current peak value n=20 rated value up to 690 V for current peak value n=30 rated value up to 230 V for current peak value n=30 rated value up to 400 V for current peak value n=30 rated value up to 400 V for current peak value n=30 rated value up to 500 V for current peak value n=30 rated value up to 690 V for current peak value n=30 rated value up to 690 V for current peak value n=30 rated value up to 690 V for current peak value n=30 rated value up to 690 V for current peak value n=30 rated value up to 690 V for current peak value n=30 rated value up to 690 V for current peak value n=30 rated value up to 690 V for current peak value n=30 rated value up to 690 V for current peak value n=30 rated value up to 690 V for current peak value n=30 rated value up to 690 V for current peak value n=30 rated value up to 502 V for current peak value n=30 rated value up to 690 V for current peak value n=30 rated value up to 502 V for current peak value n=30 rated value up to 690 V for c		451)/4
up to 500 V for current peak value n=20 rated value up to 690 V for current peak value n=20 rated value up to 230 V for current peak value n=30 rated value up to 500 V for current peak value n=30 rated value up to 500 V for current peak value n=30 rated value up to 500 V for current peak value n=30 rated value up to 690 V for current peak value n=30 rated value up to 60 VA -1 rated value up t		
up to 690 V for current peak value n=20 rated value operating apparent power at AC-6a		
operating apparent power at AC-6a • up to 230 V for current peak value n=30 rated value • up to 400 V for current peak value n=30 rated value • up to 500 V for current peak value n=30 rated value • up to 690 V for current peak value n=30 rated value • up to 690 V for current peak value n=30 rated value short-time withstand current in cold operating state up to 40 °C • limited to 1 s switching at zero current maximum • limited to 10 s switching at zero current maximum • limited to 10 s switching at zero current maximum • limited to 30 s switching at zero current maximum • limited to 60 s switching at zero current maximum • limited to 60 s switching at zero current maximum • limited to 60 s switching at zero current maximum • limited to 60 s switching at zero current maximum • limited to 60 s switching at zero current maximum • limited to 60 s switching at zero current maximum 1000 1/h • at AC-2 maximum • at AC-3 maximum • at AC-3 maximum • at AC-4 maximum • at AC-5 maximum • at AC-6 maximum • at AC-6 maximum • at AC-7 maximum • at AC-6 maximum • at AC-7 maximum • at AC-6 maximum • at AC-7 maximum • at AC-6 maximum • at AC-7 maximum • at AC-7 maximum • at AC-8 maximum • at AC-9 maximum • at AC-9 maximum • at AC-9 maximum • at AC-9 maximum		
up to 230 V for current peak value n=30 rated value up to 400 V for current peak value n=30 rated value up to 500 V for current peak value n=30 rated value up to 690 V for current peak value n=30 rated value up to 690 V for current peak value n=30 rated value short-time withstand current in cold operating state up to 40 °C ilmited to 1 s switching at zero current maximum limited to 1 s switching at zero current maximum limited to 10 s switching at zero current maximum limited to 30 s switching at zero current maximum limited to 30 s switching at zero current maximum limited to 60 s switc	·	13.6 kVA
up to 400 V for current peak value n=30 rated value up to 500 V for current peak value n=30 rated value up to 690 V for current peak value n=30 rated value up to 690 V for current peak value n=30 rated value short-time withstand current in cold operating state up to 40 °C ilimited to 1 s switching at zero current maximum ilimited to 5 s switching at zero current maximum ilimited to 10 s switching at zero current maximum ilimited to 30 s switching at zero current maximum ilimited to 30 s switching at zero current maximum ilimited to 60 s switching at zero current		
up to 500 V for current peak value n=30 rated value up to 690 V for current peak value n=30 rated value short-time withstand current in cold operating state up to 40 °C Ilimited to 1 s switching at zero current maximum Ilimited to 5 s switching at zero current maximum Ilimited to 10 s switching at zero current maximum Ilimited to 30 s switching at zero current maximum Ilimited to 30 s switching at zero current maximum Ilimited to 60 s switching at zero current maxim		
• up to 690 V for current peak value n=30 rated value short-time withstand current in cold operating state up to 40 °C • limited to 1 s switching at zero current maximum • limited to 5 s switching at zero current maximum • limited to 10 s switching at zero current maximum • limited to 30 s switching at zero current maximum • limited to 60 s switching at zero current maximum • limited to 60 s switching at zero current maximum • limited to 60 s switching at zero current maximum 1000 1/h • at AC-1 maximum • at AC-3 maximum • at AC-4 maximum • control circuit/ Control	·	
short-time withstand current in cold operating state up to 40 °C • limited to 1 s switching at zero current maximum • limited to 5 s switching at zero current maximum • limited to 10 s switching at zero current maximum • limited to 10 s switching at zero current maximum • limited to 30 s switching at zero current maximum • limited to 30 s switching at zero current maximum • limited to 60 s switching at zero current maximum 140 A; Use minimum cross-section acc. to AC-1 rated value 115 A; Use minimum cross-section acc. to AC-1 rated value no-load switching frequency • at AC 5 000 1/h operating frequency • at AC-2 maximum 1 000 1/h • at AC-3 maximum 1 000 1/h • at AC-3 emaximum 1 000 1/h • at AC-4 maximum 300 1/h Control circuit/ Control		
Ilimited to 1 s switching at zero current maximum Ilimited to 5 s switching at zero current maximum Ilimited to 10 s switching at zero current maximum Ilimited to 10 s switching at zero current maximum Ilimited to 30 s switching at zero current maximum Ilimited to 30 s switching at zero current maximum Ilimited to 60 s switching at zero current maximum Ilimited to 60 s switching at zero current maximum Ilimited to 60 s switching at zero current maximum Ilimited to 60 s switching at zero current maximum Ilimited to 60 s switching frequency at AC operating frequency at AC-1 maximum at AC-2 maximum at AC-3 maximum at AC-3 maximum at AC-4 maximum at AC-4 maximum at AC-4 maximum at AC-4 maximum 300 1/h Control circuit/ Control		9.1 kVA
 limited to 1 s switching at zero current maximum limited to 5 s switching at zero current maximum limited to 10 s switching at zero current maximum limited to 30 s switching at zero current maximum limited to 30 s switching at zero current maximum limited to 60 s switching at zero current maximum limited to 60 s switching at zero current maximum limited to 60 s switching at zero current maximum no-load switching frequency at AC at AC-1 maximum at AC-2 maximum at AC-3 maximum at AC-3 e maximum at AC-4 maximum at AC-5 control circuit/ Control 		
 limited to 5 s switching at zero current maximum limited to 10 s switching at zero current maximum limited to 30 s switching at zero current maximum limited to 30 s switching at zero current maximum limited to 60 s switching at zero current maximum limited to 60 s switching at zero current maximum no-load switching frequency at AC at AC-1 maximum at AC-2 maximum at AC-3 maximum at AC-3 maximum at AC-4 maximum at AC-6 maximum at AC-7 maximum at AC-8 maximum at AC-9 maximum at AC-1 maximum at AC-1 maximum at AC-2 maximum at AC-3 maximum at AC-4 maximum at AC-4 maximum at AC-5 maximum at AC-6 maximum at AC-7 maximum at AC-8 maximum at AC-9 maximum at AC-1 maximum at AC-1 maximum at AC-2 maximum at AC-3 maximum at AC-4 maximum at AC-5 maximum at AC-6 maximum at AC-7 maximum at AC-8 maximum at AC-9 maximum at AC-9		225 Δ: Use minimum cross-section acc. to ΔC-1 rated value
 limited to 10 s switching at zero current maximum limited to 30 s switching at zero current maximum limited to 60 s switching at zero current maximum limited to 60 s switching at zero current maximum no-load switching frequency at AC at AC-1 maximum at AC-2 maximum at AC-3 maximum at AC-3 e maximum at AC-4 maximum at AC-4 maximum at AC-4 maximum at AC-4 maximum at AC-5 maximum at AC-6 maximum at AC-7 maximum at AC-8 maximum at AC-9 maximum at AC-1 maximum at AC-2 maximum at AC-3 maximum at AC-4 maximum at AC-5 maximum at AC-6 maximum at AC-7 maximum at AC-8 maximum at AC-9 maximum at AC-9 maximum at AC-1 maximum at AC-2 maximum at AC-3 maximum at AC-4 maximum at AC-5 maximum at AC-6 maximum at AC-7 maximum at AC-8 maximum at AC-9 maximum at AC-9	-	
Ilimited to 30 s switching at zero current maximum Ilimited to 60 s switching at zero current maximum Ilimited to 60 s switching at zero current maximum Ilimited to 60 s switching at zero current maximum Ilimited to 60 s switching at zero current maximum Ilimited to 60 s switching at zero current maximum Ilimited to 30 s switching at zero current maximum Ilimited to 60 s switching at zero current maximum Ilimi		
Ilimited to 60 s switching at zero current maximum no-load switching frequency at AC operating frequency at AC-1 maximum 1 000 1/h at AC-2 maximum at AC-3 maximum at AC-3 e maximum at AC-4 maximum control circuit/ Control	-	
no-load switching frequency 5 000 1/h operating frequency at AC-1 maximum 1 000 1/h • at AC-2 maximum 1 000 1/h • at AC-3 maximum 1 000 1/h • at AC-3e maximum 1 000 1/h • at AC-4 maximum 300 1/h Control circuit/ Control	-	
 at AC operating frequency at AC-1 maximum at AC-2 maximum at AC-3 maximum at AC-3e maximum at AC-3e maximum at AC-4 maximum at AC-4 maximum at AC-4 maximum at AC-4 maximum 	·	110 A, USE HIIIIIHUIH GUSS-SECTION ACC. TO AC-11 Idled Value
operating frequency • at AC-1 maximum 1 000 1/h • at AC-2 maximum 1 000 1/h • at AC-3 maximum 1 000 1/h • at AC-3e maximum 1 000 1/h • at AC-4 maximum 300 1/h Control circuit/ Control		5 000 1/h
 at AC-1 maximum at AC-2 maximum at AC-3 maximum at AC-3 maximum at AC-3e maximum at AC-4 maximum at AC-4 maximum at AC-4 maximum 		3 000 1/11
 at AC-2 maximum at AC-3 maximum at AC-3e maximum at AC-3e maximum at AC-4 maximum Control circuit/ Control 		1 000 1/h
 at AC-3 maximum at AC-3e maximum at AC-4 maximum 300 1/h Control circuit/ Control 		
at AC-3e maximum at AC-4 maximum Control circuit/ Control 1 000 1/h 300 1/h		
• at AC-4 maximum Control circuit/ Control		
Control circuit/ Control		
		300 1/n
type of voltage of the control supply voltage AC	-	
	type of voltage of the control supply voltage	AC

control supply voltage at AC	
at 50 Hz rated value	110 V
at 60 Hz rated value	110 V
operating range factor control supply voltage rated value of magnet coil at AC	
● at 50 Hz	0.8 1.1
• at 60 Hz	0.85 1.1
apparent pick-up power of magnet coil at AC	
● at 50 Hz	68 VA
• at 60 Hz	67 VA
inductive power factor with closing power of the coil	
• at 50 Hz	0.72
• at 60 Hz	0.74
apparent holding power of magnet coil at AC	
● at 50 Hz	7.9 VA
● at 60 Hz	6.5 VA
inductive power factor with the holding power of the coil	
● at 50 Hz	0.25
● at 60 Hz	0.28
closing delay	
• at AC	8 40 ms
opening delay	
• at AC	4 16 ms
arcing time	10 10 ms
control version of the switch operating mechanism	Standard A1 - A2
Auxiliary circuit	
number of NC contacts for auxiliary contacts instantaneous contact	2
number of NO contacts for auxiliary contacts instantaneous contact	2
operational current at AC-12 maximum	10 A
operational current at AC-15	
at 230 V rated value	6 A
at 400 V rated value	3 A
at 500 V rated value	2 A
at 690 V rated value	1 A
operational current at DC-12	
at 24 V rated value	10 A
at 48 V rated value	6 A
at 60 V rated value	6 A
at 110 V rated value	3 A
at 125 V rated value	2 A
at 220 V rated value	1 A
at 600 V rated value	0.15 A
operational current at DC-13	
at 24 V rated value	6 A
at 48 V rated value	2 A
at 60 V rated value	2 A
• at 110 V rated value	1 A
at 125 V rated value	0.9 A
at 220 V rated value	0.3 A
at 600 V rated value	0.1 A
contact reliability of auxiliary contacts	1 faulty switching per 100 million (17 V, 1 mA)
UL/CSA ratings	
full-load current (FLA) for 3-phase AC motor	
at 480 V rated value	14 A
at 600 V rated value	17 A
yielded mechanical performance [hp]	
• for single-phase AC motor	
	1 hp 3 hp

 for 3-phase AC motor 	
— at 200/208 V rated value	3 hp
— at 220/230 V rated value	5 hp
— at 460/480 V rated value	10 hp
— at 575/600 V rated value	15 hp
contact rating of auxiliary contacts according to UL	A600 / Q600
Short-circuit protection	
design of the fuse link	
 for short-circuit protection of the main circuit 	
 — with type of coordination 1 required 	gG: 63A (690V,100kA), aM: 32A (690V,100kA), BS88: 63A (415V,80kA)
 — with type of assignment 2 required 	gG: 25A (690V,100kA), aM: 20A (690V,100kA), BS88: 25A (415V,80kA)
 for short-circuit protection of the auxiliary switch required 	gG: 10 A (500 V, 1 kA)
Installation/ mounting/ dimensions	
mounting position	+/-180° rotation possible on vertical mounting surface; can be tilted forward and backward by +/- 22.5° on vertical mounting surface
fastening method	screw and snap-on mounting onto 35 mm DIN rail according to DIN EN 60715
side-by-side mounting	Yes
height	85 mm
width	45 mm
depth	141 mm
required spacing	
 with side-by-side mounting 	
— forwards	10 mm
— upwards	10 mm
— downwards	10 mm
— at the side	0 mm
 for grounded parts 	
— forwards	10 mm
— upwards	10 mm
— at the side	6 mm
— downwards	10 mm
 for live parts 	
— forwards	10 mm
— upwards	10 mm
— downwards	10 mm
— at the side	6 mm
Connections/ Terminals	
type of electrical connection	
for main current circuit	screw-type terminals
 for auxiliary and control circuit 	screw-type terminals
 at contactor for auxiliary contacts 	Screw-type terminals
of magnet coil	Screw-type terminals
type of connectable conductor cross-sections for main contacts	
• solid	2x (1 2.5 mm²), 2x (2.5 10 mm²)
• solid or stranded	2x (1 2.5 mm²), 2x (2.5 10 mm²)
finely stranded with core end processing	2x (1 2.5 mm²), 2x (2.5 6 mm²), 1x 10 mm²
connectable conductor cross-section for main contacts	
• solid	1 10 mm²
• stranded	1 10 mm²
finely stranded with core end processing	1 10 mm²
connectable conductor cross-section for auxiliary contacts	
• solid or stranded	0.5 2.5 mm²
finely stranded with core end processing	0.5 2.5 mm²
type of connectable conductor cross-sections	
for auxiliary contacts	
— solid or stranded	2x (0.5 1.5 mm²), 2x (0.75 2.5 mm²)
 finely stranded with core end processing 	2x (0.5 1.5 mm²), 2x (0.75 2.5 mm²)
for AWG cables for auxiliary contacts	2x (20 16), 2x (18 14)
AWG number as coded connectable conductor cross section	
• for main contacts	16 8

• for auxiliary contacts	20 14
Safety related data	
product function	
 mirror contact according to IEC 60947-4-1 	Yes
 positively driven operation according to IEC 60947-5-1 	No
B10 value with high demand rate according to SN 31920	450 000
proportion of dangerous failures	
 with low demand rate according to SN 31920 	40 %
 with high demand rate according to SN 31920 	73 %
failure rate [FIT] with low demand rate according to SN 31920	100 FIT
T1 value for proof test interval or service life according to IEC 61508	20 a
protection class IP on the front according to IEC 60529	IP20
touch protection on the front according to IEC 60529	finger-safe, for vertical contact from the front
suitability for use	
 safety-related switching OFF 	Yes
0-45	

Certificates/ approvals

General Product Approval





Confirmation



<u>KC</u>



Functional

EMC Safety/Safety of Machinery

Declaration of Conformity
Test Certificates



Type Examination Certificate





Special Test Certificate

Type Test Certificates/Test Report

Marine / Shipping













other Railway Environment

Confirmation



Confirmation

Vibration and Shock

Environmental Confirmations

Further information

Siemens has decided to exit the Russian market (see here).

 $\underline{\text{https://press.siemens.com/global/en/pressrelease/siemens-wind-down-russian-business}}$

Siemens is working on the renewal of the current EAC certificates.

Please contact your local Siemens office on the status of validity of the EAC certification if you intend to import or offer to supply these products to an EAC relevant market (other than the sanctioned EAEU member states Russia or Belarus).

Information on the packaging

https://support.industry.siemens.com/cs/ww/en/view/109813875

Information- and Downloadcenter (Catalogs, Brochures,...)

https://www.siemens.com/ic10

Industry Mall (Online ordering system)

https://mall.industry.siemens.com/mall/en/en/Catalog/product?mlfb=3RT2025-1AG24

Cax online generator

http://support.automation.siemens.com/WW/CAXorder/default.aspx?lang=en&mlfb=3RT2025-1AG24

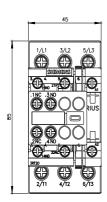
Service&Support (Manuals, Certificates, Characteristics, FAQs,...)

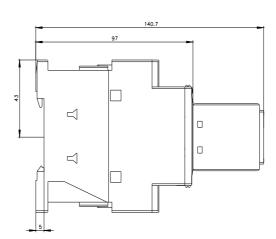
https://support.industry.siemens.com/cs/ww/en/ps/3RT2025-1AG24

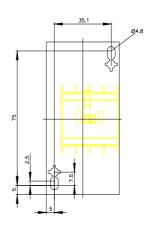
 $Image\ database\ (product\ images,\ 2D\ dimension\ drawings,\ 3D\ models,\ device\ circuit\ diagrams,\ EPLAN\ macros,\ ...)$

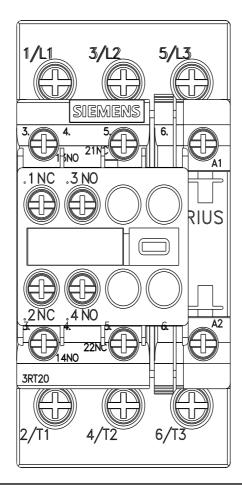
http://www.automation.siemens.com/bilddb/cax_de.aspx?mlfb=3RT2025-1AG24&lang=en

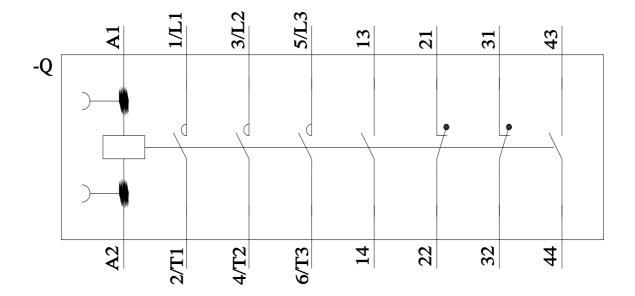
http://www.automation.siemens.com/bilddb/index.aspx?view=Search&mlfb=3RT2025-1AG24&objecttype=14&gridview=view1











last modified: 2/10/2023 🖸