## **SIEMENS**

Data sheet 3RT2024-1AG24



power contactor, AC-3e/AC-3, 12 A, 5.5 kW / 400 V, 3-pole, 110 V AC, 50/60 Hz, auxiliary contacts: 2 NO + 2 NC, screw terminal, size: S0, removable auxiliary switch

product brand name	SIRIUS	
product designation	Power contactor	
product type designation	3RT2	
General technical data		
size of contactor	S0	
product extension		
<ul> <li>function module for communication</li> </ul>	No	
auxiliary switch	No	
power loss [W] for rated value of the current		
<ul> <li>at AC in hot operating state</li> </ul>	0.9 W	
<ul> <li>at AC in hot operating state per pole</li> </ul>	0.3 W	
<ul> <li>without load current share typical</li> </ul>	7.9 W	
insulation voltage		
<ul> <li>of main circuit with degree of pollution 3 rated value</li> </ul>	690 V	
<ul> <li>of auxiliary circuit with degree of pollution 3 rated value</li> </ul>	690 V	
surge voltage resistance		
<ul> <li>of main circuit rated value</li> </ul>	6 kV	
<ul> <li>of auxiliary circuit rated value</li> </ul>	6 kV	
maximum permissible voltage for protective separation between coil and main contacts according to EN 60947-1	400 V	
shock resistance at rectangular impulse		
• at AC	7,5g / 5 ms, 4,7g / 10 ms	
shock resistance with sine pulse		
• at AC	11,8g / 5 ms, 7,4g / 10 ms	
mechanical service life (operating cycles)		
<ul> <li>of contactor typical</li> </ul>	10 000 000	
<ul> <li>of the contactor with added electronically optimized auxiliary switch block typical</li> </ul>	5 000 000	
<ul> <li>of the contactor with added auxiliary switch block typical</li> </ul>	10 000 000	
reference code according to IEC 81346-2	Q	
Substance Prohibitance (Date)	10/01/2009	
Ambient conditions	Ambient conditions	
installation altitude at height above sea level maximum	2 000 m	
ambient temperature		
during operation	-25 +60 °C	
during storage	-55 +80 °C	
relative humidity minimum	10 %	
relative humidity at 55 °C according to IEC 60068-2-30 maximum	95 %	
Main circuit		
number of poles for main current circuit	3	

number of NO contacts for main contacts	3
operating voltage	
• at AC-3 rated value maximum	690 V
at AC-3e rated value maximum	690 V
operational current	
<ul> <li>at AC-1 at 400 V at ambient temperature 40 °C rated</li> </ul>	40 A
value	
• at AC-1	
— up to 690 V at ambient temperature 40 °C rated	40 A
value	05.4
<ul> <li>up to 690 V at ambient temperature 60 °C rated value</li> </ul>	35 A
• at AC-3	
— at 400 V rated value	12 A
— at 500 V rated value	12 A
— at 690 V rated value	9 A
• at AC-3e	
— at 400 V rated value	12 A
— at 500 V rated value	12 A
	9 A
— at 690 V rated value	
at AC-4 at 400 V rated value     at AC-5 aug to 600 V rated value	12.5 A
at AC-5a up to 690 V rated value	35.2 A
at AC-5b up to 400 V rated value	9.9 A
• at AC-6a	
— up to 230 V for current peak value n=20 rated value	11.4 A
— up to 400 V for current peak value n=20 rated value	11.4 A
<ul> <li>up to 500 V for current peak value n=20 rated value</li> </ul>	11.3 A
<ul> <li>up to 690 V for current peak value n=20 rated value</li> </ul>	9 A
• at AC-6a	
<ul> <li>up to 230 V for current peak value n=30 rated value</li> </ul>	7.6 A
<ul> <li>up to 400 V for current peak value n=30 rated value</li> </ul>	7.6 A
— up to 500 V for current peak value n=30 rated value	7.6 A
<ul> <li>up to 690 V for current peak value n=30 rated value</li> </ul>	7.6 A
minimum cross-section in main circuit at maximum AC-1 rated value	10 mm <sup>2</sup>
operational current for approx. 200000 operating cycles at	
AC-4	
• at 400 V rated value	5.5 A
• at 690 V rated value	5.5 A
operational current	
at 1 current path at DC-1	
— at 24 V rated value	35 A
— at 60 V rated value	20 A
— at 110 V rated value	4.5 A
— at 220 V rated value	1 A
— at 440 V rated value	0.4 A
— at 600 V rated value	0.25 A
with 2 current paths in series at DC-1	
— at 24 V rated value	35 A
— at 60 V rated value	35 A
— at 110 V rated value	35 A
— at 110 V rated value  — at 220 V rated value	5 A
— at 440 V rated value	1 A
— at 600 V rated value	0.8 A
with 3 current paths in series at DC-1	05.4
— at 24 V rated value	35 A
— at 60 V rated value	35 A
— at 110 V rated value	35 A
— at 220 V rated value	35 A
— at 440 V rated value	2.9 A
— at 600 V rated value	1.4 A
<ul> <li>at 1 current path at DC-3 at DC-5</li> </ul>	

	at OAV material collection	00.4
	— at 24 V rated value	20 A
* with 2 current paths in series at DC-3 at DC-5  — at 24 Y rated value — at 20 V rated value — at 400 V rated value — at 400 V rated value — at 400 V rated value — at 500 V rated value — at 500 V rated value — at 500 V rated value — at 60 V rated value — at 60 V rated value — at 60 V rated value — at 100 V rated value — at 400 V rated value — at 500 V rated value — at 500 V rated value — at 600 V rated value — a		0.09 A
		0.06 A
	<ul> <li>with 2 current paths in series at DC-3 at DC-5</li> </ul>	
at 110 V rated value	— at 24 V rated value	35 A
	— at 60 V rated value	35 A
	— at 110 V rated value	15 A
at 600 V rated value	— at 220 V rated value	3 A
- with 3 current paths in series at DC-3 at DC-5	— at 440 V rated value	0.27 A
	— at 600 V rated value	0.16 A
	<ul> <li>with 3 current paths in series at DC-3 at DC-5</li> </ul>	
	— at 24 V rated value	35 A
	— at 60 V rated value	35 A
	— at 110 V rated value	35 A
operating power  at AC-3  — at 230 V rated value	— at 220 V rated value	10 A
a AC-3	— at 440 V rated value	0.6 A
- at 230 V rated value	— at 600 V rated value	0.6 A
	operating power	
	• at AC-3	
- at 500 V rated value - at 690 V rated value - 7.5 kW - 7.5 kW - at 690 V rated value - 3 kW	— at 230 V rated value	3 kW
at AC-3e at AC-3e at AC-3e at 230 V rated value at 400 V rated value 5.5 kW at 400 V rated value 5.5 kW  at 400 V rated value 5.5 kW  operating power for approx. 200000 operating cycles at AC- 4 at 400 V rated value 2.6 kW eat 690 V rated value 9 to 230 V for current peak value n=20 rated value 9 up to 400 V for current peak value n=20 rated value 9 up to 500 V for current peak value n=20 rated value 9 to 500 V for current peak value n=20 rated value 9 to 500 V for current peak value n=20 rated value 9 to 400 V for current peak value n=20 rated value 9 to 890 V for current peak value n=30 rated value 9 to 400 V for current peak value n=30 rated value 9 to 400 V for current peak value n=30 rated value 9 to 400 V for current peak value n=30 rated value 9 to 400 V for current peak value n=30 rated value 9 to 400 V for current peak value n=30 rated value 9 to 400 V for current peak value n=30 rated value 9 kVA  short-time withstand current in cold operating state up to 40 °C  e limited to 1s switching at zero current maximum e limited to 10 s switching at zero current maximum e limited to 50 s switching at zero current maximum e limited to 60 s switching at zero current maximum e limited to 60 s switching at zero current maximum e limited to 60 s switching at zero current maximum e limited to 60 s switching at zero current maximum e limited frequency at AC- 1000 1/h 1000	— at 400 V rated value	5.5 kW
	— at 500 V rated value	5.5 kW
- at 230 V rated value - at 400 V rated value - 5.5 kW - at 590 V rated value - 5.5 kW - 5.5 kW - 5.5 kW - 5.5 kW - 7.5	— at 690 V rated value	7.5 kW
- at 400 V rated value - at 500 V rated value - at 690 V rated value - at 690 V rated value  operating power for approx. 200000 operating cycles at AC-4  • at 400 V rated value • at 690 V rated value • at 690 V rated value • up to 230 V for current peak value n=20 rated value • up to 500 V for current peak value n=20 rated value • up to 500 V for current peak value n=20 rated value • up to 500 V for current peak value n=20 rated value • up to 690 V for current peak value n=20 rated value • up to 500 V for current peak value n=30 rated value • limited to 1 s switching at zero current maximum • limited to 10 S switching at zero current maximum • limited to 60 S switching at zero current ma	• at AC-3e	
- at 500 V rated value	— at 230 V rated value	3 kW
operating power for approx. 200000 operating cycles at AC-4  • at 400 V rated value • at 690 V rated value • up to 230 V for current peak value n=20 rated value • up to 500 V for current peak value n=20 rated value • up to 500 V for current peak value n=20 rated value • up to 500 V for current peak value n=20 rated value • up to 500 V for current peak value n=20 rated value • up to 500 V for current peak value n=20 rated value • up to 500 V for current peak value n=30 rated value • up to 400 V for current peak value n=30 rated value • up to 400 V for current peak value n=30 rated value • up to 500 V for current peak value n=30 rated value • up to 500 V for current peak value n=30 rated value • up to 500 V for current peak value n=30 rated value • up to 500 V for current peak value n=30 rated value • up to 500 V for current peak value n=30 rated value • up to 500 V for current peak value n=30 rated value • up to 500 V for current peak value n=30 rated value • up to 500 V for current peak value n=30 rated value • up to 500 V for current peak value n=30 rated value • up to 500 V for current peak value n=30 rated value • up to 500 V for current peak value n=30 rated value • up to 500 V for current peak value n=30 rated value • up to 500 V for current peak value n=30 rated value • up to 500 V for current peak value n=30 rated value • limited to 1 s switching at zero current maximum • limited to 5 s switching at zero current maximum • limited to 5 s switching at zero current maximum • limited to 60 s switching at zero current maximum • limited to 60 s switching at zero current maximum • limited to 60 s switching at zero current maximum • limited to 60 s switching at zero current maximum • limited to 60 s switching at zero current maximum • limited to 60 s switching at zero current maximum • limited to 60 s switching at zero current maximum • limited to 60 s switching at zero current maximum • limited to 60 s switching at zero current maximum • limited to 60 s switching at zero current maximum • limited to 60 s switch	— at 400 V rated value	5.5 kW
operating power for approx. 200000 operating cycles at AC-4  at 400 V rated value at 690 V rated value up to 400 V for current peak value n=20 rated value up to 500 V for current peak value n=20 rated value up to 690 V for current peak value n=20 rated value up to 690 V for current peak value n=20 rated value up to 690 V for current peak value n=20 rated value up to 690 V for current peak value n=30 rated value up to 500 V for current peak value n=30 rated value up to 500 V for current peak value n=30 rated value up to 500 V for current peak value n=30 rated value up to 500 V for current peak value n=30 rated value up to 500 V for current peak value n=30 rated value up to 500 V for current peak value n=30 rated value up to 500 V for current peak value n=30 rated value up to 690 V for current peak value n=30 rated value up to 690 V for current peak value n=30 rated value up to 690 V for current peak value n=30 rated value up to 690 V for current peak value n=30 rated value up to 690 V for current peak value n=30 rated value 20 A; Use minimum cross-section acc. to AC-1 rated value up to 400 °C up to 690 V for current maximum limited to 10 s switching at zero current maximum limited to 50 s switching at zero current maximum limited to 60 s switching at zero current maximum limited to 60 s switching at zero current maximum at AC-2 maximum at AC-2 maximum 1 000 1/h at AC-3 maximum 1 000 1/h at AC-3 maximum 1 000 1/h at AC-4 maximum 300 1/h control circuit/ Control	— at 500 V rated value	5.5 kW
* at 400 V rated value     * at 690 V rated value     * at 690 V rated value     * operating apparent power at AC-6a     * up to 230 V for current peak value n=20 rated value     * up to 500 V for current peak value n=20 rated value     * up to 500 V for current peak value n=20 rated value     * up to 500 V for current peak value n=20 rated value     * up to 500 V for current peak value n=20 rated value     * up to 500 V for current peak value n=30 rated value     * up to 500 V for current peak value n=30 rated value     * up to 500 V for current peak value n=30 rated value     * up to 500 V for current peak value n=30 rated value     * up to 690 V for current peak value n=30 rated value     * up to 690 V for current peak value n=30 rated value     * up to 690 V for current peak value n=30 rated value     * imited to 1 s switching at zero current maximum     * limited to 10 s switching at zero current maximum     * limited to 60 s switching at zero current maximu	— at 690 V rated value	7.5 kW
at 400 V rated value at 690 V rated value  by to 230 V for current peak value n=20 rated value  up to 500 V for current peak value n=20 rated value  up to 690 V for current peak value n=20 rated value  up to 690 V for current peak value n=20 rated value  up to 690 V for current peak value n=20 rated value  up to 230 V for current peak value n=30 rated value  up to 230 V for current peak value n=30 rated value  up to 400 V for current peak value n=30 rated value  up to 500 V for current peak value n=30 rated value  up to 500 V for current peak value n=30 rated value  up to 500 V for current peak value n=30 rated value  up to 500 V for current peak value n=30 rated value  short-time withstand current in cold operating state up to  ulimited to 1 s switching at zero current maximum  ilimited to 5 s switching at zero current maximum  ilimited to 10 s switching at zero current maximum  ilimited to 10 s switching at zero current maximum  ilimited to 10 s switching at zero current maximum  ilimited to 80 s switching at zero current maximum  ilimited to 10 s switching at zero current maximum  at AC-3 maximum  at AC-2 maximum  at AC-3 maximum  1 000 1/h  at AC-4 maximum  2 6 kW  4.5 kVA	operating power for approx. 200000 operating cycles at AC-	
at 690 V rated value  operating apparent power at AC-6a  up to 230 V for current peak value n=20 rated value  up to 500 V for current peak value n=20 rated value  up to 690 V for current peak value n=20 rated value  up to 230 V for current peak value n=20 rated value  up to 690 V for current peak value n=30 rated value  up to 230 V for current peak value n=30 rated value  up to 500 V for current peak value n=30 rated value  up to 500 V for current peak value n=30 rated value  up to 500 V for current peak value n=30 rated value  up to 500 V for current peak value n=30 rated value  up to 500 V for current peak value n=30 rated value  up to 690 V for current peak value n=30 rated value  short-time withstand current in cold operating state up to  40 °C  ilimited to 1 s switching at zero current maximum  ilimited to 10 s switching at zero current maximum  ilimited to 30 s switching at zero current maximum  ilimited to 60 s switching at zero cur	4	
operating apparent power at AC-6a  • up to 230 V for current peak value n=20 rated value • up to 400 V for current peak value n=20 rated value • up to 690 V for current peak value n=20 rated value • up to 690 V for current peak value n=20 rated value • up to 230 V for current peak value n=30 rated value • up to 400 V for current peak value n=30 rated value • up to 500 V for current peak value n=30 rated value • up to 500 V for current peak value n=30 rated value • up to 500 V for current peak value n=30 rated value • up to 690 V for current peak value n=30 rated value • up to 690 V for current peak value n=30 rated value • up to 690 V for current peak value n=30 rated value • limited to 1 s switching at zero current maximum • limited to 5 s switching at zero current maximum • limited to 5 s switching at zero current maximum • limited to 10 s switching at zero current maximum • limited to 30 s switching at zero current maximum • limited to 6	<ul> <li>at 400 V rated value</li> </ul>	2.6 kW
up to 230 V for current peak value n=20 rated value up to 400 V for current peak value n=20 rated value up to 500 V for current peak value n=20 rated value up to 690 V for current peak value n=20 rated value up to 690 V for current peak value n=20 rated value 10.7 kVA  operating apparent power at AC-6a up to 230 V for current peak value n=30 rated value up to 400 V for current peak value n=30 rated value up to 500 V for current peak value n=30 rated value up to 690 V for current peak value n=30 rated value up to 690 V for current peak value n=30 rated value sup to 690 V for current peak value n=30 rated value limited to 1 s switching at zero current maximum limited to 1 s switching at zero current maximum limited to 10 s switching at zero current maximum limited to 10 s switching at zero current maximum limited to 30 s switching at zero current maximum limited to 60 s switching at zero current maximum limited to 60 s switching at zero current maximum limited to 60 s switching at zero current maximum  no-load switching frequency at AC  operating frequency  at AC-1 maximum  at AC-2 maximum  at AC-3 maximum  1 000 1/h  at AC-3 maximum  1 000 1/h  at AC-4 maximum  at AC-4 maximum  300 1/h  control Circuit/ Control	at 690 V rated value	4.6 kW
up to 400 V for current peak value n=20 rated value up to 500 V for current peak value n=20 rated value up to 690 V for current peak value n=30 rated value up to 230 V for current peak value n=30 rated value up to 400 V for current peak value n=30 rated value up to 500 V for current peak value n=30 rated value up to 690 V for current peak value n=30 rated value up to 690 V for current peak value n=30 rated value up to 690 V for current peak value n=30 rated value short-time withstand current in cold operating state up to 40 °C limited to 1 s switching at zero current maximum limited to 5 s switching at zero current maximum limited to 10 s switching at zero current maximum limited to 60 s switching at zero current maximum limited to 60 s switching at zero current maximum limited to 60 s switching at zero current maximum slimited frequency at AC  operating frequency at AC-1 maximum 1 000 1/h at AC-2 maximum 1 000 1/h at AC-3 maximum 1 000 1/h at AC-3 maximum 1 000 1/h at AC-4 maximum 1 000 1/h at AC-3 maximum 1 000 1/h at AC-4 maximum 300 1/h  control circuit/ Control	operating apparent power at AC-6a	
up to 500 V for current peak value n=20 rated value  up to 690 V for current peak value n=20 rated value  up to 230 V for current peak value n=30 rated value  up to 500 V for current peak value n=30 rated value  up to 500 V for current peak value n=30 rated value  up to 500 V for current peak value n=30 rated value  up to 500 V for current peak value n=30 rated value  up to 690 V for current peak value n=30 rated value  up to 690 V for current peak value n=30 rated value  up to 690 V for current peak value n=30 rated value  up to 690 V for current peak value n=30 rated value  short-time withstand current in cold operating state up to 40 °C  ulimited to 1 s switching at zero current maximum  limited to 5 s switching at zero current maximum  limited to 10 s switching at zero current maximum  limited to 30 s switching at zero current maximum  limited to 60 s switching at zero current maximum  limited to 60 s switching at zero current maximum  ro-load switching frequency  at AC  foon 1/h  at AC-2 maximum  at AC-3 maximum  l 000 1/h  at AC-3 maximum  l 000 1/h  at AC-3 maximum  l 000 1/h  at AC-4 maximum  l 000 1/h  at AC-3 maximum  l 000 1/h  at AC-4 maximum  l 000 1/h	·	4.5 kVA
up to 690 V for current peak value n=20 rated value  operating apparent power at AC-6a  up to 230 V for current peak value n=30 rated value  up to 400 V for current peak value n=30 rated value  up to 500 V for current peak value n=30 rated value  up to 690 V for current peak value n=30 rated value  up to 690 V for current peak value n=30 rated value  short-time withstand current in cold operating state up to 40 °C  ilimited to 1 s switching at zero current maximum  limited to 5 s switching at zero current maximum  limited to 10 s switching at zero current maximum  limited to 30 s switching at zero current maximum  limited to 60 s switching at zero current maximum  limited to 60 s switching at zero current maximum  limited to 60 s switching at zero current maximum  limited to 60 s switching at zero current maximum  at AC  footo 1/h  operating frequency  at AC  at AC-1 maximum  1 000 1/h  at AC-2 maximum  1 000 1/h  at AC-3 maximum  1 000 1/h  at AC-3 maximum  1 000 1/h  at AC-4 maximum  300 1/h  control circuit/ Control		7.8 kVA
operating apparent power at AC-6a  • up to 230 V for current peak value n=30 rated value  • up to 400 V for current peak value n=30 rated value  • up to 500 V for current peak value n=30 rated value  • up to 690 V for current peak value n=30 rated value  • up to 690 V for current peak value n=30 rated value  short-time withstand current in cold operating state up to 40 °C  • limited to 1 s switching at zero current maximum  • limited to 10 s switching at zero current maximum  • limited to 10 s switching at zero current maximum  • limited to 30 s switching at zero current maximum  • limited to 60 s switching at zero current maximum  • limited to 60 s switching at zero current maximum  • limited to 60 s switching at zero current maximum  • limited to 60 s switching at zero current maximum  • limited to 60 s switching at zero current maximum  • limited to 60 s switching at zero current maximum  • loo 1/h  • at AC-1 maximum  • at AC-2 maximum  • at AC-3 maximum  • at AC-3 maximum  • at AC-4 maximum  • at AC-5 more in the value  • at AC-4 maximum  • at AC-4 maximum  • at AC-4 maximum  • at AC-5 maximum  • at AC-6 maximum  • at AC-7 maximum  • at AC-7 maximum  • at AC-8 maximum  • at AC-9 maximum  • at AC-9 maximum  • at AC-1 maximum  • at AC-1 maximum  • at AC-3 maximum  • at AC-3 maximum  • at AC-4 maximum  • at AC-5 maximum  • at AC-6 maximum  • at AC-7 maximum  • at AC-7 maximum  • at AC-8 maximum  • at AC-9 maximum  • at AC-9 maximum  • at AC-9 maximum  • at AC-1 maximum  • at AC-1 maximum	<ul> <li>up to 500 V for current peak value n=20 rated value</li> </ul>	9.8 kVA
up to 230 V for current peak value n=30 rated value up to 400 V for current peak value n=30 rated value up to 500 V for current peak value n=30 rated value up to 690 V for current peak value n=30 rated value up to 690 V for current peak value n=30 rated value up to 690 V for current peak value n=30 rated value short-time withstand current in cold operating state up to 40 °C  ilmited to 1 s switching at zero current maximum limited to 1 s switching at zero current maximum limited to 10 s switching at zero current maximum limited to 30 s switching at zero current maximum limited to 60 s swi	·	10.7 kVA
up to 400 V for current peak value n=30 rated value up to 500 V for current peak value n=30 rated value up to 690 V for current peak value n=30 rated value short-time withstand current in cold operating state up to 40 °C  ilimited to 1 s switching at zero current maximum limited to 5 s switching at zero current maximum limited to 10 s switching at zero current maximum limited to 30 s switching at zero current maximum limited to 30 s switching at zero current maximum limited to 60 s switching at zero current maximum limited to 60 s switching at zero current maximum limited to 60 s switching at zero current maximum limited to 60 s switching at zero current maximum limited to 60 s switching at zero current maximum looload switching frequency at AC  at AC  to AC-1 rated value  105 A; Use minimum cross-section acc. to AC-1 rated value  105 A; Use minimum cross-section acc. to AC-1 rated value  105 A; Use minimum cross-section acc. to AC-1 rated value  105 A; Use minimum cross-section acc. to AC-1 rated value  105 A; Use minimum cross-section acc. to AC-1 rated value  105 A; Use minimum cross-section acc. to AC-1 rated value  105 A; Use minimum cross-section acc. to AC-1 rated value  105 A; Use minimum cross-section acc. to AC-1 rated value  105 A; Use minimum cross-section acc. to AC-1 rated value  105 A; Use minimum cross-section acc. to AC-1 rated value  105 A; Use minimum cross-section acc. to AC-1 rated value  105 A; Use minimum cross-section acc. to AC-1 rated value  105 A; Use minimum cross-section acc. to AC-1 rated value  105 A; Use minimum cross-section acc. to AC-1 rated value  105 A; Use minimum cross-section acc. to AC-1 rated value  106 A; Use minimum cross-section acc. to AC-1 rated value	operating apparent power at AC-6a	
up to 500 V for current peak value n=30 rated value     up to 690 V for current peak value n=30 rated value  short-time withstand current in cold operating state up to 40 °C  ilimited to 1 s switching at zero current maximum  ilimited to 5 s switching at zero current maximum  ilimited to 10 s switching at zero current maximum  ilimited to 30 s switching at zero current maximum  ilimited to 30 s switching at zero current maximum  ilimited to 60 s switching at zero current maxim	• up to 230 V for current peak value n=30 rated value	3 kVA
• up to 690 V for current peak value n=30 rated value  short-time withstand current in cold operating state up to 40 °C  • limited to 1 s switching at zero current maximum  • limited to 5 s switching at zero current maximum  • limited to 10 s switching at zero current maximum  • limited to 30 s switching at zero current maximum  • limited to 60 s switching at zero current maximum  • limited to 60 s switching at zero current maximum  • limited to 60 s switching at zero current maximum  no-load switching frequency  • at AC  operating frequency  • at AC-2 maximum  1 000 1/h  • at AC-3 maximum  1 000 1/h  • at AC-3 maximum  1 000 1/h  • at AC-4 maximum  210 A; Use minimum cross-section acc. to AC-1 rated value  170 A; Use minimum cross-s	• up to 400 V for current peak value n=30 rated value	5.2 kVA
short-time withstand current in cold operating state up to 40 °C  • limited to 1 s switching at zero current maximum • limited to 5 s switching at zero current maximum • limited to 10 s switching at zero current maximum • limited to 30 s switching at zero current maximum • limited to 30 s switching at zero current maximum • limited to 60 s switching at zero current maximum • limited to 60 s switching at zero current maximum  • limited to 60 s switching at zero current maximum  no-load switching frequency • at AC  operating frequency • at AC-1 maximum • at AC-2 maximum • at AC-3 maximum • at AC-3 maximum • at AC-4 maximum • at AC-6 control	• up to 500 V for current peak value n=30 rated value	6.5 kVA
Ilimited to 1 s switching at zero current maximum     Ilimited to 5 s switching at zero current maximum     Ilimited to 10 s switching at zero current maximum     Ilimited to 10 s switching at zero current maximum     Ilimited to 30 s switching at zero current maximum     Ilimited to 30 s switching at zero current maximum     Ilimited to 60 s switching at zero current maximum     Ilimited to 60 s switching at zero current maximum     Ilimited to 60 s switching at zero current maximum     Ilimited to 60 s switching at zero current maximum     Interview of the switching frequency     Interview of the	• up to 690 V for current peak value n=30 rated value	9 kVA
<ul> <li>limited to 1 s switching at zero current maximum</li> <li>limited to 5 s switching at zero current maximum</li> <li>limited to 10 s switching at zero current maximum</li> <li>limited to 30 s switching at zero current maximum</li> <li>limited to 30 s switching at zero current maximum</li> <li>limited to 60 s switching at zero current maximum</li> <li>limited to 60 s switching at zero current maximum</li> <li>limited to 60 s switching at zero current maximum</li> <li>A; Use minimum cross-section acc. to AC-1 rated value</li> <li>limited to 60 s switching at zero current maximum</li> <li>A; Use minimum cross-section acc. to AC-1 rated value</li> <li>limited to 60 s switching at zero current maximum</li> <li>A; Use minimum cross-section acc. to AC-1 rated value</li> <li>limited to 60 s switching at zero current maximum</li> <li>limited to 30 s switching at zero current maximum</li> <li>loo 1/h</li> <li>at AC-1 maximum</li> <li>at AC-2 maximum</li> <li>at AC-3 maximum</li> <li>at AC-3 maximum</li> <li>at AC-4 maximum</li> <li>at AC-4 maximum</li> <li>at AC-4 maximum</li> <li>at AC-4 maximum</li> <li>at AC-5 control</li> </ul>		
<ul> <li>limited to 5 s switching at zero current maximum</li> <li>limited to 10 s switching at zero current maximum</li> <li>limited to 30 s switching at zero current maximum</li> <li>limited to 30 s switching at zero current maximum</li> <li>limited to 60 s switching at zero current maximum</li> <li>limited to 60 s switching at zero current maximum</li> <li>no-load switching frequency</li> <li>at AC</li> <li>at AC-1 maximum</li> <li>at AC-2 maximum</li> <li>at AC-3 maximum</li> <li>at AC-3 maximum</li> <li>at AC-4 maximum</li> <li>at AC-4 maximum</li> <li>at AC-4 maximum</li> <li>at AC-6 maximum</li> <li>at AC-7 maximum</li> <li>at AC-8 maximum</li> <li>at AC-9 maximum</li> <li>at AC-1 maximum</li> <li>at AC-1 maximum</li> <li>at AC-3 maximum</li> <li>at AC-4 maximum</li> <li>at AC-6 maximum</li> <li>at AC-7 maximum</li> <li>at AC-8 maximum</li> <li>at AC-9 maximum</li> <li>at AC-1 maximum</li> <li>at AC-1 maximum</li> <li>at AC-2 maximum</li> <li>at AC-3 maximum</li> <li>at AC-4 maximum</li> <li>at AC-6 maximum</li> <li>at AC-7 maximum</li> <li>at AC-8 maximum</li> <li>at AC-9 maximum</li> <li>at AC-9</li></ul>		240 A. Haa minimum areas a - 15 to A.O. 4 1
<ul> <li>limited to 10 s switching at zero current maximum</li> <li>limited to 30 s switching at zero current maximum</li> <li>limited to 60 s switching at zero current maximum</li> <li>limited to 60 s switching at zero current maximum</li> <li>no-load switching frequency</li> <li>at AC</li> <li>operating frequency</li> <li>at AC-1 maximum</li> <li>at AC-2 maximum</li> <li>at AC-3 maximum</li> <li>at AC-3 maximum</li> <li>at AC-3 maximum</li> <li>at AC-4 maximum</li> <li>at AC-5 maximum</li> <li>at AC-6 maximum</li> <li>at AC-7 maximum</li> <li>at AC-7 maximum</li> <li>at AC-8 maximum</li> <li>at AC-9 maximum</li> <li>at AC-1 maximum</li> <li>at AC-1 maximum</li> <li>at AC-2 maximum</li> <li>at AC-3 maximum</li> <li>at AC-4 maximum</li> <li>at AC-4 maximum</li> <li>at AC-5 maximum</li> <li>at AC-6 maximum</li> <li>at AC-7 maximum</li> <li>at AC-7 maximum</li> <li>at AC-8 maximum</li> <li>at AC-9 maximum</li></ul>	ū	
<ul> <li>Ilimited to 30 s switching at zero current maximum</li> <li>Ilimited to 60 s switching at zero current maximum</li> <li>Ilimited to 60 s switching at zero current maximum</li> <li>Ilimited to 60 s switching at zero current maximum</li> <li>Ilimited to 60 s switching at zero current maximum</li> <li>Ilimited to 60 s switching at zero current maximum</li> <li>Ilimited to 60 s switching at zero current maximum</li> <li>Ilimited to 60 s switching at zero current maximum</li> <li>Ilimited to 60 s switching at zero current maximum</li> <li>Ilimited to 60 s switching at zero current maximum cross-section acc. to AC-1 rated value</li> <li>Ilimited to 60 s switching at zero current maximum</li> <li>Ilimited to 60 s switching at zero current maximum</li> <li>Ilimited to 60 s switching at zero current maximum</li> <li>Ilimited to 60 s switching at zero current maximum</li> <li>Ilimited to 60 s switching at zero current maximum</li> <li>Ilimited to 60 s switching acc. to AC-1 rated value</li> <li>Ilimited to 60 s switching acc. to AC-1 rated value</li> <li>Ilimited to 60 s switching acc. to AC-1 rated value</li> <li>Ilimited to 60 s switching acc. to AC-1 rated value</li> <li>Ilimited to 60 s switching acc. to AC-1 rated value</li> <li>Ilimited to 60 s switching acc. to AC-1 rated value</li> <li>Ilimited to 60 s switching acc. to AC-1 rated value</li> <li>Ilimited to 60 s switching acc. to AC-1 rated value</li> <li>Ilimited to 60 s switching acc. to AC-1 rated value</li> <li>Ilimited to 60 s switching acc. to AC-1 rated value</li> <li>Ilimited to AC-1 rated value<td>-</td><td></td></li></ul>	-	
Ilimited to 60 s switching at zero current maximum  no-load switching frequency  at AC  operating frequency  at AC-1 maximum  1 000 1/h  at AC-2 maximum  1 000 1/h  at AC-3 maximum  1 000 1/h  at AC-3e maximum  1 000 1/h  at AC-4 maximum  1 000 1/h  at AC-4 maximum  300 1/h  Control circuit/ Control	-	
no-load switching frequency	-	
● at AC  operating frequency  ● at AC-1 maximum  ● at AC-2 maximum  ● at AC-3 maximum  ● at AC-3 maximum  ● at AC-3e maximum  ● at AC-4 maximum  ● at AC-4 maximum  Out 1/h  ● at AC-4 maximum  at AC-4 maximum  Out 1/h	·	105 A; Use minimum cross-section acc. to AC-1 rated value
operating frequency         • at AC-1 maximum       1 000 1/h         • at AC-2 maximum       1 000 1/h         • at AC-3 maximum       1 000 1/h         • at AC-3e maximum       1 000 1/h         • at AC-4 maximum       300 1/h    Control circuit/ Control		
<ul> <li>at AC-1 maximum</li> <li>at AC-2 maximum</li> <li>at AC-3 maximum</li> <li>at AC-3 maximum</li> <li>at AC-3e maximum</li> <li>at AC-4 maximum</li> <li>at AC-4 maximum</li> <li>at AC-4 maximum</li> <li>at AC-4 maximum</li> </ul>		5 000 1/h
<ul> <li>at AC-2 maximum</li> <li>at AC-3 maximum</li> <li>at AC-3e maximum</li> <li>at AC-3e maximum</li> <li>at AC-4 maximum</li> <li>at AC-4 maximum</li> <li>300 1/h</li> </ul> Control circuit/ Control		
<ul> <li>at AC-3 maximum</li> <li>at AC-3e maximum</li> <li>at AC-4 maximum</li> <li>at AC-4 maximum</li> <li>300 1/h</li> </ul> Control circuit/ Control		
<ul> <li>at AC-3e maximum</li> <li>at AC-4 maximum</li> <li>Control circuit/ Control</li> </ul>		
• at AC-4 maximum  Control circuit/ Control		
Control circuit/ Control	• at AC-3e maximum	1 000 1/h
		300 1/h
type of voltage of the control supply voltage	Control circuit/ Control	
	type of voltage of the control supply voltage	AC

control supply voltage at AC	
at 50 Hz rated value	110 V
at 60 Hz rated value	110 V
operating range factor control supply voltage rated value of magnet coil at AC	
● at 50 Hz	0.8 1.1
• at 60 Hz	0.85 1.1
apparent pick-up power of magnet coil at AC	
• at 50 Hz	68 VA
• at 60 Hz	67 VA
inductive power factor with closing power of the coil	
• at 50 Hz	0.72
• at 60 Hz	0.74
apparent holding power of magnet coil at AC	
• at 50 Hz	7.9 VA
• at 60 Hz	6.5 VA
inductive power factor with the holding power of the coil	
• at 50 Hz	0.25
• at 60 Hz	0.28
closing delay	
• at AC	8 40 ms
opening delay	
• at AC	4 16 ms
arcing time	10 10 ms
control version of the switch operating mechanism	Standard A1 - A2
Auxiliary circuit	
number of NC contacts for auxiliary contacts instantaneous contact	2
number of NO contacts for auxiliary contacts instantaneous contact	2
operational current at AC-12 maximum	10 A
operational current at AC-15	
• at 230 V rated value	6 A
• at 400 V rated value	3 A
• at 500 V rated value	2 A
at 690 V rated value	1 A
operational current at DC-12	
• at 24 V rated value	10 A
• at 48 V rated value	6 A
• at 60 V rated value	6 A
• at 110 V rated value	3 A
• at 125 V rated value	2 A
• at 220 V rated value	1 A
at 600 V rated value	0.15 A
operational current at DC-13	
• at 24 V rated value	6 A
• at 48 V rated value	2 A
• at 60 V rated value	2 A
• at 110 V rated value	1 A
• at 125 V rated value	0.9 A
• at 220 V rated value	0.3 A
• at 600 V rated value	0.1 A
contact reliability of auxiliary contacts	1 faulty switching per 100 million (17 V, 1 mA)
UL/CSA ratings	
full-load current (FLA) for 3-phase AC motor	
at 480 V rated value	11 A
• at 600 V rated value	11 A
yielded mechanical performance [hp]	
for single-phase AC motor	
— at 110/120 V rated value	1 hp
— at 230 V rated value	2 hp

<ul> <li>for 3-phase AC motor</li> </ul>	
— at 200/208 V rated value	3 hp
— at 220/230 V rated value	3 hp
<ul> <li>— at 460/480 V rated value</li> </ul>	7.5 hp
— at 575/600 V rated value	10 hp
contact rating of auxiliary contacts according to UL	A600 / Q600
Short-circuit protection	
design of the fuse link	
<ul> <li>for short-circuit protection of the main circuit</li> </ul>	
<ul> <li>— with type of coordination 1 required</li> </ul>	gG: 63A (690V,100kA), aM: 32A (690V,100kA), BS88: 63A (415V,80kA)
<ul> <li>— with type of assignment 2 required</li> </ul>	gG: 25A (690V,100kA), aM: 20A (690V,100kA), BS88: 25A (415V,80kA)
<ul> <li>for short-circuit protection of the auxiliary switch required</li> </ul>	gG: 10 A (500 V, 1 kA)
Installation/ mounting/ dimensions	
mounting position	+/-180° rotation possible on vertical mounting surface; can be tilted forward and backward by +/- $22.5^\circ$ on vertical mounting surface
fastening method	screw and snap-on mounting onto 35 mm DIN rail according to DIN EN 60715
side-by-side mounting	Yes
height	85 mm
width	45 mm
depth	141 mm
required spacing	
<ul><li>with side-by-side mounting</li></ul>	
— forwards	10 mm
— upwards	10 mm
— downwards	10 mm
— at the side	0 mm
<ul> <li>for grounded parts</li> </ul>	
— forwards	10 mm
— upwards	10 mm
— at the side	6 mm
— downwards	10 mm
<ul><li>for live parts</li></ul>	
— forwards	10 mm
— upwards	10 mm
— downwards	10 mm
— at the side	6 mm
Connections/ Terminals	
type of electrical connection	
for main current circuit	screw-type terminals
<ul> <li>for auxiliary and control circuit</li> </ul>	screw-type terminals
<ul> <li>at contactor for auxiliary contacts</li> </ul>	Screw-type terminals
of magnet coil	Screw-type terminals
type of connectable conductor cross-sections for main contacts	
• solid	2x (1 2.5 mm²), 2x (2.5 10 mm²)
• solid or stranded	2x (1 2.5 mm²), 2x (2.5 10 mm²)
finely stranded with core end processing	2x (1 2.5 mm²), 2x (2.5 6 mm²), 1x 10 mm²
connectable conductor cross-section for main contacts	
• solid	1 10 mm²
• stranded	1 10 mm²
finely stranded with core end processing	1 10 mm²
connectable conductor cross-section for auxiliary contacts	
<ul> <li>solid or stranded</li> </ul>	0.5 2.5 mm²
finely stranded with core end processing	0.5 2.5 mm²
type of connectable conductor cross-sections	
<ul> <li>for auxiliary contacts</li> </ul>	
— solid or stranded	2x (0.5 1.5 mm²), 2x (0.75 2.5 mm²)
<ul> <li>finely stranded with core end processing</li> </ul>	2x (0.5 1.5 mm²), 2x (0.75 2.5 mm²)
for AWG cables for auxiliary contacts	2x (20 16), 2x (18 14)
AWG number as coded connectable conductor cross section	
for main contacts	16 8

• for auxiliary contacts	20 14
Safety related data	
product function	
<ul> <li>mirror contact according to IEC 60947-4-1</li> </ul>	Yes
<ul> <li>positively driven operation according to IEC 60947-5-1</li> </ul>	No
B10 value with high demand rate according to SN 31920	450 000
proportion of dangerous failures	
<ul> <li>with low demand rate according to SN 31920</li> </ul>	40 %
<ul> <li>with high demand rate according to SN 31920</li> </ul>	73 %
failure rate [FIT] with low demand rate according to SN 31920	100 FIT
T1 value for proof test interval or service life according to IEC 61508	20 a
protection class IP on the front according to IEC 60529	IP20
touch protection on the front according to IEC 60529	finger-safe, for vertical contact from the front
suitability for use	
<ul> <li>safety-related switching OFF</li> </ul>	Yes

Certificates/ approvals

## **General Product Approval**





Confirmation



<u>KC</u>



Functional

EMC Safety/Safety of Machinery

Declaration of Conformity Test Certificates



Type Examination Certificate





Special Test Certificate

Type Test Certificates/Test Report

## Marine / Shipping













other Railway Environment

Confirmation



Confirmation

Vibration and Shock

Environmental Confirmations

## Further information

Siemens has decided to exit the Russian market (see here).

 $\underline{\text{https://press.siemens.com/global/en/pressrelease/siemens-wind-down-russian-business}}$ 

Siemens is working on the renewal of the current EAC certificates.

Please contact your local Siemens office on the status of validity of the EAC certification if you intend to import or offer to supply these products to an EAC relevant market (other than the sanctioned EAEU member states Russia or Belarus).

Information on the packaging

https://support.industry.siemens.com/cs/ww/en/view/109813875

Information- and Downloadcenter (Catalogs, Brochures,...)

https://www.siemens.com/ic10

Industry Mall (Online ordering system)

https://mall.industry.siemens.com/mall/en/en/Catalog/product?mlfb=3RT2024-1AG24

Cax online generator

http://support.automation.siemens.com/WW/CAXorder/default.aspx?lang=en&mlfb=3RT2024-1AG24

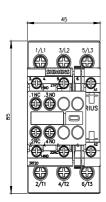
Service&Support (Manuals, Certificates, Characteristics, FAQs,...)

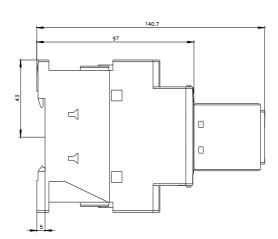
https://support.industry.siemens.com/cs/ww/en/ps/3RT2024-1AG24

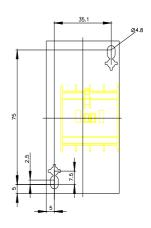
 $Image\ database\ (product\ images,\ 2D\ dimension\ drawings,\ 3D\ models,\ device\ circuit\ diagrams,\ EPLAN\ macros,\ ...)$ 

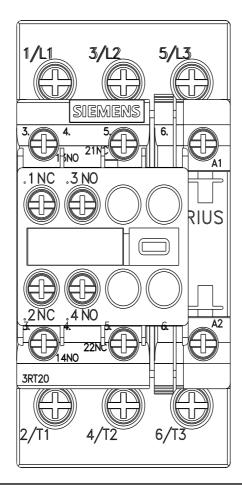
http://www.automation.siemens.com/bilddb/cax\_de.aspx?mlfb=3RT2024-1AG24&lang=en

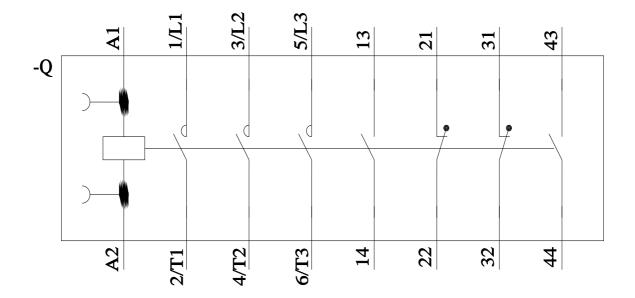
http://www.automation.siemens.com/bilddb/index.aspx?view=Search&mlfb=3RT2024-1AG24&objecttype=14&gridview=view1











last modified: 2/10/2023 🖸