

1332125

https://www.phoenixcontact.com/us/products/1332125

Please be informed that the data shown in this PDF document is generated from our online catalog. Please find the complete data in the user documentation. Our general terms of use for downloads are valid.

SMD male connector, nominal current: 0.5 A, Test voltage: 500 V AC, number of positions: 40, pitch: 0.635 mm, color: black, contact surface: Gold, contact connection type: Pin, mounting: SMD soldering



Your advantages

- · Design-in support during device development through M-CAD/E-CAD data and a free sample service
- · Cost and space savings with the comprehensive portfolio available in various stack heights
- · Easy mating with integrated keyways and tolerance compensation for error-free production
- · Time savings during the development process with customer-specific simulations for data integrity
- · Gold-plated contacts ensure transfer quality remains stable over the long term
- High-speed data transmission up to 30 Gbps for various possible applications

Commercial data

Item number	1332125
Packing unit	600 pc
Minimum order quantity	600 pc
Sales key	AA23
Product key	AAWGCB
GTIN	4063151628178
Weight per piece (including packing)	1.543 g
Weight per piece (excluding packing)	1.543 g
Customs tariff number	85366930
Country of origin	CN



1332125

https://www.phoenixcontact.com/us/products/1332125

Technical data

Product properties

Product type	SMD male connector
Product family	FS 0,635/MV-R- 8,0
Number of positions	40
Pitch	0.635 mm
Number of rows	2
Pin layout	Linear pad geometry

Electrical properties

Nominal current I _N	0.5 A IEC 60512-5-2:2002-02 (40-pos. / 60-pos.)
Degree of pollution	3
Contact resistance	70 mΩ
Test voltage	500 V AC IEC 60512-4-1:2003
Rated voltage (I/1)	125 V
Rated surge voltage (I/1)	0.8 kV

Mounting

Mounting type	SMD soldering
Pin layout	Linear pad geometry
Processing notes	

•	
Process	Reflow soldering
Moisture Sensitive Level	MSL 1
Classification temperature T _c	260 °C
Solder cycles in the reflow	3

Material specifications

Material data - contact

Note	WEEE/RoHS-compliant, free of whiskers according to IEC 60068-2-82/JEDEC JESD 201
Contact material	Cu alloy
Surface characteristics	Selective coating
Metal surface contact area (top layer)	Gold (Au)
Metal surface contact area (middle layer)	Nickel (Ni)
Metal surface soldering area (top layer)	Tin (Sn)
Metal surface soldering area (middle layer)	Nickel (Ni)

Material data - housing

Material data - Housing	
Color (Housing)	black (9005)
Insulating material	LCP

Notes



1332125

https://www.phoenixcontact.com/us/products/1332125

Notes on operation	The permissible voltage during operation depends on the application, taking into consideration the air clearances and creepage distances within the scope of insulation requirements in accordance with IEC 60664-1.
Dimensions	
Dimensional drawing	ph ph
Pitch	0.635 mm
Width [w]	19.57 mm
Height [h]	8.6 mm
Length [I]	5.2 mm
Installed height	8 mm
Application	
Contact cover	0.6 mm
Center offset	± 0.5 mm in longitudinal and transverse direction
Stack height	9 mm Tolerance: +0.6 mm (in combination with Range of articles:FS 0,635/FV-R- 4,0)
	15 mm Tolerance: +0.6 mm (in combination with Range of articles:FS 0,635/FV-R-10,0)
Wipe length	0.6 mm
Angular tolerance	± 10 ° in longitudinal and transverse direction (when plugging in)
	± 2 ° in longitudinal and transverse direction (when plugged in)
PCB design	
Pad geometry	0.35 x 1.8 mm
Hole diameter	0.9 mm
Electrical tests	
Thermal test Test group C	
Specification	IEC 60512-5-2:2002-02
Tested number of positions	60
Insulation resistance	
Specification	IEC 60512-3-1:2002-02
Insulation resistance, neighboring positions	≥ 5 GΩ
Air clearances and creepage distances	
Specification	IEC 60664-1:2007-04
Minimum value for clearance and creepage distance	0.19 mm

Environmental and real-life conditions



1332125

https://www.phoenixcontact.com/us/products/1332125

Vibration test

Specification	IEC 60068-2-6:2007-12
Frequency	10 - 55 - 10 Hz
Sweep speed	1 octave/min
Amplitude	1.52 mm
Acceleration	181 m/s²
Test duration per axis	2 h

Durability test

Specification	IEC 60512-9-1:2010-03 (following)
Contact resistance R ₁	70 mΩ
Contact resistance R ₂	70 mΩ
Insertion/withdrawal cycles	50
Insulation resistance, neighboring positions	≥ 5 GΩ

Climatic test

Specification	IEC 60068-2-60:2015-06
Corrosive stress	Method 4, 10 days
Thermal stress	125 °C/168 h
Power-frequency withstand voltage	500 V

Ambient conditions

Ambient temperature (operation)	-55 °C 125 °C
Ambient temperature (storage/transport)	-40 °C 70 °C
Relative humidity (storage/transport)	30 % 70 %
Ambient temperature (assembly)	-5 °C 100 °C

Packaging specifications

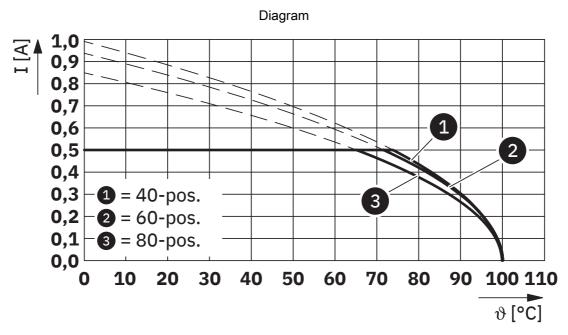
Dimensional drawing	W. T.	
Type of packaging	44 mm wide tape	
[W] tape width	44 mm	
[W2] coil overall dimension	50.4 mm	
[A] coil diameter	330 mm	
Outer packaging type	Transparent-Bag	
ESD level	(D) electrostatically conductive	
Specification	DIN EN 61340-5-1 (VDE 0300-5-1): 2008-07	



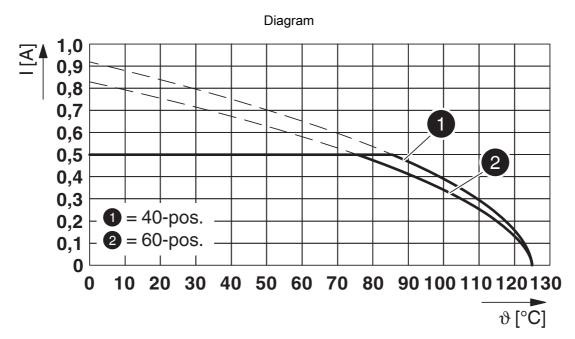
1332125

https://www.phoenixcontact.com/us/products/1332125

Drawings



Type: FS 0,635/...-FV-F-6,0 with FS 0,635/...-FV-F-6,0



Type: FS 0,635/...-MV-R- 8,0 with FS 0,635/...-FV-R-10,0



1332125

https://www.phoenixcontact.com/us/products/1332125

Approvals

To download certificates, visit the product detail page: https://www.phoenixcontact.com/us/products/1332125

e 911 us	cULus Recognized Approval ID: E118976-20230512				
		Nominal voltage U_N	Nominal current I _N	Cross section AWG	Cross section mm ²
		29.9 V	0.5 A	-	-



1332125

https://www.phoenixcontact.com/us/products/1332125

Classifications

ECLASS

	ECLASS-11.0	27460201			
	ECLASS-12.0	27460201			
	ECLASS-13.0	27460201			
ETIM					
	ETIM 9.0	EC002637			
UNSPSC					
	UNSPSC 21.0	39121400			



1332125

https://www.phoenixcontact.com/us/products/1332125

Environmental product compliance

EU RoHS					
Fulfills EU RoHS substance requirements	Yes, No exemptions				
China RoHS					
Environment friendly use period (EFUP)	EFUP-E				
	No hazardous substances above the limits				

REACH candidate substance (CAS No.)

No substance above 0.1 wt%



1332125

https://www.phoenixcontact.com/us/products/1332125

Mandatory accessories

FS 0,635/40-FV-R-4,0 - SMD female connectors

1333897

https://www.phoenixcontact.com/us/products/1333897

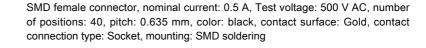
SMD female connector, nominal current: 0.5 A, Test voltage: 500 V AC, number of positions: 40, pitch: 0.635 mm, color: black, contact surface: Gold, contact connection type: Socket, mounting: SMD soldering



FS 0,635/40-FV-R-10,0 - SMD female connectors

1334090

https://www.phoenixcontact.com/us/products/1334090







1332125

https://www.phoenixcontact.com/us/products/1332125

FS 0,635/40-FV-F-6,0 - SMD female connectors

1439170

https://www.phoenixcontact.com/us/products/1439170

SMD female connector, nominal current: 0.5 A, Test voltage: 500 V AC, number of positions: 40, pitch: 0.635 mm, color: black, contact surface: Gold, contact connection type: Socket, mounting: SMD soldering

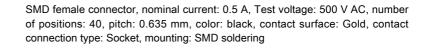


Accessories

FS 0,635/40-FV-R-10,0 - SMD female connectors

1334090

https://www.phoenixcontact.com/us/products/1334090





Phoenix Contact 2024 © - all rights reserved https://www.phoenixcontact.com

Phoenix Contact USA 586 Fulling Mill Road Middletown, PA 17057, United States (+717) 944-1300 info@phoenixcon.com