## **SIEMENS**

Data sheet 3TY6561-1A



Auxiliary switch block, for 3TB52...3TB56, 3TC52, 3TC56, left

product designation	Auxiliary switch left
suitability for use	Contactor relay and power contactor
General technical data	
size of contactor	8 12
insulation voltage with degree of pollution 3 at AC rated value	690 V
surge voltage resistance rated value	6 kV
protection class IP on the front	IP20
mechanical service life (operating cycles) typical	10 000 000
Substance Prohibitance (Date)	07/01/2006
number of NC contacts for auxiliary contacts	
<ul> <li>instantaneous contact</li> </ul>	1
lagging switching	0
number of NO contacts for auxiliary contacts	
<ul> <li>instantaneous contact</li> </ul>	1
leading contact	0
number of CO contacts of auxiliary contacts instantaneous contact	0
operational current of auxiliary contacts at AC-12	
• at 24 V	10 A
• at 230 V	10 A
operational current of auxiliary contacts at AC-14	
• at 125 V	10 A
operational current of auxiliary contacts at AC-12 maximum	10 A
operational current of auxiliary contacts at AC-15	
• at 24 V	10 A
• at 230 V	5.6 A
• at 400 V	3.6 A
operational current of auxiliary contacts at DC-12	
• at 24 V	10 A
• at 110 V	8 A
• at 220 V	2 A
operational current of auxiliary contacts at DC-13	
• at 24 V	10 A
• at 48 V	5 A
• at 60 V	5 A
• at 110 V	2.4 A
• at 125 V	2.1 A
• at 220 V	1.1 A
Ambient conditions	
ambient temperature	

<ul><li>during operation</li></ul>	-25 +55 °C
<ul> <li>during storage</li> </ul>	-55 +80 °C
Safety related data	
product function	
<ul> <li>positively driven operation according to IEC 60947-5-1</li> </ul>	Yes
Installation/ mounting/ dimensions	
fastening method	snap-on mounting
height	81 mm
width	14 mm
depth	72.5 mm
Connections/ Terminals	
type of electrical connection for auxiliary and control circuit	screw-type terminals
connectable conductor cross-section for auxiliary contacts	
<ul> <li>solid or stranded</li> </ul>	0.5 2.5 mm²
<ul> <li>finely stranded with core end processing</li> </ul>	0.5 2.5 mm²
type of connectable conductor cross-sections	
<ul> <li>for auxiliary contacts</li> </ul>	
— solid or stranded	2x (0,5 1,0 mm²), 2x (1,0 2,5 mm²)
<ul> <li>finely stranded with core end processing</li> </ul>	2x (0.5 1.0 mm²), 2x (0.75 2.5 mm²)
for AWG cables for auxiliary contacts	2x (18 12)
AWG number as coded connectable conductor cross section for auxiliary contacts	18 12
Approvals Certificates	

**(1)** 

**General Product Approval** 

Confirmation









**Declaration of Con-**

formity

**Declaration of Conformity** 

other



Confirmation

## Further information

Siemens has decided to exit the Russian market (see here).

https://press.siemens.com/global/en/pressrelease/siemens-wind-down-russian-business

Siemens is working on the renewal of the current EAC certificates.

Please contact your local Siemens office on the status of validity of the EAC certification if you intend to import or offer to supply these products to an EAC relevant market (other than the sanctioned EAEU member states Russia or Belarus).

Information on the packaging

https://support.industry.siemens.com/cs/ww/en/view/109813875

Information- and Downloadcenter (Catalogs, Brochures,...)

https://www.siemens.com/ic10

Industry Mall (Online ordering system)

https://mall.industry.siemens.com/mall/en/en/Catalog/product?mlfb=3TY6561-1A

Cax online generator


http://support.automation.siemens.com/WW/CAXorder/default.aspx?lang=en&mlfb=3TY6561-1A

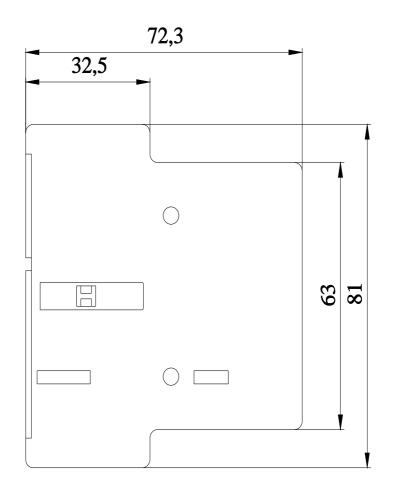
Service&Support (Manuals, Certificates, Characteristics, FAQs,...)

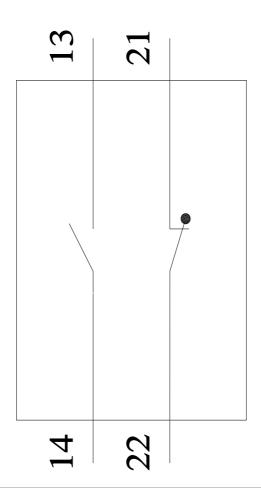
https://support.industry.siemens.com/cs/ww/en/ps/3TY6561-1A

Image database (product images, 2D dimension drawings, 3D models, device circuit diagrams, EPLAN macros, ...)

http://www.automation.siemens.com/bilddb/cax\_de.aspx?mlfb=3TY6561-1A&lang=er







last modified: 12/23/2020 🖸

