## SIEMENS

## Data sheet

## 3SU1801-0AR00-2AB1



enclosure for command devices 22 mm, round, enclosure material plastic, enclosure top part gray, 1 control point, A= Selector switch, black, plastic, 2 switch positions, latching, label: On Off, 1 NO, 1 NO, screw terminal, floor mounting, 1xM20 each on top and bottom Label glued in

product brand name	SIRIUS ACT
product designation	Enclosures
product type designation	3SU1
equipment of commanding and signaling device	A = Toggle switch
manufacturer's article number	
<ul> <li>of supplied contact module</li> </ul>	A1 = 3SU1400-2AA10-1BA0 / A2 = 3SU1400-2AA10-1BA0
<ul> <li>of supplied contact module at the command point A 1</li> </ul>	<u>3SU1400-2AA10-1BA0</u>
<ul> <li>of supplied contact module at the command point A 2</li> </ul>	<u>3SU1400-2AA10-1BA0</u>
<ul> <li>of the supplied holder</li> </ul>	A = 3SU1500-0AA10-0AA0
<ul> <li>of the supplied holder at the command point A</li> </ul>	<u>3SU1500-0AA10-0AA0</u>
<ul> <li>of the supplied actuator</li> </ul>	<u>3SU1002-2BF60-0AA0</u>
<ul> <li>of the supplied actuator at the command point A</li> </ul>	<u>3SU1002-2BF60-0AA0</u>
<ul> <li>of supplied empty enclosure</li> </ul>	<u>3SU1801-0AZ00 K0Y</u>
<ul> <li>of supplied accessory</li> </ul>	A = 3SU1900-0AF16-0AZ0
<ul> <li>of the supplied accessories at the command point A</li> </ul>	3SU1900-0AF16-0AZ0
Enclosure	
design of the housing	with recess for label
shape of the enclosure front	Square
material of the enclosure	plastic
number of command points	1
product component	
EMERGENCY STOP device	No
protective collar	No
color of the enclosure top part	grey
delivery state	
• as a kit	No
<ul> <li>pre-wired on strip terminal</li> </ul>	No
fastening method of the enclosure	Vertical
Actuator	
design of the actuating element	toggle switch
suitability for use EMERGENCY OFF switch	No
product feature lockout	No
product extension optional light source	Yes
color of the actuating element	white
material of the actuating element	plastic
shape of the actuating element	round
number of contact modules	2
type of unlocking device	A = without
Front ring	
product component front ring	Yes

design of the front ring	Standard
design of the front ring material of the front ring	
color of the front ring	plastic black
Holder	DIGUN
material of the holder	Plastic
Display	
number of LED modules	0
General technical data	
product function	
positive opening	No
EMERGENCY OFF function	No
EMERGENCY STOP function	No
protection class IP	IP66, IP67, IP69(IP69K)
degree of protection NEMA rating	1, 2, 3, 3R, 4, 4X, 12K, 13
shock resistance	
<ul> <li>according to IEC 60068-2-27</li> </ul>	sinusoidal half-wave 15g / 11 ms
<ul> <li>for railway applications according to EN 61373</li> </ul>	Category 1, Class B
vibration resistance	
according to IEC 60068-2-6	10 500 Hz: 5g
<ul> <li>for railway applications according to EN 61373</li> </ul>	Category 1, Class B
reference code according to IEC 81346-2	S
continuous current of the C characteristic MCB	10 A; for a short-circuit current smaller than 400 A
continuous current of the quick DIAZED fuse link	10 A
continuous current of the DIAZED fuse link gG	10 A
Substance Prohibitance (Date)	10/01/2014
operating voltage	
• at AC	
— at 50 Hz rated value	5 500 V
— at 60 Hz rated value	5 500 V
at DC rated value	5 500 V
Communication/ Protocol	
Communication/ Protocol design of the interface for communication	without
Communication/ Protocol design of the interface for communication Auxiliary circuit	without
Communication/ Protocol design of the interface for communication Auxiliary circuit design of the contact of auxiliary contacts	without Silver alloy
Communication/ Protocol design of the interface for communication Auxiliary circuit design of the contact of auxiliary contacts number of NC contacts for auxiliary contacts	without Silver alloy 0
Communication/ Protocol design of the interface for communication Auxiliary circuit design of the contact of auxiliary contacts number of NC contacts for auxiliary contacts number of NO contacts for auxiliary contacts	without Silver alloy
Communication/ Protocol design of the interface for communication Auxiliary circuit design of the contact of auxiliary contacts number of NC contacts for auxiliary contacts number of NO contacts for auxiliary contacts Connections/ Terminals	without Silver alloy 0 2
Communication/ Protocol         design of the interface for communication         Auxiliary circuit         design of the contact of auxiliary contacts         number of NC contacts for auxiliary contacts         number of NO contacts for auxiliary contacts         Connections/ Terminals         type of electrical connection of modules and accessories	without Silver alloy 0 2 Screw-type terminal
Communication/ Protocol design of the interface for communication Auxiliary circuit design of the contact of auxiliary contacts number of NC contacts for auxiliary contacts number of NO contacts for auxiliary contacts Connections/ Terminals type of electrical connection of modules and accessories type of electrical connection on enclosure	without Silver alloy 0 2 Screw-type terminal Cable routing above and below, both 1 x M20
Communication/ Protocol design of the interface for communication Auxiliary circuit design of the contact of auxiliary contacts number of NC contacts for auxiliary contacts number of NO contacts for auxiliary contacts Connections/ Terminals type of electrical connection of modules and accessories type of electrical connection on enclosure tightening torque of the screws in the bracket	without Silver alloy 0 2 Screw-type terminal Cable routing above and below, both 1 x M20 1 1.2 N·m
Communication/ Protocol design of the interface for communication Auxiliary circuit design of the contact of auxiliary contacts number of NC contacts for auxiliary contacts number of NO contacts for auxiliary contacts Connections/ Terminals type of electrical connection of modules and accessories type of electrical connection on enclosure tightening torque of the screws in the bracket tightening torque of fixing screws in the enclosure cover	without Silver alloy 0 2 Screw-type terminal Cable routing above and below, both 1 x M20 1 1.2 N·m 1.5 1.7 N·m
Communication/ Protocol design of the interface for communication Auxiliary circuit design of the contact of auxiliary contacts number of NC contacts for auxiliary contacts number of NO contacts for auxiliary contacts Connections/ Terminals type of electrical connection of modules and accessories type of electrical connection on enclosure tightening torque of the screws in the bracket tightening torque of fixing screws in the enclosure cover tightening torque with screw-type terminals	without Silver alloy 0 2 Screw-type terminal Cable routing above and below, both 1 x M20 1 1.2 N·m
Communication/ Protocol         design of the interface for communication         Auxiliary circuit         design of the contact of auxiliary contacts         number of NC contacts for auxiliary contacts         number of NO contacts for auxiliary contacts         Connections/ Terminals         type of electrical connection of modules and accessories         type of electrical connection on enclosure         tightening torque of the screws in the bracket         tightening torque of fixing screws in the enclosure cover         tightening torque with screw-type terminals         Ambient conditions	without Silver alloy 0 2 Screw-type terminal Cable routing above and below, both 1 x M20 1 1.2 N·m 1.5 1.7 N·m
Communication/ Protocol         design of the interface for communication         Auxiliary circuit         design of the contact of auxiliary contacts         number of NC contacts for auxiliary contacts         number of NO contacts for auxiliary contacts         Connections/ Terminals         type of electrical connection of modules and accessories         type of electrical connection on enclosure         tightening torque of the screws in the bracket         tightening torque of fixing screws in the enclosure cover         tightening torque with screw-type terminals         Ambient conditions         ambient temperature	without Silver alloy 0 2 Screw-type terminal Cable routing above and below, both 1 x M20 1 1.2 N·m 1.5 1.7 N·m 0.8 0.9 N·m
Communication/ Protocol         design of the interface for communication         Auxiliary circuit         design of the contact of auxiliary contacts         number of NC contacts for auxiliary contacts         number of NO contacts for auxiliary contacts         Connections/ Terminals         type of electrical connection of modules and accessories         type of electrical connection on enclosure         tightening torque of the screws in the bracket         tightening torque of fixing screws in the enclosure cover         tightening torque with screw-type terminals         Ambient conditions         ambient temperature         • during operation	without Silver alloy 0 2 Screw-type terminal Cable routing above and below, both 1 x M20 1 1.2 N·m 1.5 1.7 N·m 0.8 0.9 N·m -25 +70 °C
Communication/ Protocol         design of the interface for communication         Auxiliary circuit         design of the contact of auxiliary contacts         number of NC contacts for auxiliary contacts         number of NO contacts for auxiliary contacts         Connections/ Terminals         type of electrical connection of modules and accessories         type of electrical connection on enclosure         tightening torque of the screws in the bracket         tightening torque of fixing screws in the enclosure cover         tightening torque with screw-type terminals         Ambient conditions         ambient temperature         • during operation         • during storage	without         Silver alloy         0         2         Screw-type terminal         Cable routing above and below, both 1 x M20         1 1.2 N·m         1.5 1.7 N·m         0.8 0.9 N·m         -25 +70 °C         -40 +80 °C
Communication/ Protocol         design of the interface for communication         Auxiliary circuit         design of the contact of auxiliary contacts         number of NC contacts for auxiliary contacts         number of NO contacts for auxiliary contacts         Connections/ Terminals         type of electrical connection of modules and accessories         type of electrical connection on enclosure         tightening torque of the screws in the bracket         tightening torque of fixing screws in the enclosure cover         tightening torque with screw-type terminals         Ambient conditions         ambient temperature         • during operation	without Silver alloy 0 2 Screw-type terminal Cable routing above and below, both 1 x M20 1 1.2 N·m 1.5 1.7 N·m 0.8 0.9 N·m -25 +70 °C
Communication/ Protocol         design of the interface for communication         Auxiliary circuit         design of the contact of auxiliary contacts         number of NC contacts for auxiliary contacts         number of NO contacts for auxiliary contacts         Connections/ Terminals         type of electrical connection of modules and accessories         type of electrical connection on enclosure         tightening torque of the screws in the bracket         tightening torque of fixing screws in the enclosure cover         tightening torque with screw-type terminals         Ambient conditions         ambient temperature         • during operation         • during storage         environmental category during operation according to IEC	without         Silver alloy         0         2         Screw-type terminal         Cable routing above and below, both 1 x M20         1 1.2 N·m         1.5 1.7 N·m         0.8 0.9 N·m         -25 +70 °C         -40 +80 °C         3M6, 3S2, 3B2, 3C3, 3K6 (with relative air humidity of 10 95%, no
Communication/ Protocol         design of the interface for communication         Auxiliary circuit         design of the contact of auxiliary contacts         number of NC contacts for auxiliary contacts         number of NO contacts for auxiliary contacts         Connections/ Terminals         type of electrical connection of modules and accessories         type of electrical connection on enclosure         tightening torque of the screws in the bracket         tightening torque of fixing screws in the enclosure cover         tightening torque with screw-type terminals         Ambient conditions         ambient temperature         • during operation         • during storage         environmental category during operation according to IEC 60721	without         Silver alloy         0         2         Screw-type terminal         Cable routing above and below, both 1 x M20         1 1.2 N·m         1.5 1.7 N·m         0.8 0.9 N·m         -25 +70 °C         -40 +80 °C         3M6, 3S2, 3B2, 3C3, 3K6 (with relative air humidity of 10 95%, no
Communication/ Protocol         design of the interface for communication         Auxiliary circuit         design of the contact of auxiliary contacts         number of NC contacts for auxiliary contacts         number of NO contacts for auxiliary contacts         Connections/ Terminals         type of electrical connection of modules and accessories         type of electrical connection on enclosure         tightening torque of the screws in the bracket         tightening torque of fixing screws in the enclosure cover         tightening torque with screw-type terminals         Ambient conditions         ambient temperature         • during operation         • during storage         environmental category during operation according to IEC 60721         Installation/ mounting/ dimensions	without Silver alloy 0 2 Screw-type terminal Cable routing above and below, both 1 x M20 1 1.2 N·m 1.5 1.7 N·m 0.8 0.9 N·m -25 +70 °C -40 +80 °C 3M6, 3S2, 3B2, 3C3, 3K6 (with relative air humidity of 10 95%, no condensation in operation permitted for all devices behind front panel)
Communication/ Protocol         design of the interface for communication         Auxiliary circuit         design of the contact of auxiliary contacts         number of NC contacts for auxiliary contacts         number of NO contacts for auxiliary contacts         Connections/ Terminals         type of electrical connection of modules and accessories         type of electrical connection on enclosure         tightening torque of the screws in the bracket         tightening torque of fixing screws in the enclosure cover         tightening torque of fixing screws in the enclosure cover         tightening torque of fixing screws in the enclosure cover         tightening torque of graves in the enclosure cover         tightening torque of fixing screws in the enclosure cover         tightening torque of fixing screws in the enclosure cover         tightening torque of graves in the enclosure cover         tightening torque of fixing screws in the enclosure cover         tightening torque of graves in the enclosure cover         eduring operation         eduring operation         eduring storage         environmental category during operation according to IEC 60721	without Silver alloy 0 2 Screw-type terminal Cable routing above and below, both 1 x M20 1 1.2 N·m 1.5 1.7 N·m 0.8 0.9 N·m -25 +70 °C -40 +80 °C 3M6, 3S2, 3B2, 3C3, 3K6 (with relative air humidity of 10 95%, no condensation in operation permitted for all devices behind front panel) Floor mounting
Communication/ Protocol         design of the interface for communication         Auxiliary circuit         design of the contact of auxiliary contacts         number of NC contacts for auxiliary contacts         number of NO contacts for auxiliary contacts         Connections/ Terminals         type of electrical connection of modules and accessories         type of electrical connection on enclosure         tightening torque of the screws in the bracket         tightening torque of fixing screws in the enclosure cover         tightening torque of fixing screws in the enclosure cover         tightening torque of fixing screws in the enclosure cover         tightening torque of fixing screws in the enclosure cover         tightening torque of fixing screws in the enclosure cover         tightening torque of fixing screws in the enclosure cover         tightening torque of fixing screws in the enclosure cover         tightening torque of fixing screws in the enclosure cover         tightening torque of fixing screws in the enclosure cover         tightening torque of fixing screws in the enclosure         eduring torque of fixing screws in the enclosure         eduring operation         eduring operation         eduring storage         environmental category during operation according to IEC 60721         Installation/ mounting/ dimensions	without         Silver alloy         0         2         Screw-type terminal         Cable routing above and below, both 1 x M20         1 1.2 N·m         1.5 1.7 N·m         0.8 0.9 N·m         -25 +70 °C         -40 +80 °C         3M6, 3S2, 3B2, 3C3, 3K6 (with relative air humidity of 10 95%, no condensation in operation permitted for all devices behind front panel)         Floor mounting         85 mm
Communication/ Protocol         design of the interface for communication         Auxiliary circuit         design of the contact of auxiliary contacts         number of NC contacts for auxiliary contacts         number of NO contacts for auxiliary contacts         Connections/ Terminals         type of electrical connection of modules and accessories         type of electrical connection on enclosure         tightening torque of the screws in the bracket         tightening torque of fixing screws in the enclosure cover         tightening torque of fixing screws in the enclosure cover         tightening torque of fixing screws in the enclosure cover         tightening torque of fixing screws in the enclosure cover         tightening torque of graves in the enclosure cover         tightening torque of fixing screws in the enclosure cover         tightening torque of fixing screws in the enclosure cover         tightening torque of grave         environg operation         e during operation         e during storage         environmental category during operation according to IEC 60721         Installation/ mounting/ dimensions         fastening method of modules and accessories         height         width	without         Silver alloy         0         2         Screw-type terminal         Cable routing above and below, both 1 x M20         1 1.2 N·m         1.5 1.7 N·m         0.8 0.9 N·m         -25 +70 °C         -40 +80 °C         3M6, 3S2, 3B2, 3C3, 3K6 (with relative air humidity of 10 95%, no condensation in operation permitted for all devices behind front panel)         Floor mounting         85 mm         85 mm
Communication/ Protocol         design of the interface for communication         Auxiliary circuit         design of the contact of auxiliary contacts         number of NC contacts for auxiliary contacts         number of NO contacts for auxiliary contacts         Connections/ Terminals         type of electrical connection of modules and accessories         type of electrical connection on enclosure         tightening torque of the screws in the bracket         tightening torque of fixing screws in the enclosure cover         tightening torque of fixing screws in the enclosure cover         tightening torque with screw-type terminals         Ambient conditions         ambient temperature         • during operation         • during storage         environmental category during operation according to IEC 60721         Installation/ mounting/ dimensions         fastening method of modules and accessories         height         width         depth	without         Silver alloy         0         2         Screw-type terminal         Cable routing above and below, both 1 x M20         1 1.2 N·m         1.5 1.7 N·m         0.8 0.9 N·m         -25 +70 °C         -40 +80 °C         3M6, 3S2, 3B2, 3C3, 3K6 (with relative air humidity of 10 95%, no condensation in operation permitted for all devices behind front panel)         Floor mounting         85 mm         85 mm         85 mm         75 mm
Communication/ Protocol         design of the interface for communication         Auxiliary circuit         design of the contact of auxiliary contacts         number of NC contacts for auxiliary contacts         number of NO contacts for auxiliary contacts         Connections/ Terminals         type of electrical connection of modules and accessories         type of electrical connection on enclosure         tightening torque of the screws in the bracket         tightening torque of fixing screws in the enclosure cover         tightening torque of fixing screws in the enclosure cover         tightening torque with screw-type terminals         Ambient conditions         ambient temperature         • during operation         • during storage         environmental category during operation according to IEC 60721         Installation/ mounting/ dimensions         fastening method of modules and accessories         height         width         depth         shape of the installation opening	without         Silver alloy         0         2         Screw-type terminal         Cable routing above and below, both 1 x M20         1 1.2 N·m         1.5 1.7 N·m         0.8 0.9 N·m         -25 +70 °C         -40 +80 °C         3M6, 3S2, 3B2, 3C3, 3K6 (with relative air humidity of 10 95%, no condensation in operation permitted for all devices behind front panel)         Floor mounting         85 mm         85 mm         85 mm         75 mm
Communication/ Protocol         design of the interface for communication         Auxiliary circuit         design of the contact of auxiliary contacts         number of NC contacts for auxiliary contacts         number of NO contacts for auxiliary contacts         Connections/ Terminals         type of electrical connection of modules and accessories         type of electrical connection on enclosure         tightening torque of the screws in the bracket         tightening torque of fixing screws in the enclosure cover         tightening torque of fixing screws in the enclosure cover         tightening torque of fixing screws in the enclosure cover         tightening torque of fixing screws in the enclosure cover         tightening torque of fixing screws in the enclosure cover         tightening torque with screw-type terminals         Ambient conditions         ambient temperature         • during operation         • during storage         environmental category during operation according to IEC 60721         Installation/ mounting/ dimensions         fastening method of modules and accessories         height         width         depth         shape of the installation opening         Accessories         number of labels         color of	without         Silver alloy         0         2         Screw-type terminal         Cable routing above and below, both 1 x M20         1 1.2 N·m         1.5 1.7 N·m         0.8 0.9 N·m         -25 +70 °C         -40 +80 °C         3M6, 3S2, 3B2, 3C3, 3K6 (with relative air humidity of 10 95%, no condensation in operation permitted for all devices behind front panel)         Floor mounting         85 mm         85 mm         75 mm         round
Communication/ Protocol         design of the interface for communication         Auxiliary circuit         design of the contact of auxiliary contacts         number of NC contacts for auxiliary contacts         number of NO contacts for auxiliary contacts         connections/ Terminals         type of electrical connection of modules and accessories         type of electrical connection on enclosure         tightening torque of the screws in the bracket         tightening torque of fixing screws in the enclosure cover         tightening torque of fixing screws in the enclosure cover         tightening torque with screw-type terminals         Ambient conditions         ambient temperature         • during operation         • during storage         environmental category during operation according to IEC 60721         Installation/ mounting/ dimensions         fastening method of modules and accessories         height         width         depth         shape of the installation opening         Accessories         number of labels         color of the label         number of inscription plates	without         Silver alloy         0         2         Screw-type terminal         Cable routing above and below, both 1 x M20         1 1.2 N·m         1.5 1.7 N·m         0.8 0.9 N·m         -25 +70 °C         -40 +80 °C         3M6, 3S2, 3B2, 3C3, 3K6 (with relative air humidity of 10 95%, no condensation in operation permitted for all devices behind front panel)         Floor mounting         85 mm         85 mm         85 mm         75 mm         round         1         A = black         1
Communication/ Protocol         design of the interface for communication         Auxiliary circuit         design of the contact of auxiliary contacts         number of NC contacts for auxiliary contacts         number of NO contacts for auxiliary contacts         Connections/ Terminals         type of electrical connection of modules and accessories         type of electrical connection on enclosure         tightening torque of the screws in the bracket         tightening torque of fixing screws in the enclosure cover         tightening torque of fixing screws in the enclosure cover         tightening torque of fixing screws in the enclosure cover         tightening torque of fixing screws in the enclosure cover         tightening torque of fixing screws in the enclosure cover         tightening torque with screw-type terminals         Ambient conditions         ambient temperature         • during operation         • during storage         environmental category during operation according to IEC 60721         Installation/ mounting/ dimensions         fastening method of modules and accessories         height         width         depth         shape of the installation opening         Accessories         number of labels         color of	without         Silver alloy         0         2         Screw-type terminal         Cable routing above and below, both 1 x M20         1 1.2 N·m         1.5 1.7 N·m         0.8 0.9 N·m         -25 +70 °C         -40 +80 °C         3M6, 3S2, 3B2, 3C3, 3K6 (with relative air humidity of 10 95%, no condensation in operation permitted for all devices behind front panel)         Floor mounting         85 mm         85 mm         75 mm         round         1         A = black

General Product App	roval					
SP M	<u>Confirmation</u>		(UL) UL	VDE	EHC	
Declaration of Confo	rmity	Test Certificates	Marine / Shipping			
UK CA	CE EG-Konf.	Type Test Certific- ates/Test Report	ABS	Llovd's Register us	PRS	
Marine / Shipping	other	Environment				
RINA	<u>Confirmation</u>	Environmental Con- firmations				
Further information						
Siemens has decided to exit the Russian market (see here). https://press.siemens.com/global/en/pressrelease/siemens-wind-down-russian-business Siemens is working on the renewal of the current EAC certificates. Please contact your local Siemens office on the status of validity of the EAC certification if you intend to import or offer to supply these products to an EAC relevant market (other than the sanctioned EAEU member states Russia or Belarus). Information on the packaging https://support.industry.siemens.com/cs/ww/en/view/109813875 Information- and Downloadcenter (Catalogs, Brochures,)						
https://www.siemens.com/ic10 Industry Mall (Online ordering system)						

Industry Mall (Online ordering system) https://mall.industry.siemens.com/mall/en/en/Catalog/product?mlfb=3SU1801-0AR00-2AB1

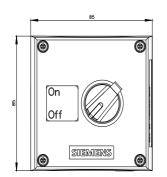
Cax online generator

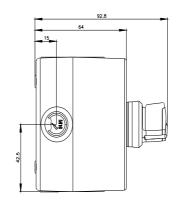
http://support.automation.siemens.com/WW/CAXorder/default.aspx?lang=en&mlfb=3SU1801-0AR00-2AB1

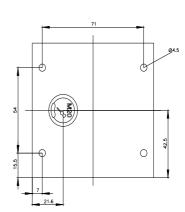
Service&Support (Manuals, Certificates, Characteristics, FAQs,...)

https://support.industry.siemens.com/cs/ww/en/ps/3SU1801-0AR00-2AB1

Image database (product images, 2D dimension drawings, 3D models, device circuit diagrams, EPLAN macros, ...) http://www.automation.siemens.com/bilddb/cax\_de.aspx?mlfb=3SU1801-0AR00-2AB1&lang=en







last modified:

1/26/2022 🖸