SIEMENS

Data sheet

3SU1501-1AG00-1LA0



holder, 3-way, plastic, 1 NO+1 NC, 1 NO+1 NC, LED module, amber, 6-24 V AC/DC, screw terminal

product brand name	SIRIUS ACT
product brand name	Holders
product designation	3SU1
manufacturer's article number	3301
of supplied contact module	25111400 14410 1540 25111400 14410 1540
	3SU1400-1AA10-1FA0, 3SU1400-1AA10-1FA0 3SU1400-1AA10-1FA0
of supplied contact module at position 1	3SU1400-1AA10-1FA0
of supplied contact module at position 2	
 of supplied LED module of the supplied holder 	3SU1401-1BG00-1AA0 3SU1500-0AA10-0AA0
	550 1500-0AA 10-0AA0
Actuator	
design of the actuating element	3-way with module
number of contact modules	2
Holder	
material of the holder	Plastic
Display	
number of LED modules	1
General technical data	
product function positive opening	Yes
product component	
• diode	Yes
 lamp transformer 	No
light source	Yes
series resistor	No
insulation voltage rated value	320 V
degree of pollution	3
surge voltage resistance rated value	4 kV
protection class IP of the terminal	IP20, clamping screw tightened
shock resistance	
• acc. to IEC 60068-2-27	Sinusoidal half-wave 50g / 11 ms
 for railway applications acc. to DIN EN 61373 	Category 1, Class B
vibration resistance	
• acc. to IEC 60068-2-6	10 500 Hz: 5g
 for railway applications acc. to DIN EN 61373 	Category 1, Class B
operating frequency maximum	3 600 1/h
mechanical service life (switching cycles) typical	10
thermal current	10 A
reference code acc. to IEC 81346-2	U

continuous current of the C characteristic MCB	10 A; for a short-circuit current smaller than 400 A
continuous current of the quick DIAZED fuse link	
continuous current of the DIAZED fuse link gG	10 A
operating voltage at AC	
- at 50 Hz rated value	6 24 V
— at 60 Hz rated value	6 24 V
operating voltage at DC rated value	6 24 V
Power Electronics	
contact reliability	One maloperation per 100 million (17 V, 5 mA), one maloperation per
-	million (5 V, 1 mA)
Control circuit/ Control	
inrush current of LED module maximum	2 A
Auxiliary circuit	
design of the contact of auxiliary contacts	Silver alloy
number of NC contacts for auxiliary contacts	2
number of NO contacts for auxiliary contacts	2
operational current at AC-15 at 230 V rated value	6 A
Connections/ Terminals	
type of electrical connection	
 of modules and accessories 	Screw-type terminal
type of connectable conductor cross-sections	
 solid with core end processing 	2x (0.5 0.75 mm²)
 solid without core end processing 	2x (1.0 1.5 mm²)
 finely stranded with core end processing 	2x (0.5 1.5 mm²)
 finely stranded without core end processing 	2x (1,0 1,5 mm²)
at AWG cables	2x (18 14)
tightening torque of the screws in the bracket	1 1.2 N·m
 tightening torque with screw-type terminals 	0.8 0.9 N·m
amp	
type of light source	LED
color of the light source	amber
light intensity	450 1 120 mcd
Ambient conditions	
 ambient temperature during operation 	-25 +70 °C
 ambient temperature during storage 	-40 +80 °C
environmental category during operation acc. to IEC 60721	3M6, 3S2, 3B2, 3K6 (with relative air humidity of 10 95 %, no condensation in operation permitted)
nstallation/ mounting/ dimensions	condensation in operation permitted)
fastening method	front panel mounting
of modules and accessories	Front plate mounting
height	40 mm
width	30 mm
shape of the installation opening	round
installation width	30 mm
installation depth	71.8 mm
Certificates/ approvals	
	Declaration of Conformity Test Cartifica
General Product Approval	Declaration of Conformity Test Certifica
SE 🔍 EA	Miscellaneous Special Tes Certificate

Test Certificates other

Further information

Information- and Downloadcenter (Catalogs, Brochures,...) https://www.siemens.com/ic10

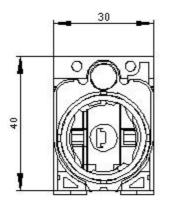
Industry Mall (Online ordering system)

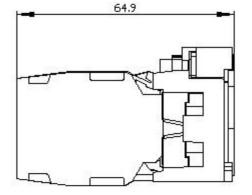
https://mall.industry.siemens.com/mall/en/en/Catalog/product?mlfb=3SU1501-1AG00-1LA0

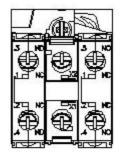
Cax online generator

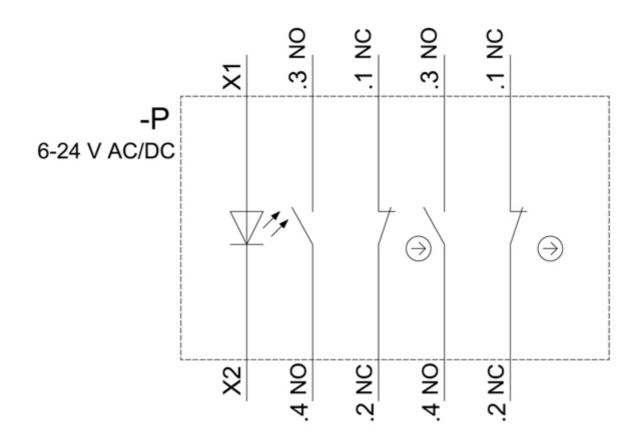
http://support.automation.siemens.com/WW/CAXorder/default.aspx?lang=en&mlfb=3SU1501-1AG00-1LA0

- Service&Support (Manuals, Certificates, Characteristics, FAQs,...)
- https://support.industry.siemens.com/cs/ww/en/ps/3SU1501-1AG00-1LA0
- Image database (product images, 2D dimension drawings, 3D models, device circuit diagrams, EPLAN macros, ...) http://www.automation.siemens.com/bilddb/cax_de.aspx?mlfb=3SU1501-1AG00-1LA0&lang=en









last modified:

12/15/2020 🖸