SIEMENS

Data sheet 3RU2136-4ED0



Overload relay 22...32 A Thermal For motor protection Size S2, Class 10 Contactor mounting Main circuit: Screw Auxiliary circuit: spring-type terminal Manual-Automatic-Reset

product brand name	SIRIUS
product designation	thermal overload relay
product type designation	3RU2
General technical data	
size of overload relay	S2
size of contactor can be combined company-specific	S2
power loss [W] for rated value of the current at AC in hot operating state	13.8 W
• per pole	4.6 W
insulation voltage with degree of pollution 3 at AC rated value	690 V
surge voltage resistance rated value	6 kV
maximum permissible voltage for protective separation in networks with grounded star point	
 between auxiliary and auxiliary circuit 	415 V
 between auxiliary and auxiliary circuit 	415 V
 between main and auxiliary circuit 	690 V
between main and auxiliary circuit	690 V
shock resistance according to IEC 60068-2-27	8g / 11 ms
type of protection according to ATEX directive 2014/34/EU	Ex II (2) GD
certificate of suitability according to ATEX directive 2014/34/EU	DMT 98 ATEX G 001
reference code according to IEC 81346-2	F
Substance Prohibitance (Date)	10/15/2014
Ambient conditions	
installation altitude at height above sea level maximum	2 000 m
ambient temperature	
 during operation 	-40 +70 °C
during storage	-55 +80 °C
during transport	-55 +80 °C
temperature compensation	-40 +60 °C
relative humidity during operation	10 95 %
Main circuit	
number of poles for main current circuit	3
adjustable current response value current of the current- dependent overload release	22 32 A
operating voltage	
• rated value	690 V
at AC-3e rated value maximum	690 V
operating frequency rated value	50 60 Hz
operational current rated value	32 A
operational current at AC-3e at 400 V rated value	32 A
operating power	

• at AC-3		
	15 kW	
— at 400 V rated value		
— at 500 V rated value	18.5 kW	
— at 690 V rated value	30 kW	
at AC-3e— at 400 V rated value	15 kW	
— at 500 V rated value — at 690 V rated value	18.5 kW 30 kW	
Auxiliary circuit	30 KVV	
design of the auxiliary switch	integrated	
number of NC contacts for auxiliary contacts	1	
• note	for contactor disconnection	
number of NO contacts for auxiliary contacts	1	
• note	for message "Tripped"	
number of CO contacts for auxiliary contacts	0	
operational current of auxiliary contacts at AC-15		
• at 24 V	3 A	
● at 110 V	3 A	
• at 120 V	3 A	
• at 125 V	3 A	
• at 230 V	2 A	
• at 400 V	1 A	
• at 690 V	0.75 A	
operational current of auxiliary contacts at DC-13		
• at 24 V	2 A	
• at 60 V	0.3 A	
• at 110 V	0.22 A	
• at 125 V	0.22 A	
• at 220 V	0.11 A	
design of the miniature circuit breaker for short-circuit protection	6A (SCC less than equal to 0.5 kA; U less than equal to 260V)	
of the auxiliary switch required		
contact rating of auxiliary contacts according to UL	B600 / R300	
contact rating of auxiliary contacts according to UL Protective and monitoring functions		
contact rating of auxiliary contacts according to UL Protective and monitoring functions trip class	CLASS 10	
contact rating of auxiliary contacts according to UL Protective and monitoring functions trip class design of the overload release		
contact rating of auxiliary contacts according to UL Protective and monitoring functions trip class design of the overload release UL/CSA ratings	CLASS 10	
contact rating of auxiliary contacts according to UL Protective and monitoring functions trip class design of the overload release UL/CSA ratings full-load current (FLA) for 3-phase AC motor	CLASS 10 thermal	
contact rating of auxiliary contacts according to UL Protective and monitoring functions trip class design of the overload release UL/CSA ratings full-load current (FLA) for 3-phase AC motor • at 480 V rated value	CLASS 10 thermal 32 A	
contact rating of auxiliary contacts according to UL Protective and monitoring functions trip class design of the overload release UL/CSA ratings full-load current (FLA) for 3-phase AC motor • at 480 V rated value • at 600 V rated value	CLASS 10 thermal	
contact rating of auxiliary contacts according to UL Protective and monitoring functions trip class design of the overload release UL/CSA ratings full-load current (FLA) for 3-phase AC motor • at 480 V rated value • at 600 V rated value Short-circuit protection	CLASS 10 thermal 32 A	
contact rating of auxiliary contacts according to UL Protective and monitoring functions trip class design of the overload release UL/CSA ratings full-load current (FLA) for 3-phase AC motor • at 480 V rated value • at 600 V rated value Short-circuit protection design of the fuse link	CLASS 10 thermal 32 A 32 A	
contact rating of auxiliary contacts according to UL Protective and monitoring functions trip class design of the overload release UL/CSA ratings full-load current (FLA) for 3-phase AC motor • at 480 V rated value • at 600 V rated value Short-circuit protection	CLASS 10 thermal 32 A	
contact rating of auxiliary contacts according to UL Protective and monitoring functions trip class design of the overload release UL/CSA ratings full-load current (FLA) for 3-phase AC motor • at 480 V rated value • at 600 V rated value Short-circuit protection design of the fuse link • for short-circuit protection of the auxiliary switch required	CLASS 10 thermal 32 A 32 A	
contact rating of auxiliary contacts according to UL Protective and monitoring functions trip class design of the overload release UL/CSA ratings full-load current (FLA) for 3-phase AC motor • at 480 V rated value • at 600 V rated value Short-circuit protection design of the fuse link • for short-circuit protection of the auxiliary switch required Installation/ mounting/ dimensions	CLASS 10 thermal 32 A 32 A fuse gG: 6 A, quick: 10 A	
contact rating of auxiliary contacts according to UL Protective and monitoring functions trip class design of the overload release UL/CSA ratings full-load current (FLA) for 3-phase AC motor • at 480 V rated value • at 600 V rated value Short-circuit protection design of the fuse link • for short-circuit protection of the auxiliary switch required Installation/ mounting/ dimensions mounting position	CLASS 10 thermal 32 A 32 A fuse gG: 6 A, quick: 10 A any	
contact rating of auxiliary contacts according to UL Protective and monitoring functions trip class design of the overload release UL/CSA ratings full-load current (FLA) for 3-phase AC motor • at 480 V rated value • at 600 V rated value Short-circuit protection design of the fuse link • for short-circuit protection of the auxiliary switch required Installation/ mounting/ dimensions mounting position fastening method	CLASS 10 thermal 32 A 32 A fuse gG: 6 A, quick: 10 A any Contactor mounting	
contact rating of auxiliary contacts according to UL Protective and monitoring functions trip class design of the overload release UL/CSA ratings full-load current (FLA) for 3-phase AC motor • at 480 V rated value • at 600 V rated value Short-circuit protection design of the fuse link • for short-circuit protection of the auxiliary switch required Installation/ mounting/ dimensions mounting position fastening method height	CLASS 10 thermal 32 A 32 A 10 fuse gG: 6 A, quick: 10 A any Contactor mounting 90 mm	
contact rating of auxiliary contacts according to UL Protective and monitoring functions trip class design of the overload release UL/CSA ratings full-load current (FLA) for 3-phase AC motor • at 480 V rated value • at 600 V rated value Short-circuit protection design of the fuse link • for short-circuit protection of the auxiliary switch required Installation/ mounting/ dimensions mounting position fastening method height width	CLASS 10 thermal 32 A 32 A 32 A fuse gG: 6 A, quick: 10 A any Contactor mounting 90 mm 55 mm	
contact rating of auxiliary contacts according to UL Protective and monitoring functions trip class design of the overload release UL/CSA ratings full-load current (FLA) for 3-phase AC motor • at 480 V rated value • at 600 V rated value Short-circuit protection design of the fuse link • for short-circuit protection of the auxiliary switch required Installation/ mounting/ dimensions mounting position fastening method height width depth Connections/ Terminals product component removable terminal for auxiliary and control circuit	CLASS 10 thermal 32 A 32 A 32 A fuse gG: 6 A, quick: 10 A any Contactor mounting 90 mm 55 mm	
contact rating of auxiliary contacts according to UL Protective and monitoring functions trip class design of the overload release UL/CSA ratings full-load current (FLA) for 3-phase AC motor • at 480 V rated value • at 600 V rated value Short-circuit protection design of the fuse link • for short-circuit protection of the auxiliary switch required Installation/ mounting/ dimensions mounting position fastening method height width depth Connections/ Terminals product component removable terminal for auxiliary and	CLASS 10 thermal 32 A 32 A fuse gG: 6 A, quick: 10 A any Contactor mounting 90 mm 55 mm 105 mm	
contact rating of auxiliary contacts according to UL Protective and monitoring functions trip class design of the overload release UL/CSA ratings full-load current (FLA) for 3-phase AC motor • at 480 V rated value • at 600 V rated value Short-circuit protection design of the fuse link • for short-circuit protection of the auxiliary switch required Installation/ mounting/ dimensions mounting position fastening method height width depth Connections/ Terminals product component removable terminal for auxiliary and control circuit	CLASS 10 thermal 32 A 32 A fuse gG: 6 A, quick: 10 A any Contactor mounting 90 mm 55 mm 105 mm	
contact rating of auxiliary contacts according to UL Protective and monitoring functions trip class design of the overload release UL/CSA ratings full-load current (FLA) for 3-phase AC motor • at 480 V rated value • at 600 V rated value Short-circuit protection design of the fuse link • for short-circuit protection of the auxiliary switch required Installation/ mounting/ dimensions mounting position fastening method height width depth Connections/ Terminals product component removable terminal for auxiliary and control circuit type of electrical connection	CLASS 10 thermal 32 A 32 A fuse gG: 6 A, quick: 10 A any Contactor mounting 90 mm 55 mm 105 mm	
contact rating of auxiliary contacts according to UL Protective and monitoring functions trip class design of the overload release UL/CSA ratings full-load current (FLA) for 3-phase AC motor • at 480 V rated value • at 600 V rated value Short-circuit protection design of the fuse link • for short-circuit protection of the auxiliary switch required Installation/ mounting/ dimensions mounting position fastening method height width depth Connections/ Terminals product component removable terminal for auxiliary and control circuit type of electrical connection • for main current circuit	CLASS 10 thermal 32 A 32 A fuse gG: 6 A, quick: 10 A any Contactor mounting 90 mm 55 mm 105 mm No	
contact rating of auxiliary contacts according to UL Protective and monitoring functions trip class design of the overload release UL/CSA ratings full-load current (FLA) for 3-phase AC motor • at 480 V rated value • at 600 V rated value Short-circuit protection design of the fuse link • for short-circuit protection of the auxiliary switch required Installation/ mounting/ dimensions mounting position fastening method height width depth Connections/ Terminals product component removable terminal for auxiliary and control circuit type of electrical connection • for main current circuit • for auxiliary and control circuit arrangement of electrical connectors for main current	CLASS 10 thermal 32 A 32 A fuse gG: 6 A, quick: 10 A any Contactor mounting 90 mm 55 mm 105 mm No screw-type terminals spring-loaded terminals	
contact rating of auxiliary contacts according to UL Protective and monitoring functions trip class design of the overload release UL/CSA ratings full-load current (FLA) for 3-phase AC motor • at 480 V rated value • at 600 V rated value Short-circuit protection design of the fuse link • for short-circuit protection of the auxiliary switch required Installation/ mounting/ dimensions mounting position fastening method height width depth Connections/ Terminals product component removable terminal for auxiliary and control circuit type of electrical connection • for main current circuit • for auxiliary and control circuit arrangement of electrical connectors for main current circuit	CLASS 10 thermal 32 A 32 A fuse gG: 6 A, quick: 10 A any Contactor mounting 90 mm 55 mm 105 mm No screw-type terminals spring-loaded terminals	
contact rating of auxiliary contacts according to UL Protective and monitoring functions trip class design of the overload release UL/CSA ratings full-load current (FLA) for 3-phase AC motor • at 480 V rated value • at 600 V rated value Short-circuit protection design of the fuse link • for short-circuit protection of the auxiliary switch required Installation/ mounting/ dimensions mounting position fastening method height width depth Connections/ Terminals product component removable terminal for auxiliary and control circuit type of electrical connection • for main current circuit • for auxiliary and control circuit arrangement of electrical connectors for main current circuit type of connectable conductor cross-sections	CLASS 10 thermal 32 A 32 A fuse gG: 6 A, quick: 10 A any Contactor mounting 90 mm 55 mm 105 mm No screw-type terminals spring-loaded terminals	
contact rating of auxiliary contacts according to UL Protective and monitoring functions trip class design of the overload release UL/CSA ratings full-load current (FLA) for 3-phase AC motor • at 480 V rated value • at 600 V rated value Short-circuit protection design of the fuse link • for short-circuit protection of the auxiliary switch required Installation/ mounting/ dimensions mounting position fastening method height width depth Connections/ Terminals product component removable terminal for auxiliary and control circuit type of electrical connection • for main current circuit • for auxiliary and control circuit arrangement of electrical connectors for main current circuit type of connectable conductor cross-sections • for main contacts	CLASS 10 thermal 32 A 32 A fuse gG: 6 A, quick: 10 A any Contactor mounting 90 mm 55 mm 105 mm No screw-type terminals spring-loaded terminals Top and bottom	
contact rating of auxiliary contacts according to UL Protective and monitoring functions trip class design of the overload release UL/CSA ratings full-load current (FLA) for 3-phase AC motor • at 480 V rated value • at 600 V rated value Short-circuit protection design of the fuse link • for short-circuit protection of the auxiliary switch required Installation/ mounting/ dimensions mounting position fastening method height width depth Connections/ Terminals product component removable terminal for auxiliary and control circuit type of electrical connection • for main current circuit • for auxiliary and control circuit arrangement of electrical connectors for main current circuit type of connectable conductor cross-sections • for main contacts — solid or stranded	CLASS 10 thermal 32 A 32 A fuse gG: 6 A, quick: 10 A any Contactor mounting 90 mm 55 mm 105 mm No Screw-type terminals spring-loaded terminals Top and bottom 2x (1 35 mm²), 1x (1 50 mm²)	

type of connectable conductor cross-sections			
 for auxiliary contacts 			
— solid or stranded	2x (0.5 2.5 mm²)		
 finely stranded with core end processing 	2x (0.5 1.5 mm²)		
 finely stranded without core end processing 	2x (0.5 2.5 mm²)		
 for AWG cables for auxiliary contacts 	2x (20 14)		
tightening torque			
 for main contacts with screw-type terminals 	3 4.5 N·m		
design of screwdriver shaft	Diameter 5 6 mm		
size of the screwdriver tip	Pozidriv PZ 2		
design of the thread of the connection screw			
• for main contacts	M6		
Safety related data			
T1 value for proof test interval or service life according to IEC 61508	20 a		
protection class IP on the front according to IEC 60529	IP20		
touch protection on the front according to IEC 60529	finger-safe, for vertical contact from the front		
Display			
display version for switching status	Slide switch		
Certificates/ approvals			
General Product Approval		For use in hazardous locations	

(1)

Confirmation









Declaration of Conformity

Test Certificates

Marine / Shipping





Special Test Certificate

Type Test Certificates/Test Report





Marine / Shipping

Llo Reg







Confirmation

other

Railway

Special Test Certificate

Further information

Siemens has decided to exit the Russian market (see here).

https://press.siemens.com/global/en/pressrelease/siemens-wind-down-russian-business

Siemens is working on the renewal of the current EAC certificates.

Please contact your local Siemens office on the status of validity of the EAC certification if you intend to import or offer to supply these products to an EAC relevant market (other than the sanctioned EAEU member states Russia or Belarus).

Information on the packaging

https://support.industry.siemens.com/cs/ww/en/view/109813875

Information- and Downloadcenter (Catalogs, Brochures,...)

https://www.siemens.com/ic10

Industry Mall (Online ordering system)

https://mall.industry.siemens.com/mall/en/en/Catalog/product?mlfb=3RU2136-4ED0

Cax online generator

http://support.automation.siemens.com/WW/CAXorder/default.aspx?lang=en&mlfb=3RU2136-4ED0

Service&Support (Manuals, Certificates, Characteristics, FAQs,...)

https://support.industry.siemens.com/cs/ww/en/ps/3RU2136-4ED0

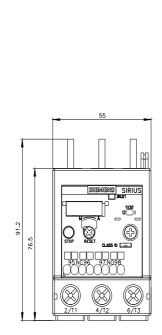
Image database (product images, 2D dimension drawings, 3D models, device circuit diagrams, EPLAN macros, ...) http://www.automation.siemens.com/bilddb/cax de.aspx?mlfb=3RU2136-4ED0&lang=en

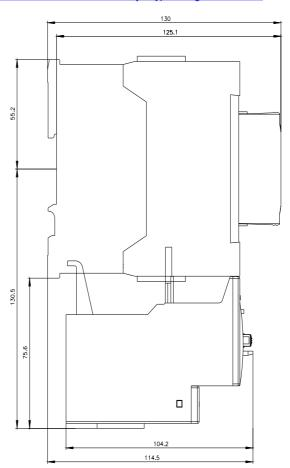
Characteristic: Tripping characteristics, I2t, Let-through current

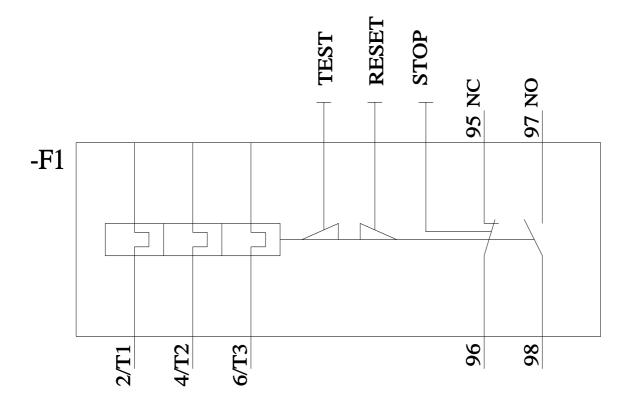
https://support.industry.siemens.com/cs/ww/en/ps/3RU2136-4ED0/char

Further characteristics (e.g. electrical endurance, switching frequency)

http://www.automation.siemens.com/bilddb/index.aspx?view=Search&mlfb=3RU2136-4ED0&objecttype=14&gridview=view1







last modified: 3/8/2022 🖸