

2.75W Wall Mount Adapter - US





Energy Verified Rendement Énergétique Vérifié

- Fixed Blade AC Input
- Level VI Efficiency
- Limited Power Source
- Class B EMI
- 3,048M Operating Altitude
- AA03A-050A(M)-R charging scheme: Data Lines (Pins 2 and 3) Shorted

Applications

- MPEG Players
- Personal Electronics
- PDAs
- Digital Cameras



AA03A Specifications¹

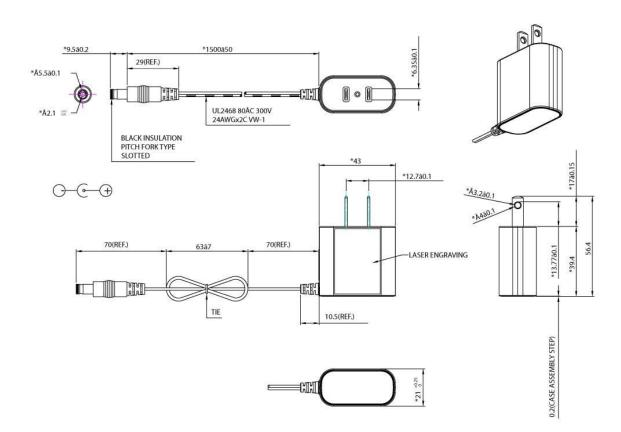
Model		AA03A-050A-R	AA03A-050A(M)-R ^{2.1, 2.2}
Output	DC Output Voltage	5.0V	5.0V
	Max Current	0.55A	0.55A
	Output Power	2.75W	2.75W
	Regulation	± 5%	± 5%
	Ripple & Noise P-P(max) ³	150mV	150mV
Input	AC Input Voltage Range	90 to 264VAC	
	AC Input Frequency	47 to 63Hz	
	Input Current	100mA RMS max	
	No Load Power Consumption at 115VAC Input	≤0.1W	≤0.1W
	No Load Power Consumption at 230VAC Input	≤0.075W	≤0.075W
	115VAC Average Efficiency ⁴	≥69%	≥69%
	230VAC Average Efficiency ⁴	≥69%	≥69%
	Leakage Current	<0.25mA max	
Protection	Over-Voltage	7.5V max	7.5V max
	Short Circuit	The output can be shorted without damage	
Environmental	Operating Temperature	0°C to +40°C	
	Non-Operating Temperature	-25° to +75°C	
	Operating Humidity	10 to +90%	
Safety Approvals and EMC	Dielectric Withstand (HI-POT)	Primary to Secondary: 3000VAC for 1min, 10mA	
	Insulation Resistance	Primary to Secondary: >7M ohm for 500VDC	
	Standards	cULus 62368-1	
	EMI Emissions	FCC Part 15 Class B, CAN ICES-003(B)/NMB-003(B) Conducted and Radiated	
Mechanical	Dimensions (L x W x H)	56.4mm (2.22in) x 43mm (1.69in) x 21mm (0.83in)	
	Weight	48g	
	Cable Length	1500mm	
	DC Cable Type	24 AWG	
	DC Output Connector	2.1mm x 5.5mm x 9.5mm	USB Micro B

Model		AA03A-075A-R	AA03A-090A-R
Output	DC Output Voltage	7.5V	9.0V
	Max Current	0.366A	0.306A
	Output Power	2.75W	2.75W
	Regulation	± 5%	± 5%
	Ripple & Noise P-P(max) ³	150mV	150mV
	AC Input Voltage Range	90 to 264VAC	
Input	AC Input Frequency	47 to 63Hz	
	Input Current	100mA max	
	No Load Power Consumption at 115VAC Input	≤0.1W	≤0.1W
	No Load Power Consumption at 230VAC Input	≤0.075W	≤0.075W
	115VAC Average Efficiency ⁴	≥73.8%	≥73.8%
	230VAC Average Efficiency ⁴	≥73.9%	≥73.9%
	Leakage Current	<0.25mA max	
Drotostion	Over-Voltage	10V max	12.0V max
Protection	Short Circuit	The output can be shorted without damage	
Environmental	Operating Temperature	0°C to +40°C	
	Non-Operating Temperature	-25° to +75°C	
	Operating Humidity	10 to +90%	
Safety Approvals and EMC	Dielectric Withstand (HI-POT)	Primary to Secondary: 3000VAC for 1min, 10mA	
	Insulation Resistance	Primary to Secondary: >7M ohm for 500VDC	
	Standards	cULus 62368-1	
	EMI Emissions	FCC Class B Conducted and Radiated	
Mechanical	Dimensions (L x W x H)	56.4mm (2.22in) x 43mm (1.69in) x 21mm (0.83in)	
	Weight	48g	
	Cable Length	1500mm	
	DC Cable Type	24 AWG	
	DC Output Connector	2.1mm x 5.5mm x 9.5mm	

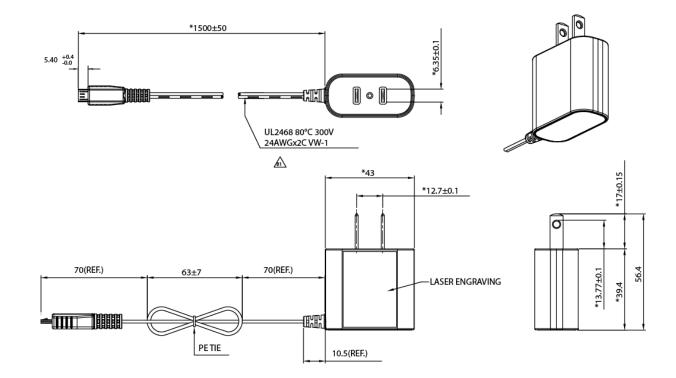
Model		AA03A-120A-R	
Output	DC Output Voltage	12.0V	
	Max Current	0.229A	
	Output Power	2.75W	
	Regulation	± 5%	
	Ripple & Noise P-P(max) ³	200mV	
Input	AC Input Voltage Range	90 to 264VAC	
	AC Input Frequency	47 to 63Hz	
	Input Current	100mA max	
	No Load Power Consumption at 115VAC Input	≤0.1W	
	No Load Power Consumption at 230VAC Input	≤0.075W	
	115VAC Average Efficiency ^₄	≥73.8%	
	230VAC Average Efficiency ⁴	≥73.9%	
	Leakage Current	<0.25mA max	
Protection	Over-Voltage	18.0V max	
	Short Circuit	The output can be shorted without damage	
Environmental	Operating Temperature	0°C to +40°C	
	Non-Operating Temperature	-25º to +75ºC	
	Operating Humidity	10 to +90%	
	Dielectric Withstand (HI-POT)	Primary to Secondary: 3000VAC for 1min, 10mA	
Safety Approvals and	Insulation Resistance	Primary to Secondary: >7M ohm for 500VDC	
Approvals and EMC	Standards	cULus 62368-1	
	EMI Emissions	FCC Class B Conducted and Radiated	
Mechanical	Dimensions (L x W x H)	56.4mm (2.22in) x 43mm (1.69in) x 21mm (0.83in)	
	Weight	48g	
	Cable Length	1500mm	
	DC Cable Type	24 AWG	
	DC Output Connector	2.1mm x 5.5mm x 9.5mm	
Notes	 The specifications defined are at ambient temperature of 25^oC, unless otherwise specified. 2.1 Special order item. Minimum quantity order applies. 2.2 The charging scheme: Data Lines (Pins 2 and 3) Shorted 3. 20MHz bandwidth frequency oscilloscope, add a 0.1µF multilayer Cap. and Low ESR Electrolytic Cap. (10µF) at output connector terminals (nominal line voltage, full load). 4. Efficiency is measured after 30 minutes burn-in. 		



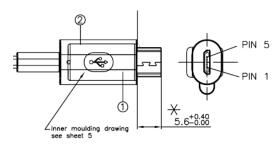
AA03A-xxxA Outline Drawing



AA03A-050A(M) Outline Drawing







Phihong is not responsible for any error and reserves the right to make changes without notice. Please visit our website at www.phihong.com for the most up-to-date specifications and contact information. Revised 8/14/2023



Supplier's Declaration of Conformity 47 CFR § 2.1077 Compliance Information

Phihong USA Corporation 47800 Fremont Boulevard Fremont, CA 94538 Telephone: (510) 445-0100 www.phihong.com

This device complies with/The devices in this product series comply with part 15 of the FCC Rules. Operation is subject to the following two conditions: (1) This device may not cause harmful interference, and (2) this device must accept any interference received, including interference that may cause undesired operation.